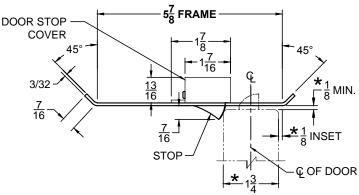
## **CUSTOM SCRM4590 DOUBLE-LIPPED STRIKE & RESCUE STOP COMBO**

- 1-3/4" THICK DOOR
- 1/8" INSET DOOR
- SCHLAGE MORTISE LOCK W / DEAD BOLT
- 5-7/8" FRAME

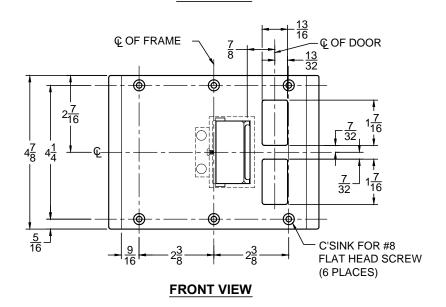


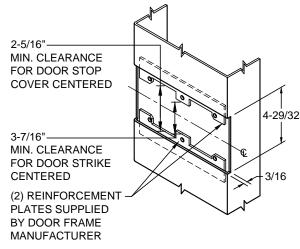
**TOP VIEW** 

STOP IS SPRING LOADED MAKING PART NON-HANDED BUT INSTALLATION IS STILL HANDED

**ABH DOOR STOP COVER DIMENSIONS** 

## 





CUT-OUT FOR METAL JAMB

## NOTE:

- 1. HORIZONTAL CENTERLINE OF PLATE TO MATCH HORIZONTAL CENTERLINE OF CUTOUT.
- 2. SCREWS- 8-32 X 3/8" UNDERCUT F.H.M.S.
- 3. R.H. DOOR SHOWN, L.H. OPPOSITE (RESCUE STOP IS NON HANDED)
- 4. DO NOT SCALE DRAWING.
- 5. FOR CUSTOM RESCUE DOOR STOP CONSULT FACTORY.

## REINFORCEMENT:

WHEN INSTALLING IN METAL FRAME, REINFORCEMENT IS **NEEDED** WITH THIS PRODUCT, CUSTOMER OR MANUFACTURER TO SUPPLY FRAME REINFORCEMENT WITH LATCH BOLT CLEARANCE.

★ = CRITICAL DIMENSION MUST BE FOLLOWED

SP-CR4577 5.875 x 4.875 SCHLAGE .DWG

SP-CR4577



www.abhmfg.com
E-mail: abhinfo@abhmfg.com
Architectural Builders Hardware Mfg., Inc.
1222 Ardmore Ave., Itasca, IL 60143
630.875.9900; FAX 800.9FAXABH (932.9224)

© 2016 ABH Mfg., Inc. printed in USA

**ISSUED 12-20-16**