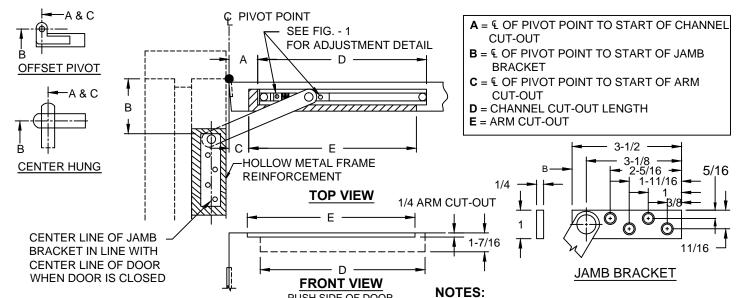
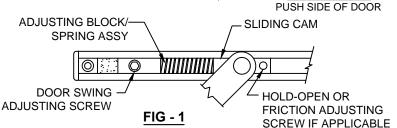
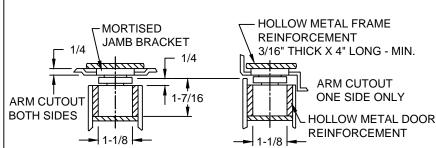
## 1000RA SERIES HOLD OPEN, STOPS AND FRICTION HOLDERS

## CONCEALED MOUNT, ADJUSTABLE







DOUBLE ACTING DOOR SINGLE ACTING DOOR

- 1. REVERSIBLE/ NON HANDED
- 2. ALWAYS REQUEST LATEST TEMPLATE/ DRAWING FOR NEW INSTALLATIONS.
- 3. ALL DIMENSIONS ARE IN INCHES.
- 4. DRAWING IS NOT TO SCALE

## TO CHANGE MAX. DEGREE OF DOOR SWING

- LOOSEN THE ADJUSTING SCREW.
  SEE FIG.-1.
- OPEN OR CLOSE DOOR TO THE REQUIRED DEGREE.
- MOVE THE ADJUSTING BLOCK/SPRING ASSEMBLY UNTIL THE SPRING HITS THE SLIDING CAM.
- TIGHTEN THE ADJUSTING SCREW.

SCREW DETAIL								
	QTY	WOOD	METAL					
JAMB	4	#14 x 1-1/2" FLAT HEAD WOOD SCREW	1/4-20 x 3/4" FLAT HEAD MACHINE SCREW					
DOOR	2	#18 x 2-1/2" FLAT HEAD WOOD SCREW	5/16-18 x 1-1/2" FLAT HEAD MACHINE SCREW					

	MODEL NUMBER			DOOR FRAME	^	D	С		
DOOR THICKNESS	HOLD OPEN	STOP	FRICTION	OPENING	Α	В		ן ט	E
1-3/4" THRU 2-1/4"	• 1012RA	• 1022RA	• 1032RA	24" to 32"	<b>2-</b> 3/8"	5-7/8"	<b>*</b> 1-1/2"	<b>1</b> 8-5/8"	16" <b>*</b>
BUTT HINGE &	• 1013RA	• 1023RA	• 1033RA	32-1/16" to 40"	5-5/16"	7-3/4"	4-3/4"	21-1/2"	19-5/8"
3/4" OFFSET PIVOT	• 1014RA	• 1024RA	● 1034RA	40-1/16" to 48"	7-1/8"	10"	5-1/2"	25-7/16"	23-1/2"
DOOR THICKNESS	• 1012RA	• 1022RA	• 1032RA	24" to 32"		-		-	_
1-3/4" THRU 2-1/4"	• 1013RA	• 1023RA	• 1033RA	32-1/16" to 40"	6"	7-1/4"	6"	21-1/2"	17"
CENTER HUNG	• 1014RA	• 1024RA	• 1034RA	40-1/16" to 48"	8-3/4"	8-1/2"	8"	25-7/16"	20"

\* BUTT HINGE HUNG ONLY. FOR OFFSET PIVOTS CONTACT ABH.

1000RA-04.DWG



® www.abhmfg.com

E-mail: abhinfo@abhmfg.com

Architectural Builders Hardware Mfg., Inc. 1222 Ardmore Ave., Itasca, IL 60143

630.875.9900; FAX 800.9FAXABH (932.9224)

© 2019 ABH Mfg., Inc. printed in USA

PAGE 1 OF 1 REVISED 05-13-19