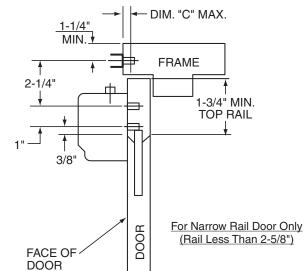
| MAX DOOR OPENING | DIM. A | DIM. B |
|---------------------|--------|---------|
| 120° | 6-3/4" | 12-1/8" |
| 160°** | 4-3/4" | 10-1/8" |

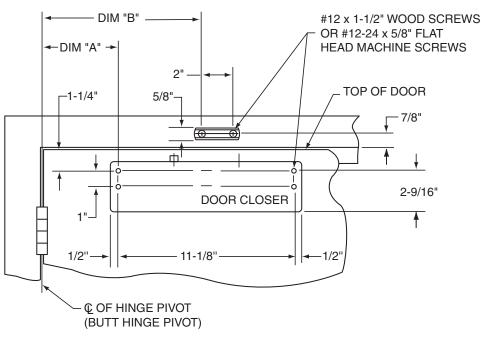
**IF BUTT, FRAME AND WALL CONDITIONS PERMIT, DOOR WILL OPEN 180°

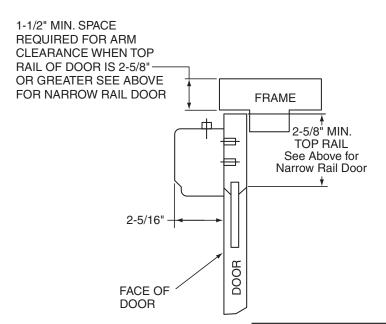
Notes:

- 1. 12 Guage Min. Reinforcement Req'd for Metal Doors & Frames.
- 2. Right Hand Door Shown. Left Hand Opposite.
- 3. 1430 Cover Plate may be used when closer is viewed thru glass panel.



| Frame Projection Permitted | | |
|----------------------------|----------|--|
| From Face of Door | | |
| Top Door Rail Min. | Dim. "C" | |
| 2-5/8" | 7/16" | |
| 2-1/8" - 2-9/16" | 1/8" | |
| 1-3/4" - 2-1/16" | 0 | |





SARGENT

ASSA ABLOY

x Standard Arm
Hold Open
Fusible Link Application - "F"

ABLOY Group company. All rights reserved. Reproduction in whole or in part without the express written permission of Sargent Manufacturing Company is prohibited.

1430 Series Closer

DATE

Copyright © 2014, Sargent Manufacturing Company, an ASSA

03-14
TEMP NO.

A7129D

ASSA ABLOY, the global leader in door opening solutions