**UniFLEX™ 45 Universal** Electric Strike/Door Release

The SDC UniFLEX Electric Strike is Centerline Latch Entry\* strike designed for use with Cylindrical and Mortise locksets with up to 34" (19mm) throw latchbolts.. The quality construction makes the 45 series ideal for high traffic applications. The compact low profile design enables quick and easy installation where jamb space is limited.

\*Centerline Latch Entry: The latch must enter at the strike "Centerline" located exactly between the top and bottom of the strike faceplate. Refer to strike installation instructions and template to determine strike location prior to frame preparation for New and Retrofit installations. See SDC strike template and installation instructions for both retrofit and new installation details.









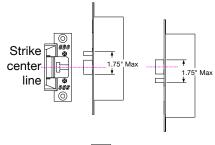
## **FEATURES**

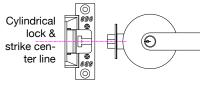
- · Centerline Electric Strike
- · 4 Interchangeable Application **Faceplates**
- · Full Monitoring is Standard, Including: Latched and Unlatched Status, Keeper Closed and Deadlocked, or Unlocked
- · Keeper Open Status Optional
- · Reversible Failsafe/Failsecure, no disassembly
- 1/4" Horizontal Alignment Adjustment
- · Plated Architectural Finishes Available
- For 5/8" latch or 3/4" latch with 1/8" door gap
- · Latch position status standard
- Keeper closed & deadlocked/ unlocked status standard

- · Field selectable failsecure failsafe
- · Field selectable voltage
- · 1/4" Horizontal alignment adjustment
- · Low profile, 1-3/16" deep
- · Plug-in wire connectors
- · Mounting tabs
- · Non-handed
- · All stainless steel parts with durable die cast body for corrosion resistance
- · Fewer moving parts for maximum life
- · Stainless steel standard with square corner faceplate
- · Aluminum standard with radius corner faceplate
- · ANSI/ BHMA A156.31, Grade 2

1











45-4S 4-7/8" x 1-1/4" square corner faceplate

45-4R 4-7/8" x 1-1/4" radius corner faceplate 45-6R 6-7/8" x 1-1/4" radius corner faceplate

45-7R 7-15/16" x 1-7/16" radius corner faceplate

45-A

Included: One 4-7/8" square corner faceplate One 4-7/8" radius corner faceplate One 7-15/16" radius corner faceplate

Identical design to the 45 Strike, but made 45F-4S completely out of Stainless Steel so that it can withstand fire. Has been tested and rated to be considered a Grade 1 strike.



Call factory for faceplate avalability with this strike or check our website SDCsecurity.com











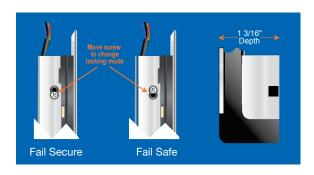


# **SPECIFICATIONS**

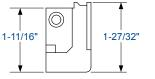
#### Electrical

| Dual Voltage Coil                       | 200/100mA @ 12/24V DC<br>140/70mA @ 12/24V AC |
|---|---|
| Latch Position Status (std)             | SPDT, Dry 3Amp @ 30V                          |
| Keeper Closed & Locked<br>Status (std)  | SPDT, Dry 3Amp @ 30V                          |
| Keeper Open/Closed<br>Status (optional) | SPDT, Dry 3Amp @ 30V                          |
| Dimensions                              |   |
| 45-4S / 45-4R                           | 1-1/4" W x 4-7/8" H x 1-3/16" D               |
| 45-6R                                   | 1-1/4" W x 6-7/8" H x 1-3/16" D               |
| 45-7R                                   | 1-7/16" W x 7-15/16" H x 1-3/16" D            |

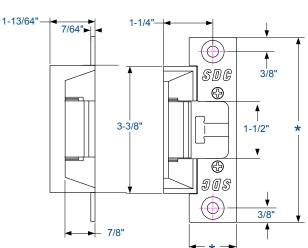
# INSTRUCTIONS



#### 45 SERIES DIMENSIONS



\* Dimension dependent on model ordered



### PRODUCT SKU SAMPLE: 45-45 U



### 1 | SPECIFY MODDEL

45-4S 4-7/8" x 1-1/4" square corner faceplate

**45-4R** 4-7/8" x 1-1/4" radius corner faceplate

**45-6R** 6-7/8" x 1-1/4" radius corner faceplate

45-7R 7-15/16" x 1-7/16" radius corner faceplate

45-A Included: One 4-7/8" square corner faceplate One 4-7/8" radius corner faceplate

One 7-15/16" radius corner faceplate

45F-4S Stainless Steel strike (fire rated)

with 4-7/8" x 1-1/4" square corner faceplate

Latch Position Status Standard

Keeper Closed and Deadlocked/Unlocked Status Standard

2 | SPECIFY FINISH

630 Dull Stainless Steel (standard with 45-4S)

628 Dull Aluminum (standard with 45-4R, 45-6R and 45-7R)

335 Black Anodized

606 Dull Brass

613 Oil Rubbed Bronze

### 3 | SPECIFY OPTIONS

Keeper open/closed status

RMB Buzzer 12/24V AC/DC operation