Hospital Push/Pull Latches

6400 & 6500 - Privacy Cylindrical Latches



Standard Features

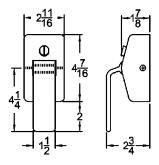
- Designed for patient bathroom applications with the privacy-actuated thumb turn on one side and the override knob on the opposite side in case of emergency
 - 6400 Series
 Locking thumb turn on pull side
 Override knob on push side
 - 6500 Series
 Locking thumb turn on push side
 Override knob on pull side
- Cylindrical latch application privacy function
- Door is locked by moving the thumb turn into the locked position
- Door is unlocked by operating handle on thumb turn side, moving thumb turn into the unlocked position or rotating the override knob in case of emergency
- 1-3/4" standard door thickness
- Meets ADA requirements
- Trim is mounted using four thru-bolts for maximum stability
- One continuous spring provides a smoother operation and extended life for the unit
- Non-handed for installation and stocking ease
- UL Listed in U.S.A and Canada for use on door fire rated 90 minutes or less, up to 4'0" x 8'0"
- 1/2" Latch Bolt Throw
- Patent# 6,293,598 & #6,196,599

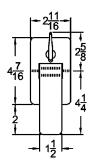


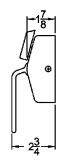


Override Knob

Locking Thumb Turn







How to Order:

Example: 64 2 A - US32D - AM Model: • 64 = 6400 Series • 65 = 6500 Series Latch Backset: -2 = 2-3/4"
5 = 5"
3 = 3-3/4"
7 = 7" Strike: -• T = 2-3/4" T-Strike • A = 4-7/8" ASA Strike Finish: • US32 •US32D • US10B • US3 • US26D • US26 • US10 Options, if Needed: -• H • AM • L • EX • X • SEC • THICK • P (See pages C-3 to C-5 for details)

