

INSTALLATION INSTRUCTIONS:

- Prep for lock body according to mortise lock manufacturer installation. Install mortise lock (item 10) using (2) 12-24 combination screws (item 12). Then mount the face plate (item 11) using (2) 8-32 screws (item 13).
- 2. A) Place the pre-assembled asylum trim assembly 14A & 14B on appropriate side of door.
- B) Then place adapter plate (item 6) on outside of door and attach with (2) 12-24 screws (item 5). Do not over tighten. 3. Assemble trim:
- A) With trim in hand. Rotate the cam assembly until the cam pin stops on the appropriate side (see Detail "A").
- B) Place handle on the door so that spindle engages with the mortise lock and fasten with (4) 10-32 screws (item 3) with (4) star washer (item 9). Test handle ass'y (item 4) for latch retraction. If latch does not extend. Loosen both 12-24 screws (item 5) to adjust alignment.
- C) Test lock for proper operation.
- F) Place cover (item 1) over the trim and secure with (2) 8-32 screws (item 2) on each side.

PATENT No. 6,196,599 & 5,730,478

R www.abhmfg.com

E-mail: abhinfo@abhmfg.com Architectural Builders Hardware Mfg., Inc. 1222 Ardmore Ave., Itasca, IL 60143 630.875.9900; FAX 800.9FAXABH (932.9224)

© 2017 ABH Mfg., Inc. printed in USA 6600-B-1-00.DWG

6600-B

PAGE 1 OF 3

ISSUED 02-03-17

0 ®L

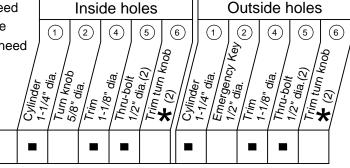
US

6600-B SERIES, HOLE PATTERN CHART

Caution: Not all holes shown below need to be drilled. Use the diagram AND the chart to determine the holes that you need to drill for your trim and function combination.

Lockset function

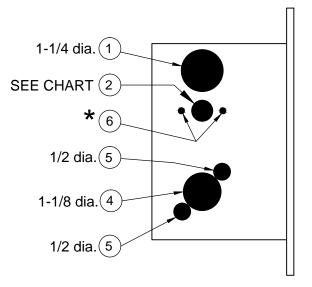
6641 (Asylum Lock)



 \star Determine trim holes based on trim type.

ADA recommends mounting centerline of lock 44" from top of finished floor.

-OR- Check local ordinance for proper height.



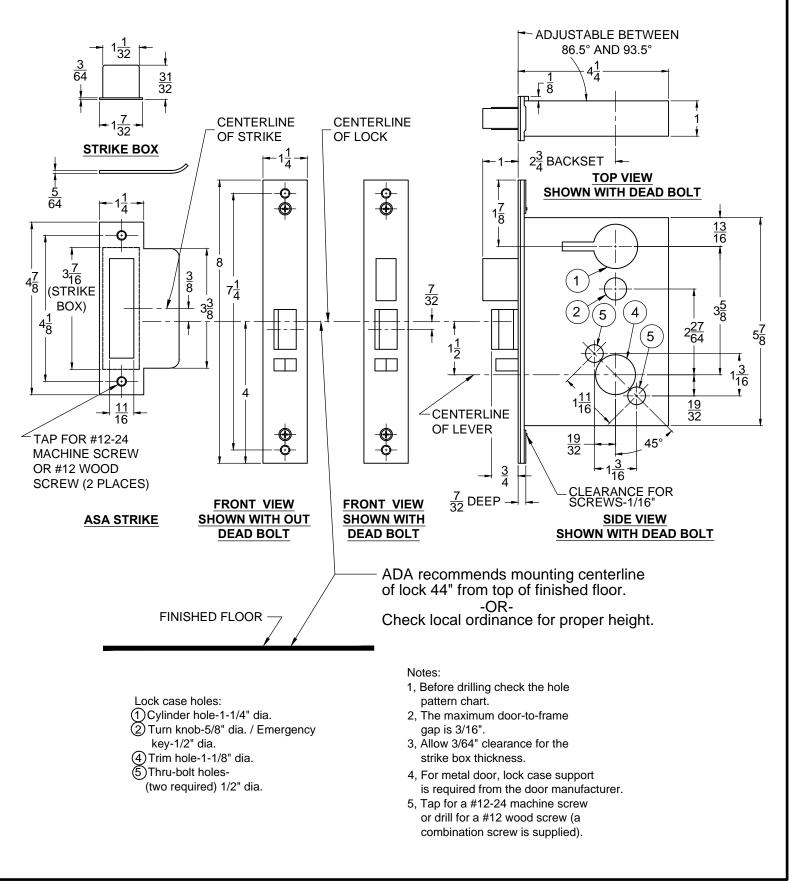
A:H

www.abhmfg.com
E-mail: abhinfo@abhmfg.com
Architectural Builders Hardware Mfg., Inc.
1222 Ardmore Ave., Itasca, IL 60143
630.875.9900; FAX 800.9FAXABH (932.9224)

© 2017 ABH Mfg., Inc. printed in USA 6600-B-2-00.DWG

6600-B PAGE 2 OF 3 ISSUED 02-03-17

6600-B SERIES, DOOR & FRAME PREP



www.abhmfg.com E-mail: abhinfo@abhmfg.com Architectural Builders Hardware Mfg., Inc. 1222 Ardmore Ave., Itasca, IL 60143 630.875.9900; FAX 800.9FAXABH (932.9224)

© 2017 ABH Mfg., Inc. printed in USA

6600-B-3-00.DWG

6600-B PAGE 3 OF 3 ISSUED 02-03-17