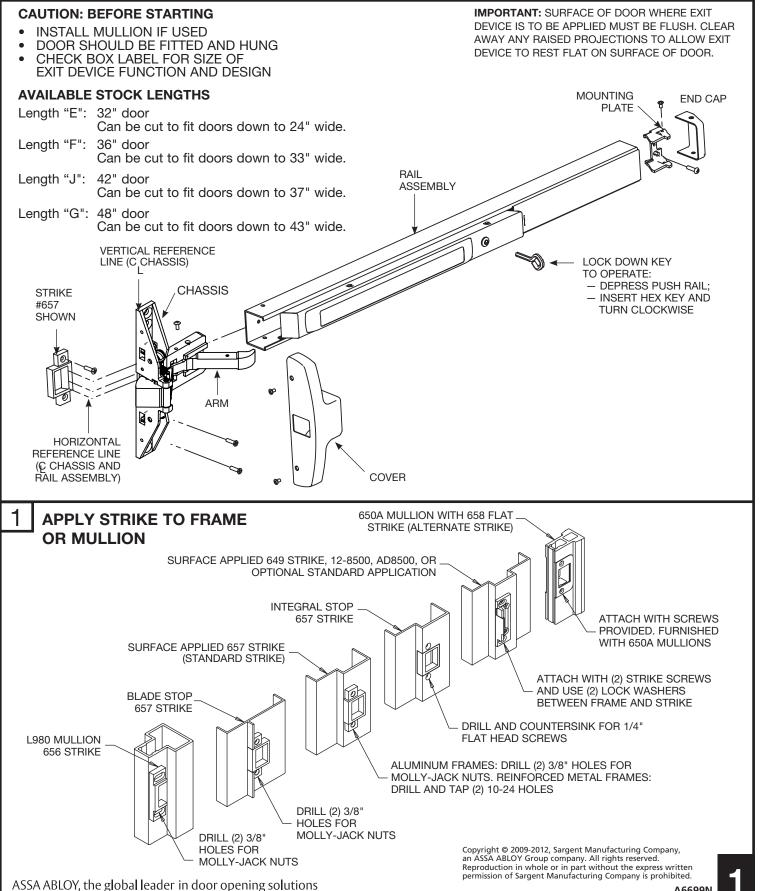
## INSTALLATION INSTRUCTIONS 8500 / 12-8500 / AD8500 Narrow Design Rim Exit Device

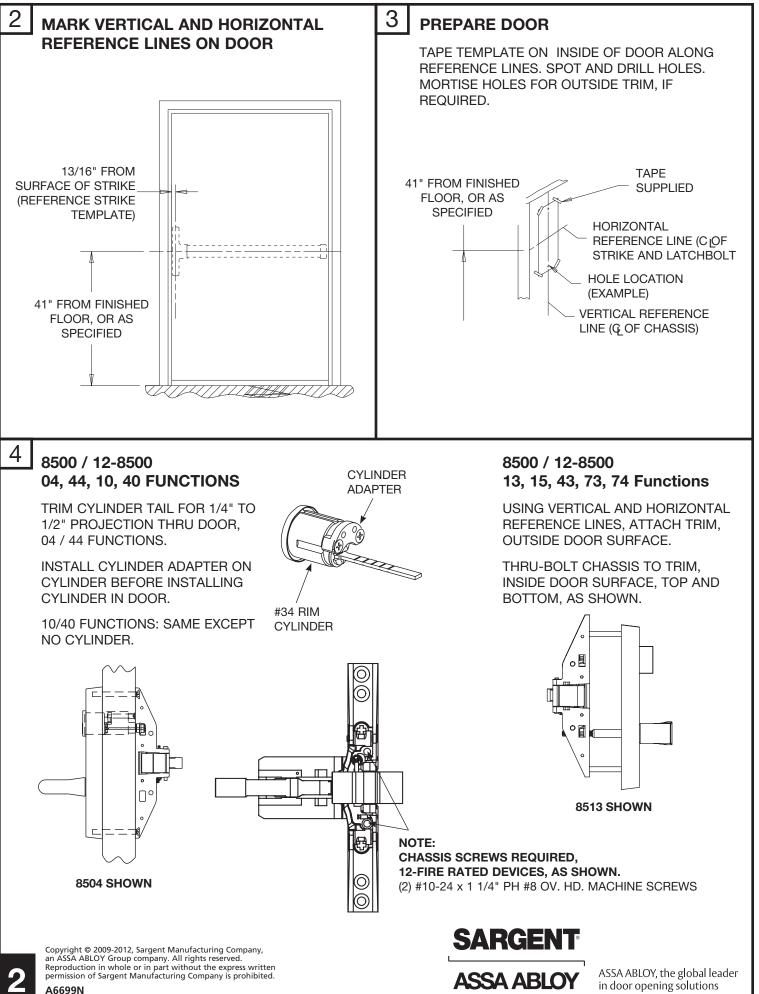
FOR INSTALLATION ASSISTANCE CALL SARGENT AT 1-800-727-5477 • www.sargentlock.com

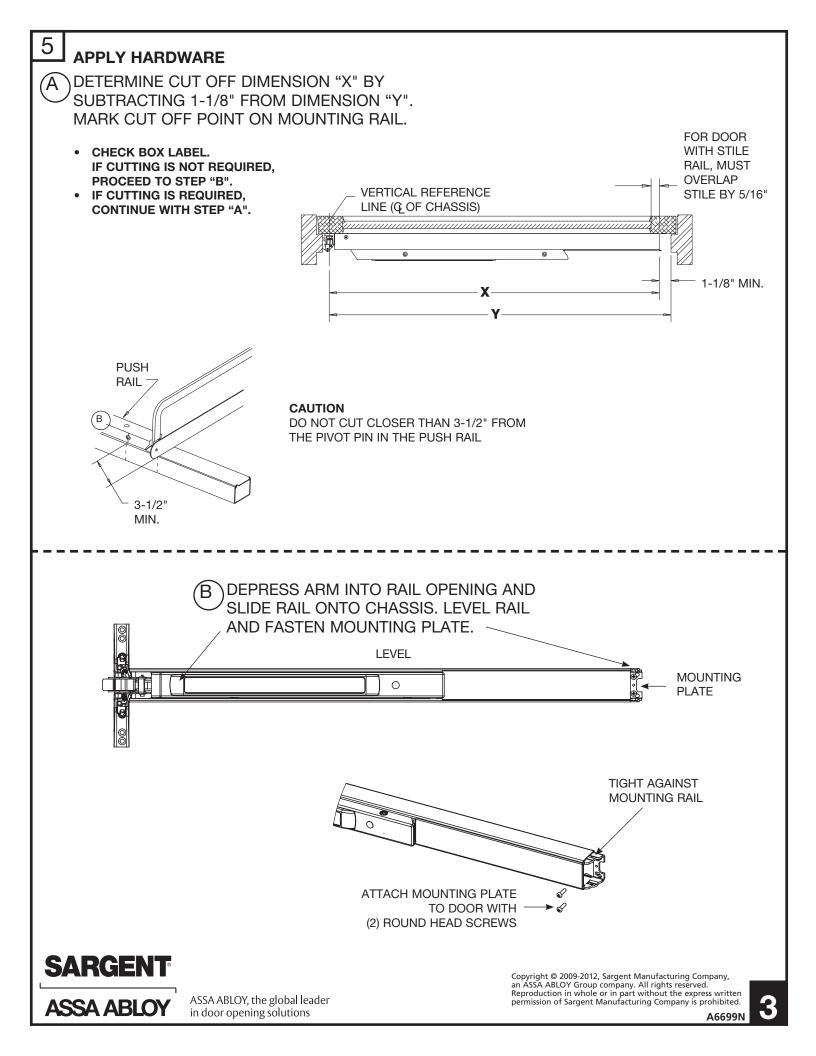


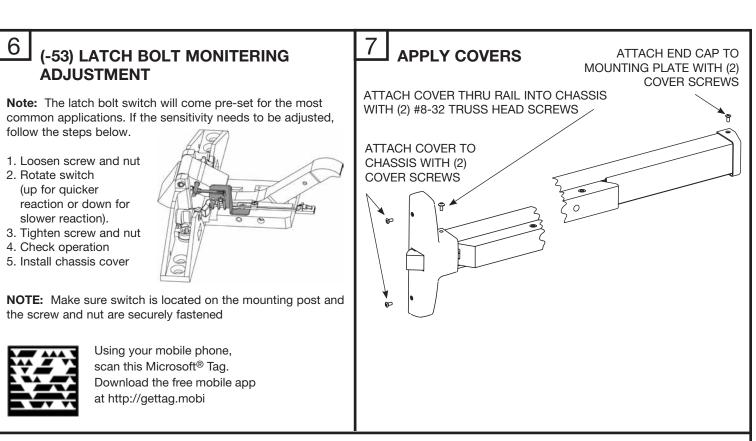
ASSA ABLOY



A6699N







## SCREW PACKS AND MISCELLANEOUS PARTS

ITEM	QTY.	PART No.	DESCRIPTION
1	1	565	MOUNTING PACK (END CAP)
2	1	68-2279	MOUNTING PACK (THRU BOLTING, 1-3/4" DOOR)
3	1	68-2280	MOUNTING PACK (THRU BOLTING, 2-1/4" DOOR)
4	2	01-1032	#10-24 x 1 1/4" PHILLIPS #8 OVAL HEAD MACHINE SCREWS
5	1	13-2099	CYLINDER RETAINER PACK
6	1	668 SHIM KIT	668 SHIM KIT, 1/4" THICK
7	1	68-2596	HEX KEY DOGGING KIT
8	1	816	CYLINDER DOGGING KIT
9	1	01-4451	THRU BOLT 1/4"-20 X 2-3/8"
10	1	01-4372	THRU BOLT 1/4"-20 X 2-5/8"
11	1	01-4373	THRU BOLT 1/4"-20 X 2-7/8"
12	1	68-0879	END CAP
13	1	68 <b>-</b> 0495	CHASSIS COVER
14	1	98-0028	LATCH BOLT SPRING
15	1	809	TOUCH BAR REPLACEMENT KIT

Copyright © 2009-2012, Sargent Manufacturing Company, an ASSA ABLOY Group company. All rights reserved. Reproduction in whole or in part without the express written permission of Sargent Manufacturing Company is prohibited.



ASSA ABLOY, the global leader in door opening solutions

A6699N