

AB5270

StraightCast Door Pull

Back-to-Back Pulls

ABH Solid Stainless Steel Pull Handles are designed for use on commercial, residential, and other common entry doors. These handles provide a sleeker and more stylish alternative to standard handles and with through-bolt mounting it also creates a cleaner look.

Our handles are made from high-quality stainless steel and can be finished to match any application.


Standard Features:

- For 1 3/4" thick doors
- Standard 12" CTC
- Up to 48" CTC Available
- * Custom Door Thickness Available

Finishes:

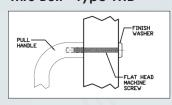
US3, US32, US32D, US4, US5, US9, US10, US10B

*Custom Finishes Available

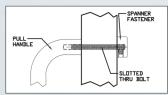


Mounting Options: Go to www.abhmfg.com for more mounting information.

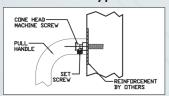
Thru Bolt - Type 1HD



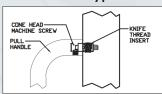
Thru Bolt - Type 12HD



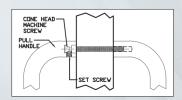
Concealed - Type 6HD



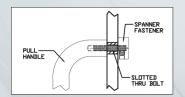
Concealed - Type 8HD



Back-to-Back - Type 5HD



Glass Door Thru Bolt Type 15HD



Glass Door Back-to-Back Type 13HD

