

5300LN Series

ANSI/BHMA Grade 2 Certified Cylindrical Lever Locks





Table of Contents



Contents

Benefits & Features	3
How to Order	∠
Finishes	
Lever Trim	
Functions	7-9
Electrified Options	10
Electrified Accessories	1
Cylinders	12-13
Latchbolts	14
Strikes	15
Sample Specification	16
Technical Specifications & Listings	

5300LN Series Cylindrical Lever Locks

The 5300LN Series Cylindrical Lever Lock is a reliable Grade 2 cylindrical lockset that boasts innovative design and construction features. The Free Wheeling lever mechanism helps to resist against vandalism, while the adjustable door thickness feature makes for easy installation. Protected by a five year warranty you can rely on the 5300LN to withstand the rigors of everyday use.

With innovative features in an affordable lock, Yale Works for You^{SM} .

Benefits & Features

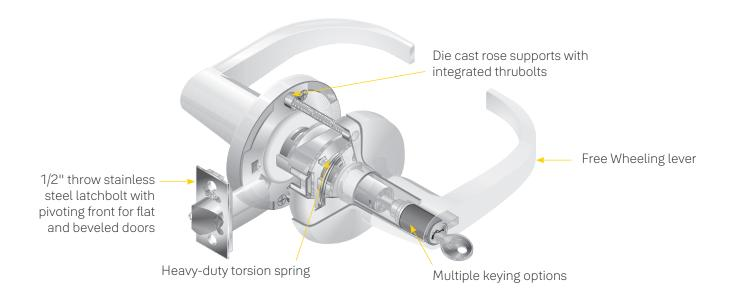


Benefits

- **Secure:** Designed to withstand everyday use and resist damage and vandalism
- **Versatile:** Variety of functions, trims, finishes and keying options for ultimate installation flexibility
- **Protected:** Five year mechanical warranty
- **Strong & Reliable:** ANSI/BHMA Grade 2 certified for long life and durability

Features

- Free Wheeling lever mechanism prevents vandalism and reduces lock maintenance
- Adjustable door thickness mechanism
- Heavy duty torsion spring prevents lever sag
- Thrubolts solidly through the door, providing greater strength and stability
- Available with a wide range of cylinder options
- Available in 23 functions (including electrified),
 10 standard finishes and 3 lever designs
- ADA compliant for ease of accessibility



Specifications

Backset	2-3/4" standard, 2-3/8" optional
Door Thickness	Adjustable for doors 1-3/4" to 2". Available for 1-3/8" and 2-1/4" doors to order.
Handing	Non-handed, field reversible
Latchbolt	2-3/4" backset, 1/2" throw. See page 14 for additional options.
Strike	ANSI strike $4-7/8$ " x $1-1/4$ " x $1-1/4$ " lip to center. See page 15 for additional options.
ANSI/BHMA	Certified Grade 2, ANSI/BHMA A156.2
UL/cUL	Listed for 3 hour fire doors
Windstorm	Certified, check local codes.
Warranty	5 years







How To Order



Trim Design	Function	Latch	Strike	Cylinder	Door Thickness	Finish
AU = Augusta MO = Monroe PB = Pacific Beach	5301LN 5302LN 5303LN 5304LN 5305LN 5306LN 5307LN 5308LN 5309LN 5318LN 5321LN 5322LN 5325LN 5329LN 5329LN 5339LN 5339LN 535LN 535LN 535LN	380BN supplied standard for plain latchbolt functions 380AN supplied standard for deadlocking latchbolt functions See page 14 for additional options.	Model No. 497 ANSI Strike (1-1/4") standard. See page 15 for additional options.	1803-47L standard See page 12-13 for additional options.	Adjustable for doors 1-3/4" to 2". For other door thicknesses, please specify.	605 606 612 613E 619 625 626 693 BSP WSP See page 5 for finish descriptions.

Ordering Example

Trim Design	Function	Latch	Strike	Cylinder	Door Thickness	Finish
AU	5307LN	380BN	371	1803-47L	1-3/4"	626

Packing

Each box has a strike, paper template, combination wood and machine screws and easy-to-follow instructions. Cylinder functions supplied with two keys and furnished right hand unless otherwise specified. Ten shelf boxes to a case.

Finishes



		ANSI/BHMA Code Finish Description		
605 Bright Brass, Clear Coated	606 Satin Brass, Clear Coated	612 Satin Bronze, Clear Coated	613E Dark Oxidized Satin Bronze - equivalent	619* Satin Nickel Plated, Clear Coated
625 Bright Chrome Plated	626* Satin Chrome Plated	693 Black Painted	BSP Black Suede Powder Coat	WSP White Suede Powder Coat

Note: Dark Oxidized Satin Bronze, Oil Rubbed (613) and Black Oxidized Bronze, Oil Rubbed (722) finishes are available by Special Product Application Request only. Contact customer service for more information.

MicroShield coating may vary finish color from architectural standards. MicroShield is not intended as a substitute for traditional infection control programs such as hand hygiene or use of disinfectants. Coated products must still be cleaned to ensure the surfaces will be free of destructive microbes. Yale makes no representations or warranties, express or implied, as to the efficacy of MicroShield.

^{*}Finish available with MicroShield" antimicrobial coating, additional finishes by special application. Consult factory for availability.

Lever Trim



Augusta AU

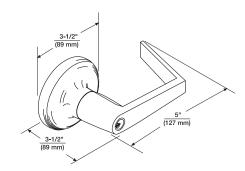
Lever: Cast Zinc **Rose:** Wrought Brass











Monroe MO

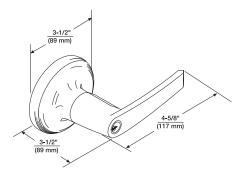
Lever: Cast Zinc **Rose:** Wrought Brass











Pacific Beach PB

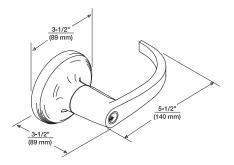
Lever: Cast Zinc **Rose:** Wrought Brass











Dimensions are in inches (millimeters).

Available with large and small format interchangeable core. See page 12-13 for details.

Functions



5301LN (F75) 5302LN (F76A) 5303LN (F77A) **Passage or Closet Latch** Privacy, Bedroom or Bath Lock Patio or Privacy Lock • For doors that do not require locking. • For lavatory or other privacy doors. • For exit doors with limited entry. • Either knob operates latchbolt at all times. • Either lever operates latchbolt unless outside Deadlocking latchbolt. lever is locked by pushbutton inside.* Either lever operates latchbolt unless outside • Button automatically releases when inside lever is locked by pushbutton inside.* lever is turned or door is closed. • Button automatically releases when inside • Emergency release in outside lever. lever is turned or door is closed. Emergency key supplied. Inside lever always active. (P/N 14-5302-1053-048) Inside lever always active. **Outside** Inside **Outside** Inside **Outside** Inside 5304LN (F82A) 5305LN (F86) 5306LN (F92) **Entry Lock** Storeroom or Closet Lock **Service Station Lock** • For entrance or office doors. • For use on storeroom, utility, exit doors. Deadlocking latchbolt. · Deadlocking latchbolt. • Deadlocking latchbolt. Either lever operates latchbolt. • Either lever operates latchbolt (except when • Latchbolt operated by lever inside, key in Pushbutton in inside lever locks outside outside lever is locked from inside).* outside lever. lever. (Automatically releases when inside • Pushing button in inside lever locks outside • Outside lever always locked.* lever is turned, door is closed or key is lever. (Automatically releases when inside rotated in outside lever, except when slotted pushbutton is rotated 90° clockwise lever is turned or key is rotated in locked to retain outside lever in locked position.)* outside lever.) · Latchbolt is operated by key in outside lever Latchbolt operated by key in outside lever, or by rotating inside lever. inside lever always active. • Inside lever always active.

Inside

Inside

Outside

Outside

Outside

Inside

^{*}Lever handles are Free Wheeling in locked position. Shaded area denotes Free Wheeling lever.

Functions

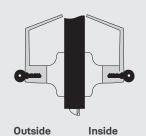


5307LN (F109) 5308LN (F84) 5309LN (F89) 5318LN (F110) **Entry Lock** Classroom Lock **Exit Latch Intruder Classroom Lock** • For exit doors with no-entry • For entrance, general home or • For classroom or utility room For classroom doors office doors. desired Deadlocking latchbolt. Deadlocking latchbolt. • Deadlocking latchbolt. • Deadlocking latchbolt. Either lever operates latchbolt • Outside lever always locked.* • Either lever operates latchbolt • Either lever operates latchbolt (except when outside lever is (except when outside lever is (except when outside lever is • Inside lever always active. locked by key from either side). locked from inside).* locked by key).* • Outside lever remains locked • Pushing turn button in inside • Inside lever always active. upon egress lever locks outside lever. • Key releases outside lever. Inside lever always active. (Automatically releases when (NOTE: Not available with I.C. inside lever is turned or key is core cylinders.) rotated in locked outside lever.) • Outside lever may be retained in locked position by pushing and rotating turn button 90° clockwise to a horizontal position; not released until turn button is manually returned to the vertical position. Latchbolt is operated by key in outside lever or by rotating inside • Inside lever always active **Outside** Inside Outside Inside Outside Inside **Outside** Inside 5321LN (F80) 5322LN (F90) 5325LN 5328LN (F111) **Communicating Passage Lock**

Communicating Lock

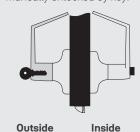
- For communicating or store entrance doors.
- Deadlocking latchbolt.
- Either lever operates latchbolt (except when key in either lever locks or unlocks the lever independently of the other).*
- Should be used only in offices or rooms with multiple entries.

(NOTE: Not available with I.C. core cylinders.)



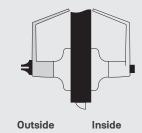
Corridor Lock

- · Deadlocking latchbolt.
- Either lever operates latchbolt (except when outside lever is locked by inside push-button or key in outside lever). Inside lever always active.
- When locked by button, the button automatically releases when inside lever is turned or door is closed.
- When locked by key, the automatic release is made inoperative and must be manually unlocked by key.



Privacy Lock

- · For lavatory or other privacy doors.
- Either lever operates latchbolt (except when outside lever is locked by inside pushbutton).*
- Button automatically releases by turning inside lever or closing door.
- Door can be unlocked, when necessary, by operating outside turnbutton.
- No emergency key required.
- Optional flush turnbutton available for outside. Specify option "FTB".



- For twin communicating or exit doors where one side operation is required.
- Also when space is limited between door and switch panel.
- Deadlocking latchbolt.
- One lever operation.
- Blank rose.
- Should be used only where rooms have more than one entrance.



^{*}Lever handles are Free Wheeling in locked position. Shaded area denotes Free Wheeling lever.

Functions



5329LN (F113) 5330LN (F87) 5339LN (F112) **Communicating Classroom Lock** Utility, Asylum or Institutional Lock **Communicating Storeroom Lock** • For twin communicating or closet doors • Deadlocking latchbolt. • For twin communicating or closet doors where one side operation is required or • Latchbolt operated by key in lever from where one side operation is required or space between doors is limited. either side. space between doors is limited. Deadlocking latchbolt. • Both levers always locked.* • Deadlocking latchbolt. • Inside lever operates latchbolt except (Note: Not available with IC core cylinders) • Latchbolt operated by key only in inside when lever is locked by key.* lever • Blank rose. • Inside lever always locked.* • Should be used only where rooms have • Blank rose. more than one entrance. • Should be used only where rooms have more than one entrance. (Note: Not available with I.C. core (Note: Not available with I.C. core cylinders) cylinders) Outside Inside Outside Inside Outside Inside 355LN 355LN-D **Double Dummy Trim Dummy Trim** • For non-operational levers use for For non-operational lever used for decorative trim. decorative trim. Through-bolted.

Outside

Inside

Inside

Outside

^{*}Lever handles are Free Wheeling in locked position. Shaded area denotes Free Wheeling lever.

Electrified Options



Operation

Electric locks provide the ability to electrically lock or unlock the outside trim from a remote location. Fail Safe locks are commonly used in stair towers to release upon fire alarm activation. Fail Secure locks are used on perimeter doors or security doors to allow ingress using access control technologies (proximity cards, keypads, etc.)



Features

- Free Wheeling lever mechanism.
- Self-contained, continuous-duty integral solenoid (allows installation in standard cylindrical prep).
- Available Fail Safe or Fail Secure.
- Available in 12 or 24 volts DC.
- 8 position ElectroLynx plug connector
- External rectifier available upon request for AC operation.
- Mechanical cylinder override.
- All 5300LN cylinder options.
- Certified ANSI/BHMA Grade 2.



- UL listed.
- 1-year limited warranty.

Electrical Specifications

Continuous duty solenoid
 150 mA @ 24VDC
 300 mA @ 12VDC

ElectroLynx®

Yale® electrified 5300LN locks are equipped with ElectroLynx connectors. As a standard feature, these connectors link power from the incoming source to electrified locking products, including hinges, locks, exit devices, magnetic holders and strikes.



Note: Electrified door hardware with ElectroLynx connectors requires a compatible number of lead wires attached to the door hinge.

Functions

Outside Inside	Function	Function Description
	5390LN	Pail Safe Deadlocking latchbolt by lever either side except when power on locks outside lever. Power off/unlocks outside lever. Inside lever always free. Latchbolt retracted by key when power is on.
	5391LN	Pail Secure Deadlocking latchbolt by lever either side except when power off locks outside lever. Power on/unlocks outside lever. Inside lever always free. Latchbolt retracted by key when power is off.

Outside Inside	Function	Function Description
	5380LN	Pail Safe Deadlocking latchbolt by lever either side except when power on locks outside lever. Power off/unlocks outside lever. Inside lever always free.
	5381LN	Pail Secure Deadlocking latchbolt by lever either side except when power off locks outside lever. Power on/unlocks outside lever. Inside lever always free.

Electrified Accessories



BPS Power Supplies By Securitron®

Operation

Power supplies are designed to provide reliable filtered and regulated power for long life to a variety of electrified hardware components.

Product Features

- Individual output circuit breakers
- Regulated and filtered fuse protected outputs
- LEDs monitor zone status (voltage or no voltage)
- Slide switches connect or disconnect load from power (Not available on 1 Amp supplies)
- Internal Back-Up battery charging circuit
- Rugged steel enclosure
- Fire alarm interface

Listings

• UL CLASS 2

Applications (use with):

- Fail Safe cylindrical locks
- Fail Secure cylindrical locks

Ordering

Ex: BPS-24-4, BPS-12-3

Model	Input	Output	Application*
BPS-24-1	120 VAC	1 Amp @ 24 VDC	2-5300LN
BPS-24-2	120 VAC	2 Amp @ 24 VDC	5-5300LN
BPS-24-4	120 VAC	4 Amp @ 24 VDC	11-5300LN
BPS-12-1	120 VAC	1 Amp @ 12 VDC	1-5300LN
BPS-12-3	120 VAC	2 Amp @ 12 VDC	3-5300LN

Consult factory for additional power supply applications.

Yale recommends McKinney*, Pemko and Securitron* for power transfer devices and other electronic accessories.

^{*}Numeric prefix denotes how many locks can be wired to each power supply.

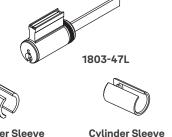
Cylinders



Cylinder Options

The Following Selection Guide Indicates The Correct Cylinder For Each Locking Segment.

Lockset Series:		Types of Cylinder Mechanisms						
	5300LN	OOLN Conventional Protected Keyway		Security				
	Fixed Core	6-pin	7-pin	6-pin	7-pin	6-pin	7-pin	
Types	Key-In-Lever	1803-47L ¹	N/A	K402 ²	N/A	5803-47L ¹	N/A	
der T	Interchangeable Core							
Cylinder	LFIC	1210	N/A	K800	N/A	5210	N/A	
	SFIC	A600	A600	K600	K600	N/A	N/A	



Cylinder Sleeve P/N 14-1803-9001-999

Cylinder Sleeve P/N 14-5305-9078-999

1210

Refer to Yale® KeyMark® and/or Cylinders and Keys Catalog sections for all details and how-to-order examples.

- 1. Cylinders require cylinder sleeve P/N 14-1803-9001-999
- 2. Cylinder requires cylinder sleeve P/N 14-5305-9078-999

Yale® KeyMark®

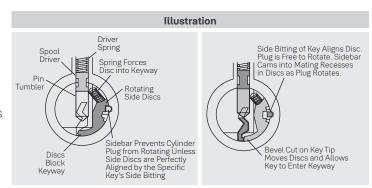
For those applications requiring protected key control, Yale® KeyMark® cylinders guard against unauthorized key duplication. The Yale KeyMark Security Leg® keyway feature increases resistance against picking and impressioning and can easily retrofit into existing systems. For further details and availability, refer to the separate Yale KeyMark catalog.



Security Cylinders

Security cylinders contain two independent locking mechanisms. The first is a traditional 6-pin tumbler mechanism with spool drivers for greatly increased picking resistance.

The second is an innovative 5-tumbler rotating disc mechanism with sidebar engagement. The rotating discs are spring loaded and block the bottom of the keyway.



Cylinders



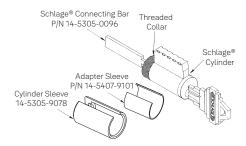
108S / 108L* Schlage® Cylinder Adapter Kit

Kit used to modify Schlage® cylinder for fit in the 5300LN.

P/N 14-5305-0090-048 - 108S

P/N 14-5305-9078-999 - 108L*

Kit includes tailpiece and sleeve. To order the 108S adapter kit, use an "S" prefix (i.e., S-AU5307LN).



* 2", 2-1/4" door.

Other Manufacturer Keyway Cylinders

Illustration	Description	Model Number	Number of Pins
Yelo	Best* Keyway Cylinder. Available keyed random, master keyed or uncombinated. Specify keyway A, B, C, D, E, F, G, H, J, K, L or M.	A600	6 or 7
	Schlage" "C" Keyway. Available 0-bitted or keyed random.	2803-47L	6
	Corbin Russwin "L4", Corbin "60", Russwin "D1", Sargent* "LA" or Schlage* "E" Keyway. Specify keyway. Available keyed random.	3803-47L	6

The 2803 and 3803 cylinders require a cylinder sleeve (P/N 14-1803-9001-999) to fit the 5300LN lockset.

Levers Accepting SFIC And Other Manufacturers' Large Format Interchangeable Cores

Illustration	Description	Prefix	Number of Pins
	SFIC (Accepts all Small Format Interchangeable Cores)	B (i.e. B-AU, B-MO, B-PB)	6 or 7
	Medeco°, ASSA° (LFIC)	M (i.e. M-AU)**	6
	Schlage® (LFIC)	SI (i.e. SI-AU, SI-PB)	6

**Medeco*, ASSA* option available only with AU lever. (Note: For Medeco 32 series cores.)

LFIC = Large Format Interchangeable Core

SFIC = Small Format Interchangeable Core

Levers Accepting Other Manufacturers' Fixed Core Cylinders

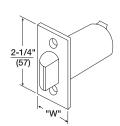
Illustration	Description	Prefix	Number of Pins
	Schlage®	S (i.e. S-AU, S-MO, S-PB)	6

Latchbolts



Plain Latchbolts

Model No. 380BN supplied standard with all 5300LN series locksets without locking function. Model No. 380BN latchbolt has a 2-1/4" x 1-1/8" front with a 2-3/4" backset and a 1/2" bolt throw. Optional latchbolts with greater backset available to special order.

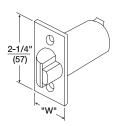


Model No.	Front	Backset	"W" Front Width	Throw	Latch Diameter*
378N	Universal	2-3/8" (60mm)	1" (25mm)	1/2" (13mm)	7/8" (22mm)
380DN	Universal	2-3/4" (70mm)	1" (25mm)	1/2" (13mm)	7/8" (22mm)
3380DN	Universal	3-3/4" (95mm)	1" (25mm)	1/2" (13mm)	7/8" (22mm)
380BN	Universal	2-3/4" (70mm)	1-1/8" (29mm)	1/2" (13mm)	7/8" (22mm)
3380BN	Universal	3-3/4" (95mm)	1-1/8" (29mm)	1/2" (13mm)	7/8" (22mm)

^{*1/8}" sleeve (P/N 14-0378-9001) supplied with all latchbolts to accommodate 1" preps.

Deadlocking Latchbolts

Model No. 380 AN supplied standard with all 5300 LN series locksets with locking function. Model No. 380 AN latchbolt has a $2\text{-}1/4\text{"} \times 1\text{-}1/8\text{"}$ front with a 2-3/4" backset and a 1/2" bolt throw. Optional latchbolts with greater backset available to special order.



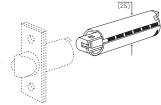
Model No.	Front	Backset	"W" Front Width	Throw	Latch Diameter*
380N	Universal	2-3/8" (60mm)	1" (25mm)	1/2" (13mm)	7/8" (22mm)
380CN	Universal	2-3/4" (70mm)	1" (25mm)	1/2" (13mm)	7/8" (22mm)
3380CN	Universal	3-3/4" (95mm)	1" (25mm)	1/2" (13mm)	7/8" (22mm)
380AN	Universal	2-3/4" (70mm)	1-1/8" (29mm)	1/2" (13mm)	7/8" (22mm)
3380AN	Universal	3-3/4" (95mm)	1-1/8" (29mm)	1/2" (13mm)	7/8" (22mm)

 $[\]pm 1/8"$ sleeve (P/N 14-0378-9001) supplied with all latchbolts to accommodate 1" preps.

Backset Extension Links

All 5300LN Series locksets are regularly supplied with latchbolts with a 2-3/4" backset. Latchbolts with 2-3/8" and 3-3/4"

backsets are available to special order. Backset extension links are also available for attachment to latchbolts with 2-3/8" backsets or to latchbolts with 2-3/4" and 3-3/4" backsets to obtain popular backset lengths.



Backset Desired	Latchbolt Backset	Order Extension Model Number	
5"	2-3/8"	381N	
5"	2-3/4"	381AN	
6"	3-3/4"	381AN	

Attaching Screws

(Not regularly supplied when latchbolts ordered separately).

For All Latchbolts

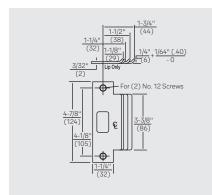
 $\#8-8-32 \times 3/4$ " Phillips flat head combination wood and machine screws. P/N 81-2012-0416

All latches have universal fronts, so they fit flat and beveled door fronts. When ordering latchbolts, specify Model No. x Finish (e.g., 380N x 626).

Strikes

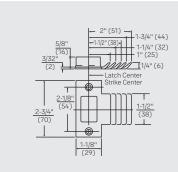


Yale* 5300LN locks are available with a variety of strike options. All strikes are located on the same vertical and horizontal center lines as the latchbolt. Some strikes are available in a variety of lip lengths to accommodate varying thickness of doors and frames. To determine the proper length of the lip, measure from the center line of the strike to the edge of the jamb, accounting for any interfering trim (i.e. wood molding) and then add 1/4" (6mm) for curved lip. All strikes are reversible. Strikes are fabricated of either brass, bronze or stainless steel, depending on the lockset trim finish. When ordering strikes separately, specify the finish required.



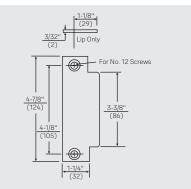
Model No. 497 ANSI Strike (Standard)

For door and frames with ANSI/BHMA A156.115 preparations. 1-1/4" supplied standard. 1-1/8", 1-1/2", and 1-3/4" lip lengths available by special order.



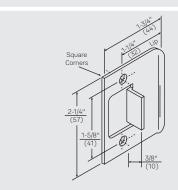
Model No. 371 T-Strike (Optional)

1-1/4" curved lip supplied standard. 1", 1-1/2", 1-3/4", and 2" curved lip lengths available by special order. Wrought strike box supplied.



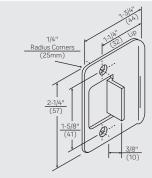
Model No. 497B Blank ANSI Strike (Optional)

Available to special order. Installed in frame with standard ANSI/BHMA A156.115 preparation to replace the strike when the lockset has been removed from the door.



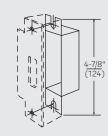
Model No. 70S Full Lip Strike (Optional)

With full lip anti-rattle tab.



Model No. 71S Full Lip Strike (Optional)

1/4" radius. Similar in dimensions and function to the 70S Strike but with radius corners for easy mortising by power tools. Anti-rattle tab.



Model No. 202 Strike Box for ANSI Strike (Optional)

Specify 497 x 202

Attaching Screws

(Not regularly supplied when strikes ordered separately).

For Model Nos. 371, 70S, and 71S

 $\#8-8-32 \times 3/4$ " (19mm) Phillips flat head combination wood and machine screws.

P/N 81-2012-0416

For Model Nos. 497 and 497B

 $\#12-12-24 \times 1$ " Phillips flat head combination wood and machine screws.

P/N 81-2012-0620

NOTE: When ordering strike or attaching screws individually, specify the finish required; i.e. 497 x 202 x 606; 81-2012-0620 x 606.

Sample Specification



All locksets shall be 5300LN Series Grade 2 Key-in-Lever Cylindrical Locksets as assembled by Yale Locks & Hardware.

Lockset chassis shall be constructed of heavy-gauge steel and cast components, plated to protect against rust and corrosion. Locksets shall be adjustable for 1-3/8" (35mm) and 1-3/4" (44mm) or 2" (51mm) and 2-1/4" (57mm) door thickness

Locksets shall be non-handed, and shall install easily without the need for specialized installation tools.

Locksets shall have separate anti-rotation through-bolts in the 6 o'clock and 12 o'clock position outside the 2-1/8" face bore, and shall have no exposed mounting screws.

Locksets shall have solid one-piece, cast levers without plastic inserts, and shall be a minimum of 4-5/8" (117mm) in length. Levers shall operate independently and shall have inside and outside lever return springs. Outside levers on the keyed locksets shall be removable only when the designated key is in the cylinder. Vandal-resistant levers shall be offered as a standard feature in all locking functions and shall be Free Wheeling in the locked condition. Locksets that are rigid in the locked condition, or which require resetting (breakaway) are not acceptable.

The latchbolt shall be made of stainless steel.

All locksets shall carry a five-year mechanical warranty.

All locksets shall comply with the following certifications:

- UL 3-Hour Fire Rating
- ANSI/BHMA A156.2 Series 4000, Grade 2
- ANSI A117.1 Accessibility Code
- ANSI/BHMA A156.115 or A156.115-W Preparation

Technical Specifications and Listings



ADA



ISO 9001

The 5300LN meets accessibility guidelines of the Americans with Disabilities Act and the requirements of the Uniform Federal Accessibility Standards and ANSI 117.1, all requiring ease of accessibility.

Designed and manufactured under a certified ISO 9001 quality system.

ANSI/BHMA

Door Thickness



Certified ANSI/BHMA A156.2, Series 4000 Grade 2.

Adjustable rose support plates allow the 5300LN to easily adjust to doors from 1-3/4" to 2" thick. For 1-3/8" or 2-1/4" thick doors, please specify door thickness on order.

Fire Listings

All functions are UL/cUL rated for use on fire doors having a rating up to and including 3 hours.

Note: Any retrofit or other field modification to a fire rated opening can potentially impact the fire rating of the opening, and Yale Locks & Hardware makes no representations or warranties concerning what such impact may be in any specific situation. When retrofitting any portion of an existing fire rated opening, or specifying and installing a new firerated opening, please consult with a code specialist or local code official (Authority Having Jurisdiction) to ensure compliance with all applicable codes and ratings.

Installation

5300LN Series cylindrical locks conform to ANSI/BHMA Specifications A156.115 which cover hardware preparations for steel doors and steel frames and A156.115-W which cover hardware preparations for wood doors with wood or steel frames.

Knurled Designs

Where required by the local authority, 5300LN trim can be knurled to be identifiable to the touch for blind persons. All lever designs in all finishes may be ordered knurled. Only the outside lever will be knurled unless specified otherwise.

Warranty

The 5300LN Series cylindrical lever lock carries a fiveyear warranty.

Windstorm

Certified (refer to local codes).



Trusted every day

Phone

1-855-557-5078

Customer Service Email

customerservice.yale@assaabloy.com

Technical Product Support Email

techsupport.yale@assaabloy.com

Order Entry Email

orders.yaleus@assaabloy.com

Fax

1-800-338-0965

Website

www.yalecommercial.com

Contact Us

U.S.A.

Yale Locks & Hardware

Address: 225 Episcopal Road Berlin, CT 06037-4004 Tel: 1-800-438-1951 Fax: 1-800-338-0965 yalecommercial.com

Canada:

ASSA ABLOY Door Security Solutions Canada

Address: 160 Four Valley Drive Vaughan, Ontario L4K 4T9 Tel: 1-800-461-3007 Fax: 1-800-461-8989 assaabloydss.ca

International:

ASSA ABLOY Americas International

Tel: 1-905-821-7775 Fax: 1-905-821-1429 assaabloyai.com

MicroShield®

ASSA ABLOY Group companies offer MicroShield®, an anti-microbial coating for door hardware. MicroShield uses proven silver ion-based technology from Agion®, a leading provider of antimicrobial solutions, to stem the spread of bacteria and other microbes.

MicroShield® is a registered trademark of ASSA ABLOY Access and Egress Hardware Group, Inc.



The Agion antimicrobial is not intended as a substitute for good hygiene. Coated products must still be cleaned to ensure the surfaces will be free of destructive microbes. ASSA ABLOY makes no representations or warranties, express or implied, as to the efficacy of the Agion antimicrobial. A copy of the Agion warranty is available upon request. Agion is a registered trademark of Agion Technologies, Inc., Wakefield, MA, USA.

THE YALE BRAND, with its unparalleled global reach and range of products, reassures more people in more countries than any other consumer locking solution.

THE ASSA ABLOY GROUP is the world 's leading manufacturer and supplier of locking solutions, dedicated to satisfying end-user needs for security, safety and convenience.

Yale Commercial is a business associated with ASSA ABLOY Access and Egress Hardware Group, Inc., an ASSA ABLOY Group company. Copyright © 1999-2023, ASSA ABLOY Access and Egress Hardware Group, Inc. All rights reserved. Reproduction in whole or in part without the express written permission of ASSA ABLOY Access and Egress Hardware Group, Inc. is prohibited. Patent pending and/or patent www.assaabloydss.com/patents.

Part of ASSA ABLOY 42123-12/23