


## Commercial Price List

ACCENTRA brand. Products shipping after May 20, 2024, will be branded ACCENTRA.

US and Canada Prices Effective March 1, 2024





## Table Of Contents



| TOOLS AND RULES  |              | 8800 Series Electrified Mortise Locks                  | 6                 |
|--|--------------|--|-------------------|
| ASSA ABLOY Door Security Solutions <sup>2</sup> Customer Service   | e            | with Knob Trim   |                   |
| Business Hours & Holiday Schedule                                  |              | 8800(FL) Series Electrified Mortise Lock Bodies        | 6                 |
| Finish Chart   |              | SL8800FL Series Security Mortise Locks with Lever Trim | 68-6 <sup>0</sup> |
| ASSA ABLOY FlashShip® Program and Locations                        | 5            | REFLECTIONS° SERIES MORTISE TRIM                       |                   |
| Ordering Tips  | 6            | Variations   | 70                |
| Check List When Placing an Order                                   | 6            | 8800RL Series Mortise Locks                            | 71-7              |
| Key Definitions and Stamping Rules                                 | 7            | 8800RL Series Mortise Lock Bodies                      |                   |
| Order Forms  |              |  |                   |
| Factory Non-Keyed  | 8            | 8800RL Series Trim Packs                               |                   |
| Stock Condensed  |              | 8800RL Series Trim Parts                               |                   |
| Master Keyed   | 10-14        | 8800RL Series Electrified Mortise Locks                |                   |
| Key Systems Information Request Form                               |              | 8800RL Series Electrified Mortise Lock Bodies          | 76                |
| Ebusiness  |              | COMPETITOR MORTISE INDICATOR KITS                      | 7                 |
| On-Line Order Entry  | 17           | YPL SERIES GRADE 1 INDICATOR LOCKS                     |                   |
| Fax Program  | 17           | Variations   | 79                |
| Terms and Conditions   |              | Lever Designs, Parts                                   |                   |
| Limited Warranty   | 21           | 5400LN SERIES/GRADE 1/CYLINDRICAL LEVER LOCKS          |                   |
| Merchandising Aids/Display Mounts                                  | 22-23        |  | 0                 |
| CYLINDERS/KEYS/KEYING  |              | Variations   | <u>0</u><br>'0    |
| Key Systems Security Policy  | 25           | 5400LN Series Electrified Cylindrical Locks            | 0                 |
| Customer Bittings and Sample Keys/Cross Keying                     | 25           | Parts  | Q/1_Q/            |
| Bitting List Charges   |              | 5400CK SERIES/GRADE 1/CYLINDRICAL KNOB LOCKS           | 04 00             |
| Simple K   |              | ·  | 0.7               |
| Keying Charges and Keys  |              | Variations   | <u>8</u>          |
| Stamping Charges   | 28           | 5400CK Series Cylindrical Locks                        |                   |
| Key Blanks and Cut Keys  | 29-30        | Parts  | 8                 |
| Construction Core Program  | 31           | 5300LN SERIES/GRADE 2/CYLINDRICAL LEVER LOCKS          |                   |
| Cylinders  |              | Variations   | <u>9</u>          |
| Component (Cylindrical Lock)                                       | 32           | 5300LN Series Cylindrical Locks                        | <u>9</u> 2        |
| Fixed Core Mortise   |              | 5300LN Series Electrified Cylindrical Locks            |                   |
| <u>Deadlock</u>  |              | Parts  | 94-90             |
| Fixed Core Rim   | 34           | 4700LN SERIES/GRADE 1/CYLINDRICAL LOCKS                |                   |
| Electrical Switch  | 34           | Variations   | 9 <sup>-</sup>    |
| Hotel  |              | 4700LN Series Cylindrical Lever Locks                  | 98                |
| Thumbturn  | 3 <u>4</u>   | 4700LN Series Electrified Cylindrical Locks            | 99                |
| Interchangeable Core   |              | Parts and Cylinders                                    |                   |
| <u>Cores</u>   | 35           | 4600LN & 4600YC SERIES/GRADE 2/CYLINDRICAL LOCK        | S                 |
| Housing Assemblies   |              | Variations   |                   |
| Rings  | 36           |  |                   |
| Plugs/Shells   | 36           | 4600LN Series Cylindrical Lever Locks                  |                   |
| Security (all types)   | 37-38        | 4600YC Series Cylindrical Knob Locks                   |                   |
| High Security (UL437)  | <u>39</u>    | Parts and Cylinders                                    | <u> 102</u>       |
| Security Keys  | 39           | 4300LN SERIES/GRADE 2/TUBULAR LEVER LOCKS              |                   |
| Keying Kits  |              |  | 10                |
| Cams Cylinder/Miscellaneous Parts                                  | 41<br>42     | 4300LN Series Tubular Lock NTACT CUSTOMER SER          | <u>kvigb</u>      |
|  |              | Parts FOR AVAILABILITY                                 | 105               |
| Yale KeyMark Keying Charges, Keys and Key Blanks                   |              | RL SERIES/TUBULAR LEVER LOCKS                          |                   |
| Yale KeyMark Cylinders, Cores and Housings                         |              | <u>Variations</u>                                      | 10                |
| Yale® KeyMark® Cylinder Parts and Accessories                      |              | RL Series Tubular Locks                                |                   |
| Yale <sup>®</sup> KeyMark <sup>®</sup> Tools and Service Equipment | 46           | Parts  |                   |
| 8800 SERIES/GRADE 1/MORTISE LOCKS                                  |              | 6400LN SERIES/MONOLOCK RETROFIT                        | 100               |
| Variations   | 47           |  | 100               |
| 8800FL Series Mortise Locks with Lever Trim                        |              | Variations   | 10°               |
| 8800 Series Mortise Locks with Knob Trim                           | <u>53-54</u> | 6400LN Series Monolocks                                | <u>11(</u>        |
| 8800FL Series Mortise Deadlocks                                    |              | Parts  | <u>. 111-112</u>  |
| with A/F, Cylinders & Thumbturns                                   |              | AUXILIARY LOCKS/CABINET LOCKS/PADLOCKS                 |                   |
| 8800 Series Mortise Lock Components                                |              | D100/D200 Series Cylindrical Deadbolts Variations      |                   |
| 8800(FL) Series Mortise Lock Bodies                                | 57           | D100 & D200 Series                                     |                   |
| Trim Packs (Standard Lever Designs)                                |              | D100 And D200 Series Parts And Accessories             | 11                |
| Parts  | <u>59-62</u> |  |                   |
| 8800FL Series Electrified Mortise Locks                            | 63-65        |  |                   |
| with Lever Trim  |              |  |                   |

## Table Of Contents



| 350 Series/Padlocks/Auxiliary Locks/         |             | 1500 SERIES/TRADITIONAL EXIT DEVICES     |                     |
|--|-------------|--|---------------------|
| Cabinet Locks Variations                     | 116         | Variations                               | 173                 |
| 350 Series Mortise Deadlocks                 | 117         | How to Order                             | 174                 |
| Auxiliary Latch                              | 117         | 1500 Series Exit Devices                 |                     |
| Auxiliary Locks                              |             | 1500 Series Trim                         | 176-17              |
| Padlocks                                     |             | <u>Cylinders</u>                         | 178                 |
| PD400 Series                                 | 119         | Miscellaneous                            |                     |
| PD500 Series.                                |             | Removable Mullions                       | 180                 |
|  |             | 5800 SERIES/CAST IRON DOOR CLOSERS       |                     |
| PD600 Series.                                |             | 5800 Series Door Closers and Parts       | 18                  |
| Cabinet Locks                                | 122         | 4400 SERIES / INSTITUTIONAL DOOR CLOSERS |                     |
| 7000 SERIES/ARCHITECTURAL EXIT DEVICES       |             | Variations                               | 10                  |
| Variations                                   |             | 4400/4400S Series Closers                | 184                 |
| How to Order                                 |             | Accessories                              |                     |
| Mechanical Options                           | 12 <u>5</u> | Closer Bodies and Screw Packages         |                     |
| 7100 Series Exit Devices                     |             | Arms and Arm Assemblies                  | 187-190             |
| 7100 Series Trim                             | 126-128     | Track Assemblies and Parts               |                     |
| 7130 Series Mortise Exit Devices             | 129         | 3000 SERIES / ARCHITECTURAL DOOR CLOSERS | 17                  |
| 7130 Series Trim                             | 130         | \\ariations                              | 10                  |
| 7200 Series Narrow Stile Exit Devices        | 131         | Variations                               | 19                  |
| 7200 Series Trim                             | 132         | 3 IU I/33U I Series Closers              | 194                 |
| 7000 Series Electrified Exit Devices Options |             | 3501 Series Closers<br>Accessories       | 19i                 |
| 7000 Series Alarm Kits                       |             | Closer Bodies and Screw Packages         | 190<br>10           |
| 7000 Series Delayed Egress                   | 1 <u>34</u> | Arms and Arm Assemblies                  | 109-200             |
| <u>Cylinders</u>                             |             |  | 170 200             |
| Miscellaneous                                | 136-138     | 2700 SERIES / ARCHITECTURAL DOOR CLOSERS | 0.0                 |
| Removable Mullions                           | 139-140     | 2700 Series Door Closer and Parts        | 20                  |
| 6000 SERIES/ARCHITECTURAL EXIT DEVICES       |             | 51 SERIES / INDUSTRIAL DOOR CLOSERS      |                     |
| Variations                                   | 141         | Variations                               | 20                  |
| How to Order                                 |             | 51 Series Closer                         |                     |
| Mechanical Options                           |             | Accessories                              |                     |
| 6100ED Series Exit Devices                   |             | V51 Series Visual Pack Closers           |                     |
| 6100ED Series Trim                           |             | Closer Bodies and Screw Packages         |                     |
| 6130ED Series Mortise Exit Devices           | 147         | Arms and Arm Assemblies                  | 208                 |
| 6130ED Series Trim                           |             | 1100 SERIES / INDUSTRIAL DOOR CLOSERS    |                     |
| 6200 Series Narrow Stile Exit Devices        | 149         | 1100 Series Door Closer and Parts        | 209                 |
| 6200 Series Trim                             |             | 1900 SERIES / TRADITIONAL DOOR CLOSERS   |                     |
| 6000 Series Electrified Exit Devices Options | 151         | Variations                               | 21                  |
| 6000 Series Alarm Kits                       |             | 1900 Series Closers and Accessories      | 21                  |
| <u>Cylinders</u>                             |             | Arms and Arm Assemblies                  |                     |
| Miscellaneous                                |             | Screw Packages                           | 214                 |
| Removable Mullions                           | •           | YDC200 SERIES / ECONOMY DOOR CLOSERS     |                     |
| 2100 SERIES/FLATBAR EXIT DEVICES             | 100 101     | YDC200 Series Door Closer and Parts      | 21                  |
| •  | 150         | ELECTRIFIED PRODUCTS                     |                     |
| Variations                                   |             | Door Alarm                               |                     |
| How to Order                                 |             | SDA16 Door Alarm, Options and Cylinders  | 210                 |
|  |             | Accessories                              |                     |
| 2100 Series Trim                             |             | nexTouch® Cylindrical Lock               |                     |
| Cylinders                                    |             |  |                     |
| Miscellaneous                                |             | <u>Variations</u>                        |                     |
| Removable Mullions                           | 166         | <u>Cylinders</u>                         |                     |
| 1800 SERIES/FLATBAR EXIT DEVICES             |             | <u>Accessories</u>                       | 22                  |
| Variations                                   | 167         | nexTouch® Sectional Mortise Lock         |                     |
| How to Order                                 | 168         | <u>Variations</u>                        | 22                  |
| 1800 Series Exit Devices                     | 169         | Lock Body                                | 22                  |
| 1800 Series Trims                            |             | <u>Cylinders</u>                         |                     |
| Cylinders and Miscellaneous                  |             | Accessories                              |                     |
|  |             | nexTouch® Exit Trim                      |                     |
| Mullions                                     | ·           | Variations                               | 220                 |
| Mullion Parts                                | 1/1         |  |                     |
|  |             | Lock Body                                | 2 <u>3</u> 0<br>22° |
|  |             | LYUndore                                 | ·) Z'               |

Accessories...

### **Business Hours**



#### ASSA ABLOY CUSTOMER SERVICE - YALE COMMERCIAL

8:00AM - 6:00PM M-Th (Eastern) 8:00AM - 5:00PM Fr (Eastern) 225 Episcopal Road Berlin, CT 06037-4004 Telephone: (855) 557-5078 Fax #: (860) 338-0965

<u>CustomerService.Yale@AssaAbloy.com</u> <u>Orders.YaleUS@AssaAbloy.com</u>

#### SPECIFIC WHO'S WHO CONTACTS

https://content.assaabloyusa.com/doc/AADSS1217921

#### **TECHNICAL PRODUCT SUPPORT**

8:00 a.m. – 4:30 p.m. (Eastern) Telephone #: (855) 557-5078 techsupport.yale@assaabloy.com

#### **ELECTRIFIED TECHNICAL PRODUCT SUPPORT**

8:00 a.m. – 4:30 p.m. (Eastern) Telephone #: (800) 810-WIRE (9473) Fax #: (203) 603-5981

## ASSA ABLOY DOOR SECURITY SOLUTIONS CANADA CUSTOMER SERVICE - VAUGHAN

8:00 a.m. – 4:30 p.m. (Eastern) 160 Four Valley Drive Vaughan ON L4K 4T9 Telephone #: (800) 461-3007 Fax #: (800) 461-8989

## Holiday Schedule\*

ASSA ABLOY Customer Service - Yale Commercial will be CLOSED on the following holidays:

- January 2, 2023
- February 20, 2023
- April 7, 2023
- May 29, 2023
- July 3-4, 2023
- September 4, 2023
- November 23-24,2023
- December 25-26, 2023

ASSA ABLOY Door Security Solutions Customer Service - Vaughan

- January 1, 2023
- February 20, 2023
- April 7, 2023
- May 22, 2023
- July 1, 2023
- August 7, 2023
- September 4, 2023
- October 9, 2023
- December 25, 2023
- December 26, 2023

Technical Product Support will be CLOSED on the following holidays:

- January 2, 2023
- February 20, 2023
- April 7, 2023
- May 29, 2023
- July 3-4, 2023
- September 4, 2023
- November 23-24,2023
- December 25-26, 2023

### Finish Chart

| ANSI/BHMA<br>CODE | FINISH DESCRIPTION                      |
|-------------------|---|
| 600               | Primed for Painting                     |
| 605               | Bright Brass, Clear Coated              |
| 606               | Satin Brass, Clear Coated               |
| 611               | Bright Bronze, Clear Coated             |
| 612               | Satin Bronze, Clear Coated              |
| 613E              | Dark Oxidized Satin Bronze - equivalent |
| 618               | Bright Nickel Plated, Clear Coated      |
| 619               | Satin Nickel Plated, Clear Coated       |
| 625               | Bright Chrome Plated                    |
| 626               | Satin Chrome Plated                     |
| 629               | Bright Stainless Steel                  |

| CODE | FINISH DESCRIPTION          |  |  |  |  |
|------|-----------------------------|--|--|--|--|
| 630  | Satin Stainless Steel       |  |  |  |  |
| 689  | Aluminum Painted            |  |  |  |  |
| 690  | Dark Bronze Painted         |  |  |  |  |
| 691  | Light Bronze Painted        |  |  |  |  |
| 693  | Black Painted               |  |  |  |  |
| 694  | Medium Bronze Painted       |  |  |  |  |
| 695  | Dark Bronze Painted         |  |  |  |  |
| 696  | Satin Brass Painted         |  |  |  |  |
| BSP  | BSP Black Suede Powder Coat |  |  |  |  |
| WSP  | White Suede Powder Coat     |  |  |  |  |

#### **SPECIAL FINISHES:**

| * Contact factory for availability           |
|--|
| * FO piece minimum order for non standard or |

\* 50 piece minimum order for non-standard sprayed or powder coat finishes. Additional charge per closer will be added to net/net charge Net add \$52.00 per closer

<sup>\*</sup>Dates subject to change.



# 7 Brands...One Invoice in a Flash!

Note that some products may not be available in Canada as well as some of the programs offered in this price book may differ between the USA and Canada.

Please contact your sales representative for more information.

The ASSA ABLOY FlashShip® program, with products from your favorite brands of Markar, McKinney, Norton, Pemko, Rixson, Rockwood and Yale, offers the convenience of placing ONE purchase order coupled with 24-hour processing. Same day order entry and eligibility for buying program discounts makes this your one-stop for these popular products!

#### What types of products are available on the FlashShip program?

- Markar, McKinney and Pemko continuous and architectural hinges
- Pemko thresholds, gasketing, and aluminum geared hinges
- Rixson pivots, stops and holders
- Rockwood door hardware and trim
- Norton door controls
- Yale mortise locks, Grade 1 and Grade 2 cylindrical locks/deadbolts, exit devices, door closers, nexTouch® keypad access locks and others

#### How do I place an order?

#### FlashShip WebShop

FlashShip WebShop makes ordering your favorite ASSA ABLOY products easier than ever before. Enhancements include:

- User-friendly interface for simplified navigation
- High resolution product images for easy identification
- Several ways to shop: search by keyword or filter by product type
- Streamlined order & payment processing for quick checkout
- Saved order history reorder in just a few clicks
- Helpful ordering tools including Quick Order, multiple carts, and lists

#### Traditional Order Submittal.

- 1. Use the FlashShip Order Form found in the current FlashShip program catalog OR prominently indicate "FlashShip Program" on purchase order
- 2. Use the part numbers listed in the FlashShip catalog to indicate products
- 3. Fax all orders to 877-888-2772 or email to FlashShip@assaabloy.com

#### Notes:

- Minimum order is \$100
- Prepaid freight on orders over \$1,750
- Only products listed in the FlashShip program catalog are eligible
- Reference the program catalog for a complete list of Terms & Conditions

## ASSA ABLOY FlashShip® Locations

#### 1-877-888-2772 FlashShip@assaabloy.com

#### FlashShip East

at ASSA ABLOY New England Service Center 225 Episcopal Rd. Berlin, CT 06037

#### FlashShip South

at ASSA ABLOY Southeast Service Center 825 Riverside Parkway Suite 500 Austell, GA 30168

#### FlashShip Kent

at ASSA ABLOY Pacific Northwest Service Center 20112 72nd Ave S Kent, WA 98032

#### FlashShip Orlando

3717 Mercy Star Ct Orlando, FL 32808

#### FlashShip West

5678 Concours Ontario, CA 91764

#### FlashShip Chicago

235 East Lies Road Carol Stream, IL 60188

## FlashShip<sup>®</sup>





#### FlashShip Dallas

2855 Marquis #160 Garland, TX 75042

#### FlashShip Mid Atlantic

7071 Dorsey Run Road Elkridge, MD 21075

#### FlashShip Houston

5500 N Sam Houston Pkwy W Suite 300 Houston, TX 77086

## Ordering Tips



- Please submit ASSA ABLOY FlashShip® Product Orders and Plant Product Orders on separate order forms.
- Please use FlashShip® Order Forms for all FlashShip® Product Orders and include FlashShip® Part Numbers.
- Order Forms are included in the Yale® Price Book and at www.yalecommercial.com.
- Please include Job Name and Registry Number for all contract orders.
- Keyed Lead Sheets A and B are required for contract orders that require Master Keying.
- Remember to include Keysets on all contract orders.
- Be sure to include Handing for mortise locks and exit devices.
- If you have a Quote, please include it with the purchase order. Orders without this information included may be delayed.
- Be sure to include Design.
- Be sure to include Backset and Strike on the 4300 and 5300 knobs and levers.
- Be sure to include Finish.

## Ordering Tip Administrative Documentation

When submitting purchase orders for processing, please remember that certain cylinder types and/or keyways require additional administrative documentation before the order can be entered.

Purchase orders will be held and questioned if the following keyway/cylinder types do not have the proper administrative documentation submitted with each purchase order:

- Yale® KeyMark® products
- Security cylinders and keys
- · High security cylinders and keys

All of the above product types must be accompanied by additional administrative documents unless they are shipping direct to the end user facility. These administrative documents include, but may not be limited to, the following:

• Letter of Authorization – must be submitted on the end user facility letterhead, dated and signed by an authorized individual from the facility. Letter must be quantity-specific for certain product types. Yale\* does not keep letters of authorization on file.

### Checklist

## Before placing your order, check for the following ...

- Purchase Order on Company Letterhead
- Purchase Order is Legible
- Purchase Order Number
- Account Number
- · Ship To Address
- Contact Person for additional information requirements
- Pricing Requirements Buying Program or Quote (please attach)

- FlashShip® Order (FlashShip® Order Form or FlashShip® #'s Included)
- Contract Order (Keyed Lead Sheets attached)
- Keysets for ALL Keyed Product
- Handing (if applicable)
- Design (if applicable)
- Backset & Strike (if applicable)
- Finish (if applicable)

## Key Stamping Definitions And Rules



Below are stamping codes and their definitions:

| Code | Definition   |
|------|--|
| VKC0 | No keyset, registry number, or bitting stamping any keys. Includes master keys and change keys. Keys will be stamped with keyway designation. (Keys will be tagged.)   |
| VKC1 | Master keys stamped with their keyset symbol and registry number. Change keys stamped with their keyset symbol. (Standard for high security, security and Yale* KeyMark* cylinders.)   |
| VKC2 | Master keys stamped with their keyset symbol and registry number. Change keys stamped with their keyset symbol. Cylinders stamped with their keyset symbol on the face of the plug. (Not available for high security cylinders, security cylinders or Yale KeyMark.) |
| VKC3 | Master keys stamped with their keyset symbol and registry number. Change keys stamped with their bitting. Cylinders stamped with their keyset symbol on the face of the plug. (Not available for high security cylinders, security cylinders or Yale KeyMark.)       |
| CKC2 | Master keys stamped with their keyset symbol and registry number. Change keys stamped with their keyset symbol. Cylinders stamped with their keyset symbol in a concealed location.  |
| CKC3 | Master keys stamped with their keyset symbol and registry number. Change keys stamped with their bitting. Cylinders stamped with their keyset symbol in a concealed location. (Not available for high security cylinders, security cylinders or Yale KeyMark.)       |

The following examples indicate what will be stamped on the thumb (logo) side of the keys when the codes are used. (Thumb side is determined by holding the key normally in your right hand.)

#### 1. KEYS FOR MASTER KEYED CYLINDERS

#### A. Master Keys:

### B. Change Keys:

| Code                                  | Stamping                  | Location                | Example                |
|---------------------------------------|---------------------------|-------------------------|------------------------|
| VKC0                                  | NONE                      |                         | Keys will be<br>tagged |
| VKC1, VKC2,<br>VKC3, CKC3, or<br>CKC3 | Registry Number<br>Keyset | Top Line<br>Bottom Line | R69596<br>GMA          |
| No VKC or CKC                         | Registry Number<br>Keyset | Top Line<br>Bottom Line | R69596<br>GMA          |

| Code             | Stamping         | Location    | Example             |
|------------------|------------------|-------------|---------------------|
| VKC0             | NONE             |             | Keys will be tagged |
| VKC1, VKC2 or    | Keyset           | Top Line    | AA1                 |
| CKC2             | NONE             | Bottom Line |                     |
| VKC3, CKC3 or No | System + Bitting | Top Line    | E253653             |
| VKC, No CKC      | NONE             | Bottom Line |                     |

#### 2. CHANGE KEYS FOR KEYED RANDOM CYLINDERS

CodeStampingLocationExampleN/ASystem + Bitting<br/>NONETop Line<br/>Bottom LineE253653

#### 3. CHANGE KEYS FOR 0-BITTED CYLINDERS

In addition, other standard practices for stamping Yale® keys are:

- For all Yale keys the keyway is stamped on the index finger side (non-logo side) of the key.
- The keyway will not be stamped on the key for stock keyway (Para), or keys for security cylinder, high security cylinders or Yale KeyMark\*.
- "Do Not Duplicate" or any special stamping will be stamped on the index finger side (non-logo side) of the key.
- The Yale logo is standard on all keys unless otherwise requested.
- VKC1 is standard for all keys for high security cylinders, security cylinders and Yale KeyMark.
- VKC2, VKC3 or CKC3 is not available with high security cylinders, security cylinders or Yale KeyMark.
- All Yale KeyMark keys are coined on the index finger side of the key with the Yale logo. All stamping is done on the thumb side.



| Customer Account #:                         | Account                   | #               |                           |                    |                          |                     |                             |                                      |                              |   |   |  |                    |                         |                        |
|---|---------------------------|-----------------|---------------------------|--------------------|--------------------------|---------------------|-----------------------------|--------------------------------------|------------------------------|---|---|--|--------------------|-------------------------|------------------------|
| Please Check: Partial Ship  Date Requested: | ıeck: ☐<br>ıested:        | Partial Sh      |                           | ☐ Ship Complete    | ē                        |                     |                             |                                      |                              |   |   |  |                    |                         |                        |
| Sold to Address:                            | dress:                    |                 |                           |                    | ,                        |                     |                             |                                      |                              |   |   |  |                    |                         |                        |
| Customer P.O. #:                            | P.O. #:_                  |                 |                           |                    | P.O. Date:               |                     |                             |                                      |                              |   |   |  |                    |                         |                        |
| Contact Person:                             | erson:                    |                 |                           |                    |                          |                     |                             | Phone #:                             | **                           |   |   | Fax #:                                 |                    |                         |                        |
| Ship to Address:                            | dress:                    |                 |                           |                    |                          |                     |                             |                                      |                              |   |   |  |                    |                         |                        |
| Ship Via:                                   |                           |                 |                           |                    |                          |                     |                             |                                      |                              |   |   |  |                    |                         |                        |
| Marks (If                                   | markings                  | are requi       | ired, purcl               | hase order         | will be en               | tered to th         | ne factory.                 | See Stock                            | Condense                     | Marks (If markings are required, purchase order will be entered to the factory. See Stock Condensed Form to include appropriate information.) | iclude app                              | ropriate ir                            | nformation         | <u>n</u> .)             |                        |
| ■ Buying Program                            | Program                   | Or.             | ☐ CPQ Number              | nber               |                          |                     |                             |                                      |                              |   |   |  |                    |                         |                        |
| <b>Oty</b><br>Required                      | <b>Design</b><br>Required | Model<br>Number | <b>Finish</b><br>Required | Keyway/<br>Section | Keying<br>Method         | # <b>Pins</b> 5,6,7 | Mortise<br>Locksets         | Voltage for<br>Electric              | <b>Cylinder</b><br>Ring Size | Cylindrical<br>Locks  | Exits<br>"Only"                         | Trim<br>Design                         | Cyl./<br>Less Cyl. | Misc. Part<br>Number    | For Office<br>Use Only |
|   |                           | Required        |                           |                    | KA, KR,<br>OBIT,<br>TEMP |                     | Hand<br>RH, LH,<br>RHR, LHR | Mortise & Cylinder Locksets Required | ı                            | Backset &<br>Strike   | Bar<br>Length,<br>Hand,<br>SNB<br>(Must | Hand<br>Must be<br>RHR or<br>LHR only. |                    | Description<br>Required |                        |
|   |                           |                 |                           |                    |                          |                     |                             |                                      |                              |   |   |  |                    |                         |                        |
|   |                           |                 |                           |                    |                          |                     |                             |                                      |                              |   |   |  |                    |                         |                        |
|   |                           |                 |                           |                    |                          |                     |                             |                                      |                              |   |   |  |                    |                         |                        |
|   |                           |                 |                           |                    |                          |                     |                             |                                      |                              |   |   |  |                    |                         |                        |
|   |                           |                 |                           |                    |                          |                     |                             |                                      |                              |   |   |  |                    |                         |                        |
|   |                           |                 |                           |                    |                          |                     |                             |                                      |                              |   |   |  |                    |                         |                        |
|   |                           |                 |                           |                    |                          |                     |                             |                                      |                              |   |   |  |                    |                         |                        |
|   |                           |                 |                           |                    |                          |                     |                             |                                      |                              |   |   |  |                    |                         |                        |
|   |                           |                 |                           |                    |                          |                     |                             |                                      |                              |   |   |  |                    |                         |                        |
|   |                           |                 |                           |                    |                          |                     |                             |                                      |                              |   |   |  |                    |                         |                        |
|   |                           |                 |                           |                    |                          |                     |                             |                                      |                              |   |   |  |                    |                         |                        |



## Stock - Condensed Order Form

| Sheet of        |  |
|-----------------|--|
| This Sheet Only |  |

|           | C              | ustomer Nam     | е      |          | Purchase Order No. |                                  |  |
|-----------|----------------|-----------------|--------|----------|--------------------|----------------------------------|--|
|           |                |                 |        |          |                    |                                  |  |
| Qty.      | Series         | s, Function and | d Trim | Cylinder | Finish             | Options<br>(Latch, Strike, etc.) |  |
|           |                |                 |        |          |                    |                                  |  |
| *Cylinder | Requirements   | Length          | Pins:  | Key      | way:               | Cam/TP:                          |  |
|           | Special Notes: |                 |        |          |                    |                                  |  |

| Item | Qty. | Hai | nd (Spec | ify quant | ity) | Door Number           | Heading               |
|------|------|-----|----------|-----------|------|-----------------------|-----------------------|
| Item | aty. | RH  | LH       | RHR       | LHR  | (Up to 10 characters) | (Up to 10 characters) |
|      |      |     |          |           |      |                       |                       |
|      |      |     |          |           |      |                       |                       |
|      |      |     |          |           |      |                       |                       |
|      |      |     |          |           |      |                       |                       |
|      |      |     |          |           |      |                       |                       |
|      |      |     |          |           |      |                       |                       |
|      |      |     |          |           |      |                       |                       |
|      |      |     |          |           |      |                       |                       |
|      |      |     |          |           |      |                       |                       |
|      |      |     |          |           |      |                       |                       |
|      |      |     |          |           |      |                       |                       |
|      |      |     |          |           |      |                       |                       |
|      |      |     |          |           |      |                       |                       |
|      |      |     |          |           |      |                       |                       |
|      |      |     |          |           |      |                       |                       |
|      |      |     |          |           |      |                       |                       |
|      |      |     |          |           |      |                       |                       |
|      |      |     |          |           |      |                       |                       |
|      |      |     |          |           |      |                       |                       |



#### Note: Only One Leadsheet/Key System Per Purchase Order

| Dis | stributor Name:  |                |                                    |                      |               |                             |             |  |
|-----|--|----------------|------------------------------------|----------------------|---------------|-----------------------------|-------------|--|
| P.C | ).#  |                |                                    |                      |               |                             |             |  |
|     | b Name* (will be used as the Ko<br>EQUIRED   | ey System      | Name on file):                     |                      |               |                             |             |  |
| En  | d User Name:   |                |                                    |                      |               |                             |             |  |
| Ac  | ldress:  |                |                                    |                      |               |                             |             |  |
| Cit | y:   |                | State:                             |                      |               | Zip:                        |             |  |
|     |  |                | (1) SYSTEM S                       | TATUS                |               |                             |             |  |
|     | New (Yale Generated); Please complete System Design Section 2 below and identify Future Cylinder Features required in Section 7        |                |                                    |                      |               |                             |             |  |
|     | Field-Specified Bittings; Field-S  | Specified E    | Bittings must be atta              | ched if yo           | our order     | needs to be keyed to specif | ic bittings |  |
|     | Existing. Please complete one  | of the follo   | wing:                              |                      |               |                             |             |  |
|     | Registry Number*:  |                |                                    |                      |               |                             |             |  |
|     | TMK Bitting & Keyway:  |                |                                    |                      |               |                             |             |  |
|     | Prior Yale Order Number*:  |                |                                    |                      |               |                             |             |  |
|     | *Used to locate keying information ON  | ILY. All other | order requirements must            | be identifie         | ed in sectio  | ons below.                  |             |  |
|     | (2) SYSTEM DESIGN I A  | VOLIT (No      | w Systems (MIV) -                  | Salact I             | ovol 8- li    | ndicate Future Requirement  | to          |  |
|     | (2) STSTEM DESIGN LA   |                | <u>ere</u> for System Desig        |                      |               |                             | เร          |  |
| Ple | ease note, this section is for syst  |                |                                    |                      | -             |                             | on. For cut |  |
| ke  | y quantities, please refer to sect   | ion 6.         |                                    |                      |               |                             |             |  |
|     | ☐ Level 4 GGMK   |                | ☐ Level                            | 3 GMK                |               | ☐ Level 2 MK                | Level 2 MK  |  |
|     | of Grand Masters under Great<br>rand Master  |                | # of Masters unde<br>Grand Master  | the                  |               | # of Changes under Maste    |             |  |
|     | of Masters under each Grand<br>laster  |                | # of Changes unde<br>each Master   | er                   |               |                             |             |  |
|     | of Changes under each<br>laster  |                |                                    |                      |               |                             |             |  |
|     | 5-Pin System   |                | 6-Pin System (Defa                 | ult)                 | <b>□</b> 7-Pi | n System                    |             |  |
|     | Additonal Information (Plea  | se compl       | ete the following if y             | our sys              | tem will      | have Sub-Master level or S  | KDs)        |  |
|     | SubMaster Keying Level Required: See Keying Notes Attached # of SubMaster Keys under each Master # of Change Keys under each SubMaster |                |                                    |                      |               |                             |             |  |
|     | SKD's No of Different SK   | Ds:            |                                    |                      |               |                             |             |  |
|     | (  | 3) SYSTE       | M TYPE (Required f                 | or New S             | Systems       | only)                       |             |  |
|     | Conventional (Yale Std, IC, Sec/   | HS)            | Yale® KeyMark®                     | ☐ SFI                | CA2           | ☐ SFIC A4                   |             |  |
|     | te: Select Future Cylinder Featu   |                |                                    |                      |               |                             |             |  |
| **  | Required documentation must a  | accompan       | y each initial Yale <sup>®</sup> F | (eyMark <sup>®</sup> | order to      | avoid delay. See Section 5. |             |  |
|     | (4) ا  | KEY WAY        | Only required if you               | need a               | specific      | keyway)                     |             |  |
| Ке  | yway Selection: Yale will assign   | keyways u      | nless specified othe               | rwise be             | low.          |                             |             |  |
|     |  |                |                                    |                      |               |                             |             |  |
| Us  | e of High Security and Yale® Key   | √Mark® key     | yways have to be pre               | e-approv             | ed by Yal     | le Key Records.             |             |  |



PO# \_\_\_ (5) AUTHORIZATION Security, High Security and Yale \*\* ReyMark \*\* Products Require Authorization Click Here For NEW System Forms: Yale<sup>®</sup> KeyMark<sup>®</sup> - Print and sign and submit with PO Form Attached: Yes No **Letter of Authorization Attached:** Security: Yes **NOTE: Letter Of Authorization is** If LOA is not attached, please click High Security: ☐ Yes required for and product listed here to review LOA template. in Section 5 including keys, Yale<sup>®</sup> KeyMark<sup>®</sup>: ☐ Yes keyblanks and bitting lists only. (6) CUT KEY QUANTITY FOR CURRENT PO **Great Grand Master Keys Cut Key Qty Grand Master Keys Keyset Designation Cut Key Qty Master Keys Keyset Designation** Cut Key Qty **Sub Master Keys Keyset Designation** Cut Key Qty **Keyset Designation** Cut Key Qty Special Keys MK Control Keys SKD Control Keys MK Construction Master Keys SKD Construction Master Keys Housekeeping (HSKP) Keys Janitor (JAN) Keys Maintenance (MAINT) Keys **Change Keys** Keys Per Cylinder (Two cut keys are standard per lockset/cylinder, see pricebook for additional key charges) **Keys Total Keyset Symbol** Quantity **Additional Notes** 

☐ Check box if additional notes are attached in a separate document



| PO#   |  |  |
|---|--|--|
| (7) SYSTEM SET-UP   | REQUIREMENTS                                 |  |
| Features  | Apply to Current Orders                      | Apply to Future Orders   |
| Large Format Interchangeable Core - LFIC  |  |  |
| Small Format Interchangeable Core - SFIC  |  |  |
| Construction Lost Ball (N/A with Padlocks, Security or High Security)   |  |  |
| Hotel Function - 7 Pin ONLY   |  |  |
| Security/High Security  |  |  |
| Yale <sup>®</sup> KeyMark <sup>®</sup>  |  |  |
| Yale <sup>®</sup> KeyMark <sup>®</sup> Large Format Interchangeable Core -LFIC  |  |  |
| Yale "KeyMark" Small Format Interchangeable Core - SFIC   |  |  |
| To Avoid Your Order Being Delayed, please ensure  (8) STAMPING R  Default stamping will apply unle  Potential charges and additional le                           | EQUIREMENTS<br>ess specified otherwise belov | v.   |
| <ul> <li>Keys Stamping</li> <li>□ Bittings</li> <li>□ Keyset Symbols</li> <li>□ Alternate (provide separate sheet)</li> <li>□ No Stamping. Blank Keys.</li> </ul> | ☐ Key B                                      | ow Style_<br>ne selected default will apply)                   |
| <ul><li>□ New Die Stamp</li><li>□ Existing Die Stamp</li></ul>  |  | t Duplicate (no charge)<br>operty - Do Not Duplicate<br>narge) |
| Cylinder Stamping   |  |  |
| ☐ Bittings  | ☑ Visual<br>☑ Concealed                      | ☐ Less Logo  |
| (9) CROSS<br>For the portion of the system ordered on curre<br>Complete below for fu  | nt PO, all Cross Keying must                 | be noted on PO.  |
| Keyset Symbol:  | То Ве Оре                                    | erated By:   |
|   |  |  |
|   |  |  |
|   |  |  |
|   |  |  |
| ☐ Additional Notes Attached   |  |  |

Note: Cross Keying minimizes cylinder security level and is not recommended by Yale Commercial



| P( | )# |  |  |  |  |  |  |  |  |  |
|----|----|--|--|--|--|--|--|--|--|--|
|    |    |  |  |  |  |  |  |  |  |  |

#### THIS ORDER ONLY (Section 10 - 17)

Complete these sections only if shipping address is different than on PO

| 10) PACKING INSTRUCTIONS FOR CHANGE KEYS  |
|---|
| ☐ Pack Change Keys With Locks (Standard) ☐ Pack Change Keys separately - See Price Book for Additional          |
| When CMK is ordered, keys will always be packed and shipped separately from product with no additional charges. |
|   |
| 11) SHIPPING INSTRUCTIONS FOR CHANGE KEYS   |
| Ship Change Keys To:  |
|   |
| Attention:  |
| 12) SHIPPING INSTRUCTIONS FOR MASTER KEYS   |
| (INCLUDES GGM, GM, MASTER, SUBMASTER, CONTROL AND EMERGENCY KEYS)   |
| Ship Master Keys To:  |
|   |
|   |
| Attention:  |
| 13) SHIPPING INSTRUCTIONS FOR KEY BLANKS  |
|   |
| Ship Keyblanks To:  |
|   |
| Attention:  |
| 14) SHIPPING INSTRUCTIONS FOR CORES   |
| Ship Corps To:  |
| Ship Cores To:  |
|   |
| Attention:  |
| 15) SHIPPING INSTRUCTIONS FOR CONSTRUCTION KEYS   |
|   |
| Ship Construction Keys To:  |
|   |
| Attention:  |

## Master Key Order Leadsheet (Cont.)



| PO#  |
|--|
|  |
| 16) SHIPPING INSTRUCTIONS FOR BITTING LIST   |
| ☐ Only bittings for Keysets ordered with product on this PO (N/C)                          |
| ☐ Expanded Bitting List (Please provide requirements)                                      |
| Select One:  |
| ☐ Email (Preferred, no freight charge)   |
| ☐ Provide on Disc (UPS)  |
| ☐ Provide on Paper (Standard, UPS)   |
| Email:   |
| Ship to:   |
| Attn:  |
|  |
| BITTING LIST FOR SIMPLE K OR KEYWIZARD   |
| □ Check if Bitting List Required for SimpleK   |
| ☐ Check if Bitting List Required for Keywizard   |
| Select One:  |
| ☐ Email (Preferred, no freight charge)   |
| ☐ Provide on Disc (UPS)  |
| Email:   |
| Ship to:   |
| Attn:  |
| Note: Please see Price Book for prices and additional information regarding bitting lists. |
| Expanded Bitting List Requirements:  |
|  |
|  |
|  |
|  |
|  |
| 17) CONTACT INFORMATION FOR INDIVIDUAL COMPLETING THIS FORM                                |
| Name   |
| Name:  |
| Phone #:   |
| Fax #:   |



## **Key Systems Information Request Form**Please fax to Key Systems Administration @ 800-338-0965

| Date:                               |         |                         |  |
|-------------------------------------|---------|-------------------------|--|
|                                     | Key Sys | tems Information        |  |
| *Registry Number:                   |         |                         |  |
| *Job Name and Location:             |         |                         |  |
| *Keyway:                            |         | Top Master Key Bitting: |  |
| Any Other Known System Information: |         |                         |  |
|                                     |         |                         |  |
|                                     |         |                         |  |
|                                     |         |                         |  |
|                                     |         |                         |  |
| Information Requested:              |         |                         |  |
|                                     |         |                         |  |
|                                     |         |                         |  |
|                                     |         |                         |  |
| Requested By:                       |         |                         |  |
| Phone:                              |         |                         |  |
| Agency/Distributor Name:            |         |                         |  |
| Key System Administration Response: |         |                         |  |
|                                     |         |                         |  |
|                                     |         |                         |  |
|                                     |         |                         |  |
|                                     |         |                         |  |

Please attach a Letter of Authorization from the end user if requesting bitting information. \*Required Information



### ASSA ABLOY Connect

Manage every aspect of your ASSA ABLOY account all in one place — <a href="https://connect.assaabloy.com">https://connect.assaabloy.com</a> (login & new user registration)

#### **Orders**

- Order management
- Expedite request status
- Customer Care Forms (CCF) status
- Return Goods Authorization (RGA) status
- CCF and RGA requests
- Access to all marketing and technical collateral

#### **Billing and Credit**

- Invoices
- Payments
- Credit memos
- · Account statements

#### Online Orders:

- Online order entry
- ASSA ABLOY FlashShip® webshop

#### **Project Management**

- Consolidated quotes
- Projects
- Keying consultation

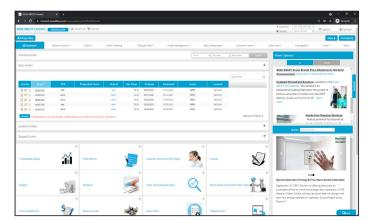
#### Sales and Reporting

- Monthly sales
- Sales program reporting

#### Other Important Info

- Order guidelines
- Policies and procedures
- Buying programs
- Lead times





### Website

The latest product information, documentation and support tools are posted on www.yalecommercial.com, including:

- Catalogs
- Price Book
- Installation Instructions
- Templates
- Wiring Diagrams
- Warranties
- Brochures & Sell Sheets
- Videos



## Key System Design Studio

The ASSA ABLOY Key System Design Studio is an online portal that walks the user step-by-step through the master key system design process. With intuitive customer interface and enhanced features, the Key System Design Studio eliminates missing information, speeding up system creation and order processing. The system asks the user to answer specific questions about the systems parameters and functionality, ensuring that all required information is captured and that the system created is optimized for the customer's needs.

#### **Benefits:**

- Eliminates need to fill out paper forms with easy to use online portal
- Eliminates missing information which can delay system creation and order processing
- Streamlines the master key system request process with intuitive user interface

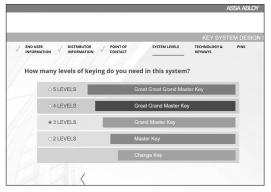
#### Features:

- Drag and drop keying tree easily sort and change keying tree to desired configuration
- Dynamic upload users can upload their own door and key schedules for automatic population into a new system
- **Dynamic download** users can download systems they have created any time without having to contact the master key department
- Easy order submission save processing time by submitting product order along with the system request.

#### To access the Key System Design Studio:

Visit ASSA ABLOY Connect at https://connect.assaabloy.com/. (New users must register for an account)

For assistance or a demonstration, contact ASSA ABLOY Customer Support at 1-800-377-3948.



Select desired system parameters



Download system schematic or doors list



Submit product order along with system request

### Terms & Conditions



#### **ACCEPTANCE**

Yale\* reserves the right to decline an order, in whole or in part, when the type or quantity of goods or credit worthiness of the Purchaser is not satisfactory to us in our sole and absolute discretion.

Purchase Orders, Quote requests, Acknowledgements or the like issued by the Purchaser that have contrary standard terms and conditions are not binding on Yale, unless such terms and conditions are approved in a separate written agreement by Yale authorized representatives. In the event of an acceptance of Purchaser's Purchase Order by Yale, the Purchaser agrees that such acceptance is solely conditioned on Purchaser's acceptance of the terms and conditions set forth in this instrument, regardless of the terms and conditions specified in Purchaser's Purchase Order. The terms and conditions in Purchaser's Purchase Order which conflict with the terms and conditions of this instrument shall be disregarded and are hereby rejected, and this instrument shall constitute the entire agreement between Yale and the Purchaser

In the event that Yale does not enforce or require strict performance of any term or condition hereof, or of any other document, instrument or other agreement relating to goods sold, such lack of enforcement or requirement of strict performance will not waive, affect or diminish any right of Yale to enforce or require strict performance of such term or condition in the future.

#### **PRICES**

All prices are subject to change without notice and are not guaranteed. All shipments will be made at prices in effect at the time of shipment.

Possession of this price list does not constitute an agreement to sell. We reserve the right to correct clerical, stenographic and other obvious errors at any time.

#### TERMS

Invoices dated the 1st through the 15th will be due for 2% discount on the \*10th of the following month. Invoices dated the 16th through the 31st will be due for 2% discount on the \*25th of the following month. \*Net immediately thereafter. (Yale retains the right to sell or to decline to sell to any Customer for any reason whatsoever that in its judgment is deemed sufficient.)

It is understood that Yale may impose and charge a finance charge which is the lesser of one and one-half percent (1-1/2%) per month or the highest rate allowed by law on any amount which becomes past due and delinquent. Additionally the Customer shall be responsible for all collection costs, court costs and reasonable attorney's fees (where allowed by law) in connection with the recovery of any delinquent amount.

#### **FREIGHT**

All orders are shipped FOB factory/warehouse, except as expressly provided below. When delivered to the Transportation Company, the Purchaser assumes the risk of loss or damage in transit.

Customer orders with net product value in excess of \$7,000.00 will be shipped prepaid by the Yale carrier of choice to a single destination point in the United States.

Customer orders with net product value less than \$7,000.00 will be shipped prepaid by the Yale carrier of choice and freight and handling charges will be added to the customer's invoice. A minimum freight and handling charge of \$15.00 will be charged on orders with net product value of \$400.00 or less. The minimum freight and handling charge will not apply to orders for only Cut (bitted) keys of any type, Master keys, Master keyed cylinders or padlocks and factory generated bitting lists that do not have any other product types included on the order. Freight on these orders will be charged as the percentage of invoice value.

For orders with net product value greater than \$400.00 and less than \$7,000.00, freight charges will be calculated as a percentage of the net invoice value and will be added to Customer's invoice. The percentage is based on the National U.S. Average On Highway Diesel Fuel Prices as reported by the US Department of Energy in effect at the beginning of each quarter. On the first Monday of each quarter, the new rate will be published on the Yale and Door Security Solutions extranet and will go into effect on the 2nd Monday of the quarter. Please refer to the Yale distributor extranet for the rate chart and information on the current freight charge percentage. The percentage in effect at the time of shipment of the order will be charged. Great Grand Master keys, Grand Master keys, Master keys, Construction Master keys, Control Keys, and Change Keys which are shipped separate from customer order for security reasons, on orders with total net product value in excess of \$7,000.00 will be shipped prepaid by the Yale carrier of choice. If the total order value is less than \$7,000.00, the shipping charges will be added to Customer's invoice.

If a customer provides their own freight account number for the freight charges, Yale will apply a handling fee of \$25.00 to the invoice.

Expedited shipping options – If the customer requests an expedited method of shipment such as "Next Day Air" the charges will be prepaid by Yale and the full rate for the service, as published by the carrier, will be added to the customer's invoice.

Packing – Yale will pack, mark and ship the products according to its standard procedures for shipment, unless the parties agree, in writing, that Yale will comply with any special instructions provided by the customer. Special instructions must be submitted, in writing, at time of order placement. Compliance with special instructions may result in an increased price.

#### MINIMUM ORDER

Minimum order value for complete product is \$250.00 net product value. The minimum order value for parts orders is \$100.00 net product value. In the event that the net product value does not meet the required net minimum, Yale may, at its sole discretion (a) apply a minimum order charge, (b) reject the order or (c) waive the minimum requirement provided that the waiver of the requirement for one order shall not constitute a waiver of the requirement for any future orders.

The following products are exempt from this policy: Cut (bitted) keys of any type, Master keys, Master keyed cylinders or padlocks and factory generated bitting lists.

#### QUOTATIONS

If Yale elects to offer a quote, such quote will be valid until the expiration date on that quote. Complete shipment of the order must be accepted by Purchaser within standard lead times.

The quote number must be referenced on the order. Any invoiced order that has the incorrect discount applied to it and did not have the quote number written on the order will have a service fee of \$100.00 net DEDUCTED from any sales credit issued for the difference in discount.

The quote is null and void if the Purchase Order does not include ALL product lines listed on the quote or if the quantities for any item covered by the quote deviate by 10% or more.

With the issuance and acceptance of a quote for the purchase of products, the Purchaser agrees that products so purchased will not be resold or transferred to any Distributor not authorized by Yale to sell its products. This would be inclusive of branches of the quoted Distributor. Failure to abide by this restriction may result in the Distributor's ineligibility for Quotations, or other actions at Yale discretion.

Yale and its sales representatives reserve the right, in their sole discretion and for any reason, to refuse a Distributor's request to quote a price other than the Yale standard list price and regardless of whether Yale or its sales representatives have previously quoted discounted prices to the Distributor on some or all of its orders.

#### **NON-CATALOGED PRODUCTS**

Products not cataloged or listed in this price book will be considered as special products, and will not be manufactured without prior written approval from Yale

A minimum special handling charge of \$50.00 will be added for non-cataloged product. Any additional labor or material required will be charged accordingly. If products have already been made and/or are located in the shipping room, the 45% reprocessing fee will apply.

Special products require special handling, and therefore standard lead times may not apply. Please consult with your Yale\* Sales Representative for further details.

#### CHANGES/CANCELLATION OF ORDERS

Changes or cancellations to an order will result in a charge of costs for material and labor expenses that have been incurred prior to notification from Customer. Handling charges are billed on Customer's original order. If products have already been made and/or are located in the shipping room, the 45% change/cancellation fee will apply.

All Non-Cataloged Goods may not be changed or cancelled.

### Terms & Conditions



All change requests for goods, other than for the reasons stated above, must be submitted in writing to Customer Service within two (2) business days of receipt of acknowledgment of the order.

#### **FLASH**

- Orders received prior to 1pm EST will ship within 24 hours
- Electrified products Maximum 50 locks per order
- Orders cannot be changed or cancelled due to the promptness of delivery

- Orders received prior to 4:30 EST will ship within 5 working days
- Standard Buying Program discount applies
   Orders can be changed or cancelled within 24 hrs of receipt unless the product is already in the process of being made
   If the product has been made the 45% cancellation fee will apply

   Due to the properties of deliver about our properties and the
- Due to the promptness of delivery changes or cancellations cannot be made if request is received after 24 hrs of receipt of the order without incurring a 45% cancellation fee
- The cancellation charges are billed on the Customer's original order

#### **ADD-ON ORDERS TO QUOTE**

Any new order requesting special pricing to match an existing quote number, which has already been ordered, will be accepted up to sixty (60) days after the acknowledgement of the original order. All add-on orders must reference the original factory order number and the corresponding quote number to receive the quoted pricing discount. Add-on orders for stock will not be accepted.

#### **PACKAGING**

Many items are defined as to Case Lot Packaging or Minimum Order. The Case Lot policy does not apply to hardware to be used on a specific hardware

Orders will be acknowledged and given a scheduled delivery date based on estimated manufacturing lead times. Complete information is required to process all orders. Orders with insufficient information for processing (i.e. door sizes, handing, etc.) may be subject to extended lead times which are relative to the time required in obtaining the necessary information for order processing. Manufacturing lead time will begin once all information is received to process an order. Yale will use reasonable efforts to deliver products as estimated, but makes no guarantees as to delivery dates.

Yale will not be liable for back charges incurred based on availability of product or as a result of delays in delivery caused by insufficient information required to process an order. Yale will not be held responsible for delays in delivery caused by strikes, fires, floods or any other causes beyond our control, including the delivery of material to us. Under no circumstances shall Yale be liable or accountable for consequential damages due to failure of delivery.

#### **CLAIMS**

In the event of Company or Customer error, claims for shortages, pricing errors and/or incorrectly filled orders must be submitted in writing to Customer Service within thirty (30) days from receipt of material.

Any claims for shortages or damage by the Carrier must be made by the Customer directly to the Carrier.

#### INVOICE DEDUCTION

A Yale Sales Representative or Customer Service Representative must be notified of any disputed invoices within sixty (60) days from the date of invoice. Deductions should only be taken for the disputed amount and the balance of the invoice is due and payable within standard payment terms.

#### **RETURNED GOODS**

It is the policy of Yale to not accept returns of any materials that are correctly furnished as per the Distributor's Purchase Order. Return of product due to customer order error or accommodation must be pre-arranged with Yale and approved in writing by Yale Sales Management.

No Returns accepted for the following: Specials, Anything Used, Discountinued, Modified or Damaged Product, Electrical Products, Incomplete Products (e.g. missing keys, levers, roses, etc) or 10B Finished products.

All products returned as "Goodwill" must meet the following criteria to be considered a return:

- Be in original, unmarked and undamaged cartons.

- Be valued in excess of \$250.00 net.
   Shipped and invoiced within the previous 120 days.
   Can't be custom, non-cataloged goods, master-keyed or Yale Quick Ship Product or 10B Finished products.

A MINIMUM reprocessing fee of 45% will be charged. Upon receipt and verification by Yale that the returned merchandise meets the foregoing conditions, a credit will be issued for the original invoice amount less the MINIMUM 45% reprocessing fee.

"Goodwill" products that meet the foregoing criteria may be returned by

- fulfilling the following conditions:

  Send an RGA request in writing to the Yale Sales Representative serving the Purchaser's area.
- Ensure the RGA labels that are sent to Purchaser by Yale are visible on return goods shipment.
- Ensure that the RGA number appears on the return shipment label and is legible.
- Return the authorized merchandise within sixty (60) days from the date of RGA issuance date.
- Return shipments must be freight prepaid to the location specified on the RGA. Yale is not liable for damages to product during shipping.

No credit may be taken or issued prior to RGA approval and receipt of product.

All defective goods within the terms of our limited warranty may be returned for credit or replacement.

#### **TAXES**

Prices do not include any present or future Federal, State, or Local property, license, privilege, sales, use, excise, gross receipts or other like taxes or assessments, which may result from transactions or any services performed in connection herewith.

#### **GOVERNING LAW**

The rights and obligations of the parties shall be governed by the laws of the State of North Carolina, excluding any conflicts of law provisions. The United Nations Convention on Contracts for the International Sale of Goods shall not apply to this Agreement.

#### LIMITED WARRANTY

The Terms and Conditions outlined above are subject to the Yale Limited Warranty, which is included in this Price List and incorporated herein by reference

#### **PRODUCT MODIFICATIONS**

Vale products are not designed or intended for aftermarket modification. The warranty on Yale products becomes void if the product is modified in any way, regardless of whether the modification causes or contributes to any alleged defect. Warranty voiding modifications include, but are not limited to, the industrial to the contribute of the contribute third-Party electrification of non-electric products and/or the installation of non-approved or non-Yale components.

If a Yale product is modified it no longer meets industry certification and quality control standards applicable to the original product and is no longer a genuine Yale product. A modified product may not be sold as a Yale product and no Yale roduct and no Yale roduct and no Yale roduct and no Yale roduct, such as U.L. or ANSI/BHMA marks, may appear anywhere on the modified product or on any packaging, literature, or instructions sold with the modified product.

All original Yale branded packaging and literature carries Yale trademarks and must be destroyed if the original Yale product is modified. Portions of the product that carry a Yale trademark or certification mark must be discarded and/or replaced by the party making the modification. U.L. and other certification testing and marking are also the responsibility of the party making modification. The use of Yale trademarks on modified products constitutes trademark infringement.

#### CYLINDERS FOR COMPETITOR PRODUCTS

Cylinder Service Fee: YALE cylinders or cores for use in non-YALE manufactured locking devices for which YALE has an equivalent, will be assessed an additional Cylinder Service Fee. This fee applies to masterkeyed cylinder only orders, 1 bitted high security cylinders and zero or 1 bitted réstricted cylinder orders.

#### **DELAYED ORDER NOTIFICATIONS (DON'S)**

The orders awaiting a response for a DON will be cancelled if no answer is received from the customer after 5 Days.

### Terms And Conditions



#### **FIRE RATED OPENINGS**

Any retrofit or other field modification to a fire rated opening can potentially impact the fire rating of the opening, and Yale makes no representations or warranties concerning what such impact may be in any specific situation. When retrofitting any portion of an existing fire rated opening, or specifying and installing a new firerated opening, please consult with a code specialist or local code official (Authority Having Jurisdiction) to ensure compliance with all applicable codes and ratings.

#### TRADEMARK USE POLICY: ASSA ABLOY AMERICAS

The following policy ("Policy") of ASSA ABLOY Americas ("ASSA ABLOY"), and all of its affiliated group companies (collectively, the "Group Companies"), applies to the use of certain intellectual property of all such Group Companies, including all trademarks, names, logos, product images, and related information (the "ASSA ABLOY Marks"). ASSA ABLOY Marks are proprietary and critical to the success of ASSA ABLOY and the Group Companies, and may only be used in strict compliance with this Policy.

This Policy covers any person or entity reselling any product of any Group Company with the consent of such Group Company (each, an "Approved Reseller"). Each Approved Reseller has a non-exclusive right to use certain of the ASSA ABLOY Marks relating to any of the Group Companies for which it is an Approved Reseller, subject to the following conditions:

- (1) Approved Reseller's use of ASSA ABLOY Marks must be truthful, fair, and not misleading;
- (2) Approved Reseller's advertising must clearly indicate that it is advertising of the Approved Reseller, and is not advertising of ASSA ABLOY;
- (3) Approved Reseller may not use any ASSA ABLOY Marks as part of or in connection with a domain name;
- (4) Approved Reseller's advertising must not imply or suggest an association between the Approved Reseller and ASSA ABLOY other than that of buyer and seller;
- (5) Approved Reseller's use of ASSA ABLOY Marks must be a positive representation of ASSA ABLOY, the Group Companies, and their products;
- (6) Approved Reseller's trade name must be more predominant on Approved Reseller's advertising than the ASSA ABLOY Marks;
- (7) Approved Reseller's use of ASSA ABLOY Marks must include the trademark symbol ® or TM, as appropriate, along with the following trademark legend printed in legible text on the Web page or document containing ASSA ABLOY Marks:
  - "[describe ASSA ABLOY Marks] are trademarks or registered trademarks of ASSA ABLOY, Inc. or one of its affiliates in the United States and other countries.";
- (8) Approved Reseller must not make modifications of any ASSA ABLOY Marks; and
- (9) Approved Reseller may use only ASSA ABLOY Marks associated with the Group Companies for which it is an Approved Reseller (e.g., an Approved Reseller that sells Group Company X products but not Group Company Y products may use Group Company X trademarks in connection with its sale of Group Company X products, but may not use Group Company Y trademarks).
  - ASSA ABLOY reserves the right to review Approved Reseller's usage of ASSA ABLOY Marks at any time and may:

- (a) require changes to the use of ASSA ABLOY Marks at any time in its sole discretion, which changes must be implemented within 30 days of written notice to Approved Reseller:
- (b) condition the use of ASSA ABLOY Marks on ASSA ABLOY's prior approval of such use, which approval may be withheld in its sole discretion;
- (c) revoke permission to use ASSA ABLOY Marks at any time for any or no reason upon 30 days prior written notice to Approved Reseller; and
- (d) revoke permission to use ASSA ABLOY Marks immediately upon notice to Approved Reseller in the event Approved Reseller is in violation of this Policy, or of any other agreement with ASSA ABLOY or any Group Company.

Approved Reseller's right to use ASSA ABLOY Marks in no way conveys to Approved Reseller any proprietary or economic interest in any ASSA ABLOY Marks.

Use of ASSA ABLOY Marks in violation of this Policy may result in severe civil and criminal liabilities. ASSA ABLOY will vigorously enforce this Policy by seeking all appropriate legal remedies, including, but not limited to, pecuniary damages and injunctive relief.

#### **TECHNICAL INFORMATION AND ADVICE**

(a) All designs, data, and specifications provided by Company are proprietary and will not be disclosed or reused by Customer without the prior written consent of Company; (b) Company assumes no obligation or liability for any advice given by Company, the results obtained, or damages incurred, and all such advice is given and accepted at Customer's risk.

For Terms & Conditions and Warranty information pertaining to product sales in Canada, please visit www.assaabloy.ca/terms.

## Limited Warranty



Yale Security, Inc. (the "Company") warrants that its products sold under the Yale\* trade name in the United States of America & Canada are free from defects in work-manship and materials under normal use and service.

This warranty does not cover defects or damage arising from improper installation, lack of or improper maintenance, improper storage, shipping and handling, corrosion, erosion, ordinary wear and tear, misuse, abuse, accident, unauthorized service, or use with unauthorized non-Yale products or parts. This warranty is void if any modification is

#### Locks

| 8800 series mortise locks                         | 10 years |
|---|----------|
| 8800 electrified series mortise locks             | 2 years  |
| 5400CK series cylindrical knob locks              | 10 years |
| 5400LN series cylindrical lever locks             | 7 years  |
| 5400LN electrified series cylindrical lever locks | 2 years  |
| 5300LN series cylindrical lever locks             | 5 years  |
| 5300LN electrified series cylindrical lever locks | 1 year   |
| 4600YC series cylindrical knob locks              | 3 years  |
| 4600LN series cylindrical lever locks             | 3 years  |
| 4700LN series cylindrical lever locks             | 5 years  |
| 4700LN electrified series cylindrical lever locks | 1 year   |
| 6400LN series monolock/retrofit                   | 7 years  |
| nexTouch® NTB, NTM, NTT                           | 3 years  |
| Competitor Indicator Kits                         | 2 years  |
| All other locksets                                | 1 year   |

#### Other

| Yale® KeyMark® keys     | Lifetime |
|-------------------------|----------|
| All other Yale products | 1 year   |

#### Electromechanical:

All components of electromagnetic products are covered by a limited warranty period of one year after invoice date thereof of the original purchaser from us.

#### **Keying Systems:**

All bittings shall be originated or authorized by the Yale Key Systems Department to be compatible with one another in a specific type of cylinder (conventional, patented, security, high security, interchangeable core) and within a particular keying system.

#### Warranty for Cylinders Factory or Field Combinated:

Cylinders shall be periodically lubricated depending on environmental conditions. Dry graphite, molybdenum disulfide or Polylube  $^{\text{TM}}$  are recommended. Petroleum based liquid lubricants should only be used in cylinders in harsh or corrosive environments and should not be mixed with dry lubricants. Cylinder and/or core warranty will be voided if used in non-Yale locking devices.

#### **Warranty for Cylinders Field Combinated:**

- Keys shall be cut to the Yale key bitting specifications required for the particular keyway and depth system.
- 2. All pin lengths shall be selected according to prevailing factory standards
- 3. Original Yale cylinders and cylinder components, including pin tumblers and key blanks, shall be used. We reserve the right to void the warranty if we deem that a malfunction is a result of non-original components which do not conform to Yale standards.

made to the product, regardless of whether the modification causes or contributes to the alleged defect. All modifications are made at the risk of the party making the modification.

The only liability of the Company in tort or contract whether under this warranty or otherwise shall be limited to the repair or replacement of any product or component part which shall prove defective as covered by this warranty, within the stated time frame listed below, after delivery to the original purchaser.

#### **Exit Devices and Trims**

| 1500 series exit devices                | 1 year   |
|---|----------|
| 1800 series exit devices                | 3 years  |
| 2100 series exit devices                | 3 years  |
| 6000 series exit devices                | 10 years |
| 7000 series exit devices                | 5 years  |
| Electrified exit devices                | 2 years  |
| 600F series exit device trims           | 5 years  |
| 580F and 540F series exit device trims  | 3 years  |
| 690F and 691F exit device trims         | 2 years  |
| 440F series exit device trims           | 2 years  |
| All other exit device and trim products | 1 year   |

#### **Door Controls**

| 4400, 3000 and 51 series closers   | 30 years |
|------------------------------------|----------|
| 1100, YDC200 series closers        | 5 years  |
| 5800, 2700 and 1900 series closers | 10 years |
| All other door controls            | 10 years |

#### Finishes

| PVD (Discontinued January 2012) | Lifetime |
|---------------------------------|----------|
| All other finishes              | 1 year   |

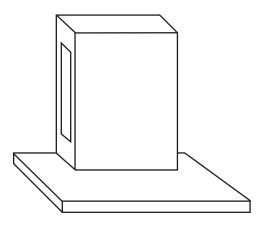
#### **General Procedure**

Product repair or replacement, or associated charges, will not be accepted under this warranty unless prior authorization from Yale has been given. Upon receipt of products returned for repair or replacement, we will determine whether products qualify for repair or replacement under this warranty. If they do not, we will obtain authorization prior to proceeding. We have no liability to pay any costs of repair performed by anyone other than qualified personnel authorized by Yale prior to the work being done.

The Company will not pay for the cost of repair performed other than in accordance with this warranty. Written notice of a product or component part believed to be defective as covered by this warranty should be sent to Yale Security, Inc., 225 Episcopal Road, Berlin, Connecticut 06037-4004, and should include your name and address, an identification of the product or component part and a brief description of the defect. Upon receipt of such notice, the Company will inform you where to ship such product or component part, shipping charges prepaid for examination and, in the event such examination reveals a defect covered by this warranty, the product will be repaired or replaced. The Company reserves the right to replace discontinued product with an equivalent product as deemed by the Company.

THIS WARRANTY IS IN LIEU OF ALL OTHER EXPRESS WARRANTIES. TO THE EXTENT PERMITTED BY LAW, ALL IMPLIED WARRANTIES ARE LIMITED TO THE DURATION OF THIS WARRANTY. YALE SECURITY, INC. SHALL NOT BE LIABLE FOR ANY INCIDENTAL OR CONSEQUENTIAL DAMAGES. SOME STATES DO NOT ALLOW LIMITATIONS ON HOW LONG AN IMPLIED WARRANTY LASTS OR THE EXCLUSION OR LIMITATION OF INCIDENTAL OR CONSEQUENTIAL DAMAGES, SO THE ABOVE LIMITATION OR EXCLUSIONS MAY NOT APPLY TO YOU. THIS WARRANTY GIVES YOU SPECIFIC LEGAL RIGHTS, AND YOU MAY ALSO HAVE OTHER RIGHTS WHICH VARY FROM STATE TO STATE.

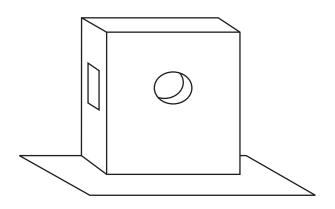




#### #202 10" WIDE MORTISE LEVER HANDLE

Oak Finish 13-0202-9002-999

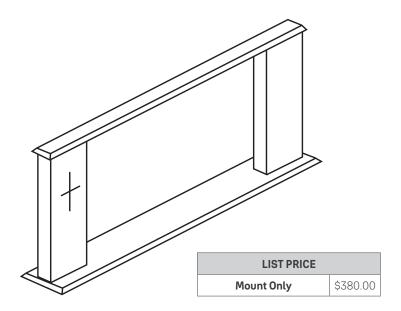
| LIST PRICE |          |
|------------|----------|
| Mount Only | \$210.00 |



#### #112 CYLINDRICAL FOR 5400LN/5300LN

2-3/4" or 2-3/8" Backset Oak Finish 13-5400-0001-999

| LIST PRICE |          |
|------------|----------|
| Mount Only | \$119.00 |

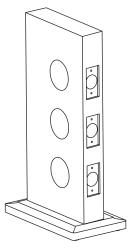


| PART NUMBER      | MODEL NUMBER | FOR DEVICE       |
|------------------|--------------|------------------|
| 60-7000-9380-999 | 380*         | 7100 X Exit Only |
| 60-7000-9381-999 | 381*         | 7100 X 626F      |
| 60-7000-9382-999 | 382*         | 7100 X 633F      |
| 60-7000-9383-999 | 383          | 7130 X Exit Only |
| 60-7000-9384-999 | 384          | 7130 X 656F      |
| 60-7000-9385-999 | 385          | 7130 X 673F      |
| 60-7000-9386-999 | 386*         | 7110 X Exit Only |
| 60-7000-9387-999 | 387*         | 7110 X 626F      |
| 60-7000-9388-999 | 388*         | 7110 X 633F      |

<sup>\*</sup>Can also be used for 6000, 2100 or 1800 series devices.

## Display Mounts (Continued)

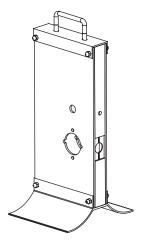




**DEADBOLT MOUNT** 

Shows 3 deadbolts Oak Finish 13-0118-9005

| LIST PRICE |          |
|------------|----------|
| Mount Only | \$526.00 |



nexTouch®

Cylindrical for NTB600 Series Plexi/Steel 022234

| LIST PRICE |          |  |
|------------|----------|--|
| Mount Only | \$455.00 |  |

#### YALE® FINISH SAMPLES

| PART NUMBER | LIST PRICE |
|-------------|------------|
| 009992      | \$345.00   |



## Key Systems Security Policy



The purpose of this security policy is to enforce our policies concerning high security, security and protected keyway product, as well as master key system information. The purpose for the establishment of any security system is to provide an increased level of protection for the Facility owner.

No master key system information or security related product is to be given or sold to anyone other than the Facility owner through written correspondence. Verification must be submitted (fax copy will be acceptable) to Key Systems Administration. The verification must be on the Facility's letterhead and signed by a Facility authorized systems administrator. Key Systems Administration does not maintain "Letters of Authorization" on file. Each order must be accompanied by proper authorization.

Only after the authorization has been verified will the order be processed for production.

#### This security policy refers to the following:

- Bitting information (even one bitting, absolutely no top-level master keys)
- Bitting lists (all formats; i.e., hard copy, disc)
- High Security systems
- Security cylinder systems

No orders are to be processed through Key Systems Administration without proper authorization.

Only orders with appropriate authorization attached will be given priority.

Requests for Systems information without proper authorization from the owner will be denied.

Requests for information regarding the purchase of any systems support products as listed above will be referred to the local authorized sales agency.

## Key Systems Administration

#### **CUSTOMER BITTINGS AND SAMPLE KEYS:**

(MASTER KEYING OR CMK CHARGES NOT INCLUDED)

| PRODUCT DESCRIPTION               | LIST PRICE |         |
|-----------------------------------|------------|---------|
| Customer Bittings and Sample Keys | ADD        | \$16.00 |

**NOTE:** All cylinders requested to be keyed to combinations not supplied by Yale will be subject to this charge. Yale releases all liabilities to systems generated by customer-supplied bittings and/or sample keys that are supplied by others. Purchase orders with customer-supplied bittings or sample keys not meeting Yale's specifications will be processed "0" bitted in the specified keyway.

#### **CROSS KEYING: (NO CHARGE)**

**Disclaimer:** Yale reserves the right to release total liability of any factory-generated master key system which incorporates cross keying, both controlled and uncontrolled. A master key system incorporating cross keying yields less security and jeopardizes system expansion.

**Controlled Cross Keying:** A condition in which two or more different keys of the same level of keying and under the same higher level key(s) operate one cylinder by design; e.g., XAA1 operated by AA2.

**Uncontrolled Cross Keying:** A condition in which two or more different keys under different higher level keys operate one cylinder by design; e.g., XAA1 operated by AB, AB1.

## Key Systems Administration



#### **HOTEL LOCKS/CYLINDERS**

When ordering a factory-keyed system that includes hotel function locks that are to be operated by the GMK, MK and change keys, all cylinders in the system have to be 7-Pin length with 7-Pin keys.

#### **BITTING LISTS**

To protect the security of keying systems, bitting lists will only be sent to the end user or his designated agent, via Certified Mail Return Receipt Requested or UPS AOD. Copies will not be transmitted via fax. The complete name and address where the bitting list is to be sent must be indicated on the letter of authorization and on the purchase order.

| # Bittings | Paper  | Disc    | Simple K | Key Wizard | Paper<br>Price | Disc<br>Price   | Simple K/<br>Key Wizard<br>Price |
|------------|--------|---------|----------|------------|----------------|-----------------|----------------------------------|
| 1-50       | KC1-YL | KCD1-YL | DLSK1-YL | DLKW1-YL   | \$451.00       | \$295.00        | \$373.00                         |
| 51-200     | KC2-YL | KCD2-YL | DLSK2-YL | DLKW2-YL   | \$607.00       | \$451.00        | \$529.00                         |
| 201-1000   | KC3-YL | KCD3-YL | DLSK3-YL | DLKW3-YL   | \$761.00       | \$605.00        | \$683.00                         |
| 1001-3000  | KC4-YL | KCD4-YL | DLSK4-YL | DLKW4-YL   | \$918.00       | \$762.00        | \$840.00                         |
| 3001-6000  | KC5-YL | KCD5-YL | DLSK5-YL | DLKW5-YL   | \$1,040.00     | \$884.00        | \$962.00                         |
| 6001-9000  | KC6-YL | KCD6-YL | DLSK6-YL | DLKW6-YL   | \$1,481.00     | \$1,325.00      | \$1,403.00                       |
| Over 9000  | KC7-YL | KCD7-YL | DLSK7-YL | DLKW7-YL   |                | Consult Factory |                                  |

<sup>\*</sup>Lead times may vary; consult Key Systems Administration

**NOTE:** Bitting Lists requested for keysets ordered with factory keyed product for either a new or existing system will be provided at no charge, except for SimpleK DLSK1 thru DLSK7 & Key Wizard DLKW1 thru DLKW7. For existing system, pricing above will apply, for new system, see Key Management section below.

- Additional Bittings or P.O.'s for Bitting Lists Only EXISTING MASTER KEY GROUPS
   Up to 10 total for keysets tied to existing master key groups will be provided at no charge 11 or more bittings will be charged per above chart
- Additional Bittings or P.O.'s for Bitting Lists Only NEW MASTER KEY GROUPS
   Regardless of the quantity being requested, will be charged per above chart

These prices are for a hierarchial Master Key system with no cross-keying of selected keys. For special requirements or for systems prior to 1999, consult Key Systems Administration for a quote.

Yale releases all liabilities for cylinders not pinned to factory master key systems.

Yale is not liable for cylinders pinned incorrectly in the field.

## Key Management

**SimpleK:** Special online ordering procedures accessible via the ASSA ABLOY Door Security Solutions Extranet (www.assaabloydss.com) – contact customer service for more information.

| SimpleK - Standard Edition |   |            |  |  |
|----------------------------|---|------------|--|--|
| Catalog #                  | Description                                       | Price      |  |  |
| SMK040-30                  | Primary License (3 users)                         | \$3,279.00 |  |  |
| SMK040-31                  | Updates & Support Plan on Primary License, 1 year | \$585.00   |  |  |

| SimpleK – Professional Edition |  |            |  |  |
|--------------------------------|--|------------|--|--|
| Catalog #                      | Description  | Price      |  |  |
| SMK042-30                      | Primary License (3 users)  | \$3,862.00 |  |  |
| SMK042-32                      | Additional license   | \$510.00   |  |  |
| SMK042-35                      | Updates & Support Plan on Primary License, 1 year                    | \$877.00   |  |  |
| SMK042-33                      | Updates & Support Plan on Additional License, 1 year (per Add. Lic.) | \$146.00   |  |  |

| Add-On Modules |                     |            |  |  |
|----------------|---------------------|------------|--|--|
| Catalog #      | Description         | Price      |  |  |
| SMK032-31      | Item Tracking       | \$1,384.00 |  |  |
| SMK032-33      | Web Interface       | \$1,823.00 |  |  |
| SMK032-35      | Room Management     | \$875.00   |  |  |
| SMK032-37      | Mobile Applications | \$1,239.00 |  |  |

## Keying Charges And Keys



#### **KEYING CHARGES:**

| PRODUCT DESCRIPTION   | LIST PRICE |         |
|---|------------|---------|
| Masterkeying, Grand Masterkeying, Great Grand Masterkeying (all cylinders except security cylinders and IC cores)                                   | ADD        | \$16.00 |
| MK, GMK, GGMK for 5000, U5000 Series Security Cylinders   | ADD        | \$0.00  |
| MK, GMK, GGMK for 1210, 1220, 1210H, or A600 IC Cores   | ADD        | \$0.00  |
| Cylinder or Lock Operated by Two or More Keys Not MK or GMK   | ADD        | \$16.00 |
| Customer Bittings and Sample Keys   | ADD        | \$16.00 |
| Construction Masterkeying suffix CMK or CGMK (in addition to masterkeying charges)  NOTE: Not available with 5000, U5000 Series Security Cylinders. | ADD        | \$16.00 |
| 7-Pin Cylinders, Locksets, Deadlocks (add to each cylinder)   | ADD        | \$2.00  |

#### **KEYS:**

| PRODUCT DESCRIPTION   | LIST PRICE |
|---|------------|
| MASTER KEYS, CONSTRUCTION MASTER KEYS, CONTROL KEYS:  |            |
| Standard Bow All Keys (except Security Keys) Add Change Break Out Key   | \$14.80    |
| "A" or "F" Bow All Keys (except Security Keys) Add Change Break Out Key   | \$15.10    |
| Security Keys (see page 39)   | \$18.70    |
| Extra Standard Bow Change Keys ordered with cylinder/lockset<br>Change Keys/Cut Keys ordered separately priced on page 29   | \$4.90     |
| Extra "A" or "F" Bow Change Keys ordered with cylinder/lockset<br>Change Keys/Cut Keys ordered separately priced on page 29 | \$5.20     |
| For keys packed separately (Indicate appropriate "ship to" address on keying cover sheet) per cylinder charge               | \$4.00     |

**NOTE:** Two cut change keys are standard per lockset/cylinder. Keyblanks cannot be substituted for cut keys. Cylinders pinned directly to GMK or MK level keys do not include two cut keys. MK and GMK keys are ordered as a separate item.

## Stamping Charges



#### **STAMPING:**

| Description   | List Price |
|---|------------|
| Stamping letters or numbers on cylinder or padlock body (PDSTMP)  | \$4.00     |
| Stamping letters or numbers on keybows in lieu of keyset symbols or bittings (max. 8 characters)                      | No Charge  |
| Stamping letters or numbers on keybows in addition to keyset symbols or bittings (max. 8 characters) (per key) (VASK) | \$4.00     |
| Stamping letters or numbers on keyblanks (max. 8 characters) (per key) (VASK)   |            |
| Special stamping on keybows - "Do Not Duplicate", "US Property - Do Not Duplicate"                                    | No Charge  |
| Special stamping on keybows with custom or existing die stamp (per key)   | \$4.00     |
| New custom die stamp - one time charge  | \$1,125.00 |

#### **VISUAL KEY CONTROL:**

| Description  | List Price |           |
|--|------------|-----------|
| VKCO - No stamping except keyway designation (keys will be tagged) | ADD        | \$5.20    |
| VKC1 - Keys only   |            | No Charge |
| VKC2 - Cylinder and keys*  | ADD        | \$8.00    |
| VKC3 - Cylinders only*   | ADD        | \$8.00    |

**NOTE:** See page 7 for code definitions and examples

#### **CONCEALED KEY CONTROL:**

| Description                    | List Price |        |
|--------------------------------|------------|--------|
| CKC2 - Cylinders with VKC Keys | ADD        | \$8.00 |
| CKC3 - Cylinders only*         | ADD        | \$8.00 |

<sup>\*</sup>Not available for Yale® KeyMark®, security and high security cylinders.

**NOTE:** See page 7 for code definitions and examples.



#### **LEGEND:**

**STOCK SECTION:** Includes PARA/EIR

**SINGLE SECTION:** Includes G, S, T Single Series Sections. (GA, GB, GC, GD, GF, GG, GH, SA, SB, SC, SD, SE, SF, SG, SH, TA, TB, TC, TD, TE, TF, TG, TH)

**MULTIPLEX SECTIONS:** Includes any combination of G, S, T Series Sections. (GST, GMK, GAH, GBG, GCE, GDF, SMK, SAH, SBG, SCE, SDF, TMK, TAH, TBG, TCE, TDF)

**RESTRICTED SECTIONS:** Includes K, L, P, V, Y, Z Series Sections.

#### KEY BLANKS: .51 PIN TUMBLER

| Model#        | Old<br>List Number | Stock<br>Section | Single<br>Section | Multiplex<br>Sections | Restricted Sections |        |
|---------------|--------------------|------------------|-------------------|-----------------------|---------------------|--------|
| RN8           | 8 N.S.             | \$2.88           | \$2.88            |                       |                     |        |
| RN11          | 11 N.S.            | ې <u>۷</u> .00   | \$2.88            |                       | 67.00               | \$7.48 |
| RN117 (7 Pin) | 117                | \$5.00           |                   | \$1.00                | \$1.40              |        |
| RN411         | 411F               | \$5.00           | \$6.70            |                       |                     |        |
| FN411         |                    | \$5.30           | \$7.00            | \$7.30                | \$7.78              |        |
| FN411S        | 411FS              | Ş5.3U            | \$1.00            | \$1.50                | \$1.18              |        |

**NOTE:** All standard key blanks in the above section are sold in multiples of 50 pieces only.

#### **CUT KEYS:**

| Model#        | Old<br>List Number          | Stock<br>Section | Single<br>Section | Multiplex<br>Sections | Restricted<br>Sections |         |
|---------------|-----------------------------|------------------|-------------------|-----------------------|------------------------|---------|
| RN8           | 8 N.S.                      | 01/ 0/           | 617.07            |                       |                        |         |
| RN11          | 11 N.S.                     | \$16.06          | \$16.06           | 61/ F/                | 617.07                 |         |
| RN117 (7 Pin) | 117                         | 617.07           | δ1/ F/            | \$16.56               | \$16.56                | \$16.96 |
| RN411         | 411F                        | \$10.06          | \$16.56           | \$16.06 \$16.56       |                        |         |
| FN411         |                             | 61/7/            | 614.04            | 617.07                | \$17.26                |         |
| FN411S        | 411FS                       | \$16.36          | \$16.86           | \$16.86               | \$17.26                |         |
| Note:         | For "A" or "F" Bows per key |                  |                   | ADD                   | \$0.30                 |         |

**NOTE:** Security systems typically use the "A" key bow, although conventional systems blanks. All orders for security key blanks must be specific and reference the master key systems registry numbers, if existing. All orders for security key blanks must also be accompanied by proper authorization. See page 39 for security key blank prices.

## Control Key Blanks

| Model# | Product Description                                    | List Price |
|--------|--|------------|
| FN117C | For 1210 Core "0" Bitted 6-Pin with #1 7th cut         | \$12.92    |
| FN118C | For 1220, 1210H Cores "0" Bitted 7-Pin with #1 8th cut | \$12.92    |

NOTE: Bows of control key blanks are stamped "CONTROL."

## Competitor Keyways

**KEYWAYS AVAILABLE:** Best® = A, B, C, D, E, F, G, H, J, K, L and M

Schlage° = C

| Model# | Product Description                           | List Price |
|--------|---|------------|
| BN67   | 6/7-Pin Keyblanks for Best®. Specify Keyway.  | \$3.06     |
| SC11   | 6-Pin Keyblanks for Schlage®. Specify Keyway. | \$3.06     |

## Key Blanks



#### .51 PIN TUMBLER

| M | NODEL# | OLD LIST NUMBER            | STOCK SECTION | SINGLE SECTION | MULTIPLEX SECTIONS |
|---|--------|----------------------------|---------------|----------------|--------------------|
|   | RN9    | 9, 9 1/2-109, 109 1/2 N.S. | \$3.16        | \$3.46         | \$5.20             |

#### **EMERGENCY KEYS**

| MODEL#                              | STOCK SECTION |
|-------------------------------------|---------------|
| E503 (used for cylindrical locks)   |               |
| E203 (used for mortise locks)       | \$3.94        |
| E502 (used for D291/D292 deadbolts) |               |

### Construction Core Programs



#### **CONSTRUCTION CORES:**

#### PROGRAM A: LARGE FORMAT INTERCHANGEABLE CORES

**ALL** locksets and cylinders ordered with large format interchangeable temporary cores will be provided with keyed alike standard 1210 or 1220 temporary cores.

| PRODUCT DESCRIPTION       | LIST PRICE |         |
|---------------------------|------------|---------|
| 1210 6-Pin Temporary Core | ADD        | \$83.00 |
| 1220 7-Pin Temporary Core | ADD        | \$85.00 |

When ordering locksets to be used with Yale° KeyMark° permanent cores, use the following cylinder designations (no full cylinder deduct with the Added to Lock price):

| ТҮРЕ            | MODEL NUMBER* | ADDED TO LOCK | ORDERED SEPARATELY |
|-----------------|---------------|---------------|--------------------|
| Mortise x 6-Pin | K825 x CT6LL  | \$83.00       | \$187.00           |
| Mortise x 7-Pin | K825 x CT7LL  | \$85.00       | \$189.00           |
| Rim x 6-Pin     | K845 x CT6LL  | \$83.00       | \$187.00           |
| Rim x 7-Pin     | K845 x CT7LL  | \$85.00       | \$189.00           |

<sup>\*</sup>Note: These LFIC cylinders are not discounted with the product.

#### PROGRAM B: SMALL FORMAT INTERCHANGEABLE CORES

#### Option 1 - Disposable SFIC (K925)

All locksets and cylinders will be provided with disposable thumbturn type cores. No keys are required. These cores are disposable and cannot be returned.

| PRODUCT DESCRIPTION   | ADDED TO LOCK                     | ORDERED SEPARATELY |
|---|-----------------------------------|--------------------|
| Mortise/Rim - order K625/K645 x CT6SD for 6-Pin and CT7SD for 7-Pin | 6SD for 6-Pin and CT7SD for 7-Pin |                    |
| Mortise Tapered - order K635 x CT6SD for 6-Pin and CT7SD for 7-Pin  | \$0.00                            | \$107.00           |
| Cylindrical - order K925 x CT6SD for 6-Pin and CT7SD for 7-Pin      |                                   | See Below          |

#### Option 2 - Lockable SFIC (K926)

All locksets and cylinders will be provided with keyed alike standard SFIC cores that are unrelated to the permanent master key system. Temporary operating and control keys are required; quantities must be specified. At the completion of the construction phase, these temporary cores may be returned.

| PRODUCT DESCRIPTION  | ADDED TO LOCK | ORDERED SEPARATELY |
|--|---------------|--------------------|
| Mortise/Rim - order K625/K645 x CT6SL for 6-Pin or CT7SL for 7-Pin |               | \$146.00           |
| Mortise Tapered - order K635 x CT6SL for 6-Pin or CT7SL for 7-Pin  | \$42.00       | \$149.00           |
| Cylindrical - order K926 x CT6SL for 6-Pin or 7-Pin                |               | See Below          |

#### PROGRAM C: SFIC PRODUCTS ORDERED SEPARATELY.

| PRODUCT DESCRIPTION   | LIST PRICE |         |
|---|------------|---------|
| K925 Disposable Cores (for 6- or 7-Pin) - order in multiples of ten | EACH       | \$6.80  |
| K926 (for 6- or 7-Pin) Lockable Cores - order in multiples of ten   | EACH       | \$42.00 |

**CUT KEYS:** Specify the required number of change keys and control keys on the order. Two control keys are provided at no charge. Two change keys are provided at no charge for the first 20 units ordered. One additional change key is provided for every 10 additional units at no charge. Additional keys will be invoiced at control key price.

**PERMANENT CORES:** Use a separate purchase order or line item to order the permanent cores. Permanent cores will be discounted the same as the product in which the core will be used if the order is marked with the correct number of cores for each product series, original factory order number, and the Competitive Price Quotation number. Product discounts do not apply to Yale\* KeyMark\*

**RETURN TEMP. CORES:** Contact your Customer Service Representative for a Return Goods Authorization. Provide the factory order number and the year of the original order. Credit will be issued for all cores returned in good operating condition; credit is based on the net price after discount on the construction core at the time of the original order.

## Standard Fixed Core Cylinders



### FIXED CORE COMPONENT/CYLINDRICAL LOCK & EXIT TRIM CYLINDERS:

| MODEL#   | NO. OF<br>PINS | APPLICATIONS   | 606/626/BSP<br>FINISHES |
|--|----------------|--|-------------------------|
| CONVENTIONAL   | KEYWAY         | S  |                         |
| 1801   | 6              | Standard for 5300^ & 5400^ series knob locks and 540F series trim  | \$90.00                 |
| 1801A  | 7              | Standard for 5400^ series knob locks and 540F series trim  | \$92.00                 |
| 1802   | 6              | Standard for 5400LN, 6400LN & inTouch*^ series lever locks and 440F, 540F & 580F series trims Optional for 4700LN and 5300LNseries lever locks | \$90.00                 |
| 1802A  | 7              | Standard for 5400LN & 6400LN series lever locks and 540F & 580F series trims   | \$92.00                 |
| 1802L  | 6              | Standard for 5300LN series locks used with 2"-2-1/4" thick doors   | \$90.00                 |
| 1802S  | 6              | Standard for 5417LN & 6417LN function inside lever locks   | \$90.00                 |
| 1805   | 6              | Standard for 4600YC & 4700^ series knob locks  | \$77.00                 |
| 1806   | 6              | Standard for 4600LN series lever locks   | \$11.00                 |
| 1812   | 6              | Standard for 4300^, 4300LN & 4800LN^ series knob/lever locks   |                         |
| 1803-54L   | 6              | Standard for Corbin Russwin CL3100 (YC) & Sargent 11 Line (YC-) series lever locks. Optional for 4300LN, 4600LN & 4800LN^ series lever locks.  | \$90.00                 |
| 1803A-54L  | 7              | Standard for Corbin Russwin CL3100 (YC7), Sargent 11 Line (YC-7P-) series lever locks  | \$92.00                 |
| 1803-54K   | 6              | Standard for 5400CK series knob locks and YH Collection lever locks  |                         |
|  | ,              | Standard for nexTouch® cylindrical series lever locks  |                         |
| 1803-53L   | 6              | Optional for inTouch® series lever locks   |                         |
| 1803-47L   | 6              | Standard for 4700LN and 5300LN series lever locks Optional for 440F series exit device trim  |                         |
| 1803-46K   | 6              | Optional for 4600YC series knob locks  | \$90.00                 |
| 1803-46L   | 6              | Standard for Corbin Russwin CLX3300 (YC) & SARGENT 10X Line (YC-) series cylindrical locks, mechanical functions, 1-3/8" – 2" doors.           |                         |
| 1803-46LL  | 6              | Standard for Corbin Russwin CLX3300 (YC) & SARGENT 10X Line (YC-) series cylindrical locks, mechanical functions, 2-1/4" doors.                |                         |
| Standard for Corbin Russwin CLX3300 (YC7) & SARGENT 10X Line (YC-7P-) series cylindrical locks, mechanical functions, 1-3/8" – 2" doors. |                |  |                         |
| 1803A-46LL   | 7              | Standard for Corbin Russwin CLX3300 (YC7) & SARGENT 10X Line (YC-7P-) series cylindrical locks, mechanical functions, 2-1/4" doors.            | \$92.00                 |
| 1803-46E   | 6              | Standard for Corbin Russwin CLX3300 (YC) & SARGENT 10X Line (YC-) series cylindrical locks, electrified functions, 1-3/8" – 2" doors.          | ***                     |
| 1803-46LE  | 6              | Standard for Corbin Russwin CLX3300 (YC) & SARGENT 10X Line (YC-) series cylindrical locks, electrified functions, 2-1/4" doors.               | \$90.00                 |
| 1803A-46E  | 7              | Standard for Corbin Russwin CLX3300 (YC7) & SARGENT 10X Line (YC-7P-) series cylindrical locks, electrified functions, 1-3/8" – 2" doors.      | ***                     |
| 1803A-46LE   | 7              | Standard for Corbin Russwin CLX3300 (YC7) & SARGENT 10X Line (YC-7P-) series cylindrical locks, electrified functions, 2-1/4" doors.           | \$92.00                 |
| THER MANUFA  | ACTURERS       |  | 606/626<br>FINISHES     |
| 2801   | 6              | Schlage* "C" keyway for 5300^ & 5400^ series locks and 540F series trim  |                         |
| 2802   | 6              | Schlage® "C" keyway for 5300LN, 5400LN, 6400LN & inTouch® series lever locks and 440F, 540F & 580F series trims                                | \$90.00                 |
| 2805   | 6              | Schlage® "C" keyway for 4600YC & 4700^ series knob locks   | 677.00                  |
| 2806   | 6              | Schlage® "C" keyway for 4600LN series lever locks  | \$77.00                 |
| 2812   | 6              | Schlage® "C" keyway for 4300^, 4300LN & 4800LN^ series knob/lever locks  |                         |
| 2803-54L   | 6              | Optional for Corbin Russwin CL3100 (YC) & Sargent 11 Line (YC-) series lever locks. Optional for 4300LN, 4600LN & 4800LN^ series lever locks.  |                         |
| 2803-54K   | 6              | Schlage® "C" keyway for 5400CK series knob locks and YH Collection lever locks   |                         |
| 2803-53L   | 6              | Schlage® "C" keyway for nexTouch® cylindrical series lever locks Optional for inTouch® series lever locks                                      | \$90.00                 |
| 2803-47L   | 6              | Standard for 4700LN and 5300LN series lever locks Optional for 440F series exit device trim  |                         |
| 2803-46K   | 6              | Optional for 4600YC series knob locks  |                         |
| 2803-46L   | 6              | Optional for Corbin Russwin CLX3300 (YC) & SARGENT 10X Line (YC-) series cylindrical locks, mechanical functions. 1-3/8" – 2" doors.           |                         |

Note: Cylinder plugs will be supplied in 606, 626, or BSP. Cylinder plugs with other manufacturers' keyways will be supplied in 606 or 626 only. Schlage\* C – Available Keyed Random or O-Bitted

Other Manuf keyway – Available Keyed Random only, specify keyway Sargent LA, Schlage® E, Corbin Russwin L4, Corbin 60, Russwin D1 ^Lockset series obsolete

## Miscellaneous Cylinders



#### FIXED CORE COMPONENT/CYLINDRICAL LOCK & EXIT TRIM CYLINDERS (CONT.):

| MODEL#      | NO. OF<br>PINS | APPLICATIONS  | 606/626<br>FINISHES |
|-------------|----------------|---|---------------------|
| OTHER MANUF | ACTURERS       | KEYWAYS (CONT.)   |                     |
| 3804        | 6              | Other manufacturer's keyway for 4700LN, 5300LN, 5400LN, 6400LN & inTouch® series lever locks and 440F, 540F & 580F series trims               | \$113.00            |
| 3805        | 6              | Other manufacturer's keyway for 4700^ series knob locks   |                     |
| 3806        | 6              | Other manufacturer's keyway for 4600YC & 4600LN series knob/lever locks   | \$100.00            |
| 3803-54L    | 6              | Optional for Corbin Russwin CL3100 (YC) & Sargent 11 Line (YC-) series lever locks. Optional for 4300LN, 4600LN & 4800LN^ series lever locks. |                     |
| 3803-54K    | 6              | Other manufacturer's keyway for 5400CK series knob locks and YH Collection lever locks  |                     |
| 3803-53L    | 6              | Other manufacturer's keyway for nexTouch® cylindrical series lever locks Optional for inTouch®^ series lever locks                            | \$113.00            |
| 3803-47L    | 6              | Standard for 4700LN and 5300LN series lever locks Optional for 440F series exit device trim   |                     |
| 3803-46K    | 6              | Optional for 4600YC series knob locks   |                     |
| 3803-46L    | 6              | Optional for Corbin Russwin CLX3300 (YC) & SARGENT 10X Line (YC-) series cylindrical locks, mechanical functions. 1-3/8" – 2" doors.          |                     |
| 100CV1      | 6              | Arrow AR keyway for nexTouch® cylindrical series lever locks  | \$90.00             |

#### FIXED CORE COMPONENT/DEADBOLT CYLINDERS:

| MODEL#      | NO. OF<br>PINS  | APPLICATIONS  | 606/626/BSP<br>FINISHES |  |
|-------------|---|---|-------------------------|--|
| CONVENTIONA | L KEYWAY  | S   |                         |  |
| 1807        | 6   | Standard for D series deadbolts, single cylinder functions  |                         |  |
| 1808        | 6   | Standard for D series deadbolts, double cylinder functions  | \$77.00                 |  |
| 1814        | 6   | Standard for 4800LN^ series deadbolt  |                         |  |
| 1803-134S   | 6   | Standard for YH Collection Deadbolt used with interconneted lock (non-face removable) Optional for D Series deadbolts, single cylinder functions            | \$90.00                 |  |
| 1803-134D   | 6   | Optional for D Series deadbolts, double cylinder functions  |                         |  |
| OTHER MANUF | ACTURERS  | 'KEYWAYS  | 606/626                 |  |
| 2807        | 6   | Schlage® "C" keyway for D series deadbolts, single cylinder functions   | 677.00                  |  |
| 2808        | 6   | Schlage® "C" keyway for D series deadbolts, double cylinder functions   | \$77.00                 |  |
| 2814        | 6   | Schlage® "C" keyway for 4800LN^ series deadbolt   |                         |  |
| 2803-134\$  | 6   | Schlage® "C" keyway for YH Collection Deadbolt used with interconneted lock (non-face removable) Optional for D Series deadbolts, single cylinder functions | \$90.00                 |  |
| 2803-134D   | 6   | Schlage® "C" keyway for D Series deadbolts, double cylinder functions   |                         |  |
| 3806        | 6   | Other manufacturer's keyway for D series deadbolts  | \$100.00                |  |
| 3803-134S   | Other manufacturer's keyway for YH Collection Deadbolt used with interconneted lock (non-face removable) Optional for D Series deadbolts, single cylinder functions |   | \$113.00                |  |
| 3803-134D   | 6   | Other manufacturer's keyway for D Series deadbolts, double cylinder functions   | \$100.00                |  |

Schlage® C – Available Keyed Random or O-Bitted

Other Manuf keyway – Available Keyed Random only, specify keyway Sargent LA, Schlage® E, Corbin Russwin L4, Corbin 60, Russwin D1 ^Lockset series obsolete

Cylinder plugs will be supplied in 606, 626, or BSP. Cylinder plugs with other manufacturers' keyways will be supplied in 606 or 626 only.

**NOTE:** Cylinder rings/collars not furnished with locksets or other products when ordered less cylinders. Cylinder rings/collars furnished at no charge when ordered with cylinders/housings.

<sup>\*</sup>Additional length available, price on application.

<sup>\*\*2553</sup> only available in 606, 612, 613 and 626 finishes.

## Miscellaneous Cylinders



#### **FIXED CORE MORTISE CYLINDERS:**

| MODEL# | PRODUCT DESCRIPTION  |     | LENGTHS          | CAM   | ALL FINISHES |
|--------|--|-----|------------------|-------|--------------|
| 1108   | Dummy Mortise Cylinder   |     | 1" - 1-3/4"      | N/A   | \$73.00      |
| 1152   | Standard for Cast Iron Mortise Except for 1" Deadlocks           |     | 1" - 1-3/4"      | 1161  | \$104.00     |
| 1152   | For Cast Iron Mortise with Optional Cam (Key Switches)           |     | 1" - 1-3/4"      | 1161G | \$104.00     |
| 2153   | Standard Cylinder for 8800FL, 8800, 8800RL, 350 Series Deadlocks |     | 1" - 1-3/4"      | 2160  | \$104.00     |
| 2123   | Extra Length Cylinder for 8800FL, 8800, 8800RL                   |     | *1-7/8" - 3-1/2" | 2160  | \$144.00     |
| 2153S  | Standard Inside Cylinder for 8817-2 Function                     |     | 1" - 1-3/4"      | 2130  | \$104.00     |
| 2123S  | Extra Length Inside Cylinder for 8817-2 Function                 |     | *1-7/8" - 3-1/2" | 2130  | \$144.00     |
| 2553** | Schlage® "C" Keyway Cylinder 6-Pin - 0-bitted or Keyed Random    |     | 1-1/8"           | 2160  | \$104.00     |
|        | 7-Pin Cylinders  | ADD |                  | _     | \$2.00       |

#### **FIXED CORE RIM CYLINDERS:**

| MODEL# | PRODUCT DESCRIPTION   | *ALL FINISHES |
|--------|---|---------------|
| 1109   | Standard Cylinder   | \$104.00      |
| 1709   | CMK Cylinder (Price Includes Construction Master Keying)      | \$120.00      |
| 2109** | Schlage® "C" Keyway Cylinder 6-Pin - 0-bitted or Keyed Random | \$104.00      |

<sup>\*</sup>Rim cylinders not available in 629 or 630.

#### **HOTEL CYLINDERS:**

| MODEL#  | PRODUCT DESCRIPTION                                       | LENGTH   | CAM   | ALL FINISHES |
|---------|---|----------|-------|--------------|
| MORTISE |   |          |       |              |
| 1194H   | LFIC Hotel Cylinder 6-Pin                                 | 1-11/16" | 1160E | \$704.00     |
| 1196H   | LFIC Hotel Cylinder 6-Pin for 310 Series Deadlocks        | 1-11/16" | 1160R | \$306.00     |
| 1719    | Standard Hotel Cylinder 6-Pin for Cast Iron Mortise Locks | 1-3/8"   | 1160  | \$225.00     |
| 2196H   | LFIC Hotel Cylinder 6-Pin                                 | 1-11/16" | 2160  | \$306.00     |
| 2719    | Standard Hotel Cylinder 6-Pin                             | 1-3/8"   | 2160  | \$225.00     |
| RIM     |   |          |       |              |
| 1179    | Standard Hotel Cylinder 6-Pin                             | 1-5/8"   | _     | \$225.00     |

#### **THUMBTURN CYLINDERS:**

| MODEL# | PRODUCT DESCRIPTION      | LENGTHS      | CAM  | ALL FINISHES |  |
|--------|--------------------------|--------------|------|--------------|--|
| S2053  | Cylinder for 8800        | 1" or 1-1/8" | 2160 | \$122.00     |  |
| S2053S | Inside Cylinder for 8834 | 1" or 1-1/8" | 2130 | \$122.00     |  |

#### **C900 SERIES CYLINDERS FOR ELECTRICAL SWITCHES:**

| PRODUCT DESCRIPTION              | ALL FINISHES |
|----------------------------------|--------------|
| C910, C910A, C910B, C910C, C910D | \$95.00      |
| C911, C911A, C911B, C911C, C911D |              |
| C920, C920A, C920B, C920C, C920D | \$110.00     |
| C921, C921A, C921B, C921C, C921D |              |
| C922, C922A, C922B, C922C, C922D | \$114.00     |
| C930, C930A, C930B, C930C, C930D | \$131.00     |

If operated by two or more different keys, see page 27 for additional keying charges. Collar required must be specified. Note: Cylinder plugs will be supplied in 606, 626, or BSP. Cylinder plugs with other manufacturers' keyways will be supplied in 606 or 626 only.

<sup>\*\*</sup>Only available in 605, 606, 613, and 626 finishes.

## Interchangeable Core Cylinders



#### **COMPLETE CYLINDERS: LFIC**

| MODEL#  | PRODUCT DESCRIPTION                                  | LENGTH             | CAM   | ALL FINISHES |
|---------|--|--------------------|-------|--------------|
| MORTISE |  |                    |       |              |
| 1194    | LFIC Cylinder 6-Pin                                  | 1-1/2"             | 1160E | \$187.00     |
| 1194    | LFIC Cylinder 7-Pin                                  | 1-11/16"           | 1160E | \$189.00     |
| 1196    | LFIC Cylinder 6-Pin for 310 Series Mortise Deadlocks | 1-1/2"             | 1160R | \$187.00     |
| 1196    | LFIC Cylinder 7-Pin for 310 Series Mortise Deadlocks | 1-11/16"           | 1160R | \$189.00     |
| 2196    | LFIC Cylinder 6-Pin                                  | 1-1/2", 1-3/4", 2" | 2160  | \$187.00     |
| 2196S   | LFIC Inside Cylinder 6-Pin for 8817-2 Function       | 1-1/2"             | 2130  | \$187.00     |
| 2197    | LFIC Cylinder 7-Pin                                  | 1-11/16", 2"       | 2160  | \$189.00     |
| 2197S   | LFIC Inside Cylinder 7-Pin for 8817-2 Function       | 1-11/16            | 2130  | \$189.00     |
| RIM     |  |                    |       |              |
| 1193    | LFIC Cylinder 6-Pin                                  | _                  | _     | \$187.00     |
| 1193    | LFIC Cylinder 7-Pin                                  | _                  | _     | \$189.00     |
| 1193L   | LFIC Cylinder 6-Pin with Lazy Cam                    | _                  | _     | \$187.00     |

Note: Cylinder plugs and LFIC shells will be supplied in 606, 626, or BSP.

#### **COMPLETE CYLINDERS: SFIC**

| MODEL#  | PRODUCT DESCRIPTION               | LENGTH                 | CAM | ALL FINISHES |
|---------|-----------------------------------|------------------------|-----|--------------|
| MORTISE |                                   |                        |     |              |
| A620    | SFIC Cylinder 6- or 7-Pin         | 1-1/4", 1-3/8", 1-3/4" | KC1 | \$177.00     |
| A630    | SFIC Tapered Cylinder 6- or 7-Pin | 1-1/4", 1-3/8"         | KC1 | \$181.00     |
| RIM     | ·                                 |                        |     |              |
| A640    | SFIC Cylinder 6- or 7-Pin         | 1-1/4", 1-3/8"         | KT1 | \$177.00     |

Note: A620, A630 & A640 include Best® keyway core (A600), specify keyway.

#### \*CORES ONLY:

| MODEL# | PRODUCT DESCRIPTION                               | 606/626/BSP FINISHES |
|--------|---|----------------------|
| 1210   | Large Format Core Only, 6-Pin                     | \$83.00              |
| 1210H  | Large Format Core Only for Hotel Cylinders, 6-Pin | \$202.00             |
| 1220   | Large Format Core Only, 7-Pin                     | \$85.00              |
| A600** | Small Format Core Only, 6- or 7-Pin               | \$73.00              |

<sup>\*</sup>Prices include masterkeying or grand masterkeying.

NOTE: See page 36 for housing assemblies.

**When Ordering:** Specify finish. Specify ring/collar size when ordering with cylinder.

 $<sup>\</sup>star\star$  A600 available in 606 and 626 only.

## Cylinder Components



#### \*CYLINDER COLLARS:

| MODEL# | PRODUCT DESCRIPTION   | ALL FINISHES |  |
|--------|---|--------------|--|
| КР3    | Wave Washer   | \$5.80       |  |
| KP4    | Cylinder Collar for Rim Cylinders                               |              |  |
| 599    | Recessed Cylinder Collar for Mortise and Rim                    | \$59.80      |  |
| 1765   | Recessed Cylinder Collar for Mortise and Rim                    |              |  |
|        | .062"219"   | \$49.20      |  |
|        | .250"656"   | \$49.20      |  |
| 1766   | Tubular Spacer Collar for Mortise and Rim High Security \$70.30 |              |  |
| 1767   | Square Collar for Mortise and Rim \$80.00                       |              |  |

<sup>\*</sup>Specify dimension. Cylinder collars not furnished with locksets or other products when ordered less cylinders. When cylinders ordered separately, collar length must be specified.

#### **PLUGS ONLY:**

| PRODUCT DESCRIPTION                                     |     | PARA(EIR) SECTION | ALL OTHER SECTIONS |
|---|-----|-------------------|--------------------|
| Mortise Cylinders (i.e. 2153)                           |     |                   |                    |
| Rim Cylinders (i.e. 1109)                               |     | \$22.30           | \$23.86            |
| Cylindrical Lock Cylinders (specify cylinder, i.e.1802) |     |                   |                    |
| Hotel Cylinders (i.e. 1179)                             |     | \$25.20           | \$26.76            |
| Interchangeable Core (i.e.1210)                         |     | \$22.30           | \$23.86            |
| 7-Pin Cylinder Plugs                                    | ADD | \$2.00            | \$2.00             |

#### **SHELLS ONLY:**

| PRODUCT DESCRIPTION                                |     | ALL FINISHES |
|--|-----|--------------|
| Mortise Cylinder (i.e.2153)                        |     | \$48.00      |
| Rim Cylinders (i.e. 1109 - 629, 630 not available) |     |              |
| Cylindrical Lock Cylinder (i.e. 1802 - unfinished) |     | \$13.00      |
| Hotel Cylinders (i.e. 1179)                        |     | \$56.00      |
| 7-Pin Cylinder Shells                              | ADD | \$2.00       |

#### **HOUSING ASSEMBLIES:**

| MODEL# | PRODUCT DESCRIPTION                                      | *ALL FINISHES |
|--------|--|---------------|
| 1212   | For 1193 Rim Cylinder (6-Pin)                            |               |
| 1212B  | For 1193 Rim Cylinder (7-Pin)                            |               |
| 1213   | For 1196 Mortise Cylinder (7-Pin)                        |               |
| 1213   | For 1196H Mortise Cylinder (6-Pin)                       |               |
| 1214   | For 1194 Mortise Cylinder (6-Pin)                        |               |
| 1214H  | For 1194 Mortise Cylinder (7-Pin)                        |               |
| 1214H  | For 1194H Mortise Cylinder (6-Pin) \$104.00              |               |
| 1221   | For 1196 Mortise Cylinder (6-Pin)                        |               |
| 2221   | For 2196 Mortise Cylinder (6-Pin)                        |               |
| 2213   | For 2197 & 2196H Mortise Cylinder (7-Pin)                |               |
| 2214S  | For 2196S Mortise Cylinder (6-Pin)                       |               |
| 2217S  | For 2197S Mortise Cylinder (7-Pin)                       |               |
| K660   | SFIC Mortise Housing (1-1/4", 1-3/8", 1-3/4")            |               |
| K670   | SFIC Tapered Mortise Housing (1-1/4", 1-3/8")            | \$107.00      |
| K680   | SFIC Rim Housing (1-1/4", 1-3/8")                        |               |
| K860   | K860 LFIC Mortise Housing (1-1/2", 1-11/16", 1-3/4", 2") |               |
| K880   | LFIC Rim Housing (1-7/16", 1-5/8")                       |               |

<sup>\*</sup>Rim cylinders not available in 629 or 630.

When Ordering: Specify finish.

Specify ring/collar size when ordering with cylinder.

Note: Cylinder plugs will be supplied in 606, 626, or BSP. Cylinder plugs with other manufacturers' keyways will be supplied in 606 or 626 only.

# Security Cylinders



| MODEL#  | PRODUCT DESCRIPTION                    | САМ  | ORDERED<br>SEPARATELY | ORDERED WITH LOCKSET ADD |
|---------|--|------|-----------------------|--------------------------|
| MORTISE |  |      |                       |                          |
| 5152    | Security Cylinder 6-Pin                | 1161 | \$409.00              | \$305.00                 |
| 5152    | Security Cylinder 7-Pin                | 1161 | \$413.00              | \$309.00                 |
| 5153    | Security Cylinder 6-Pin                | 2160 | \$409.00              | \$305.00                 |
| 5153    | Security Cylinder 7-Pin                | 2160 | \$413.00              | \$309.00                 |
| 5719    | Security Hotel Cylinder 6-Pin (1-3/8") | 2160 | \$633.00              | \$529.00                 |
| RIM     |  |      |                       |                          |
| 5109    | Security Cylinder 6-Pin                | _    | \$409.00              | \$305.00                 |
| 5109    | Security Cylinder 7-Pin                | _    | \$413.00              | \$309.00                 |

| MODEL#       | NO. OF<br>PINS | APPLICATIONS   | 606/626<br>FINISHES<br>ORDERED<br>SEPARATELY | ORDERED WITH LOCKSET ADD |
|--------------|----------------|--|--|--------------------------|
| COMPONENT: C | YLINDRIC       | AL LOCKS & EXIT DEVICE TRIM  |  |                          |
| 5801C        | 6              | Optional for 5300 & 5400 series knob locks and 540F series trim  | \$359.00                                     | \$269.00                 |
| 5801A        | 7              | Optional for 5400 series knob locks and 540F series trim   | \$363.00                                     | \$273.00                 |
| 5802         | 6              | Optional for 4700LN, 5300LN, 5400LN, 6400LN & inTouch® series lever locks and 440F, 540F & 580F series trims                                     | \$359.00                                     | \$269.00                 |
| 5802A        | 7              | Optional for 5400LN & 6400LN series lever locks and 540F & 580F series trims   | \$363.00                                     | \$273.00                 |
| 5812         | 6              | Optional for 4300, 4300LN & 4800LN series knob/lever locks   |  |                          |
| 5803-54L     | 6              | Optional for Corbin Russwin CL3100(YC) & Sargent 11 Line (YC-) series lever locks. Optional for 4300LN, 4600LN & 4800LN series lever locks.      | \$359.00                                     | \$269.00                 |
| 5803A-54L    | 7              | Optional for Corbin Russwin CL3100(YC7), Sargent 11 Line (YC-7P-) series lever locks.  | \$363.00                                     | \$273.00                 |
| 5803-54K     | 6              | Optional for 5400CK series knob locks and YH Collection lever locks  | \$359.00                                     |                          |
| 5803-53L     | 6              | Optional for nexTouch® cylindrical series lever locks Optional for 4700LN, 5300LN & inTouch® series lever locks and 440F series trim             |  | \$269.00                 |
| 5803-46K     | 6              | Optional for 4600YC series knob locks  |  |                          |
| 5803-46L     | 6              | Optional for Corbin Russwin CLX3300 (YC) & SARGENT 10X Line (YC-) series cylindrical locks, mechanical functions, 1-3/8" – 2" doors.             |  |                          |
| 5803-46LL    | 6              | Optional for Corbin Russwin CLX3300 (YC) & SARGENT 10X Line (YC-) series cylindrical locks, mechanical functions, 2-1/4" doors.                  |  |                          |
| 5803A-46L    | 7              | Optional for Corbin Russwin CLX3300 (YC7) & SARGENT 10X Line (YC-7P-) series cylindrical locks, mechanical functions, 1-3/8" – 2" doors.         | 67/7.00                                      |                          |
| 5803A-46LL   | 7              | Optional for Corbin Russwin CLX3300 (YC7) & SARGENT 10X Line (YC-7P-) series cylindrical locks, mechanical functions, 2-1/4" doors.              | \$363.00                                     | \$273.00                 |
| 5803-46E     | 6              | Optional for Corbin Russwin CLX3300 (YC) & SARGENT 10X Line (YC-) series cylindrical locks, electrified functions, 1-3/8" – 2" doors.            | ά <b>7</b> Γ0.00                             | 62/000                   |
| 5803-46LE    | 6              | Optional for Corbin Russwin CLX3300 (YC) & SARGENT 10X Line (YC-) series cylindrical locks, electrified functions, 2-1/4" doors.                 | \$359.00                                     | \$269.00                 |
| 5803A-46E    | 7              | Optional for Corbin Russwin CLX3300 (YC7) & SARGENT 10X Line (YC-7P-) series cylindrical locks, electrified functions, 1-3/8" – 2" doors.        | 67/7.00                                      | 6077.00                  |
| 5803A-46LE   | 7              | Optional for Corbin Russwin CLX3300 (YC7) & SARGENT 10X Line (YC-7P-) series cylindrical locks, electrified functions, 2-1/4" doors.             | \$363.00                                     | \$273.00                 |
| COMPONENT: D | EADBOLTS       |  |  | •                        |
| 5814         | 6              | Optional for 4800LN series deadbolt  | \$409.00                                     | \$319.00                 |
| 5803-134S    | 6              | Optional for YH Collection Deadbolt used with interconneted lock (non-face removable) Optional for D Series deadbolts, single cylinder functions | \$359.00                                     | \$269.00                 |
| 5803-134D    | 6              | Optional for D Series deadbolts, double cylinder functions   |  |                          |

Note: Cylinder plugs will be supplied in 606, 626, or BSP. Cylinder plugs with other manufacturers' keyways will be supplied in 606 or 626 only.

# Security Cylinders With Interchangeable Core



| MODEL#      | PRODUCT DESCRIPTION                                       | LENGTH   | САМ   | ORDERED<br>SEPARATELY | ORDERED<br>WITH<br>LOCKSET<br>ADD |
|-------------|---|----------|-------|-----------------------|-----------------------------------|
| MORTISE - C | OMPLETE   |          |       |                       |                                   |
| 5194        | LFIC Security Cylinder 6-Pin                              | 1-1/2"   | 1160E | \$506.00              | \$402.00                          |
| 5194        | LFIC Security Cylinder 7-Pin                              | 1-11/16" | 1160E | \$510.00              | \$406.00                          |
| 5196        | LFIC Security Cylinder 6-Pin                              | 1-1/2"   | 2160  | Å507.00               | \$402.00                          |
| 5196S       | LFIC Security Inside Cylinder 6-Pin for 8817-2 Function   | 1-1/2"   | 2130  | \$506.00              |                                   |
| 5196H       | LFIC Security Hotel Cylinder 6-Pin                        | 1-11/16" | 2160  | \$813.00              | \$709.00                          |
| 5197        | LFIC Security Cylinder 7-Pin                              | 1-11/16" | 2160  | ¢510.00               | \$406.00                          |
| 5197S       | LFIC Security Inside Cylinder 7-Pin for 8817-2 Function   | 1-11/16" | 2130  | \$510.00              |                                   |
| RIM - COMPL | LETE  |          |       |                       |                                   |
| 5193        | LFIC Security Cylinder 6-Pin                              | _        | _     | \$506.00              | \$402.00                          |
| 5193        | LFIC Security Cylinder 7-Pin                              | _        | _     | \$510.00              | \$406.00                          |
| CORES ONLY  |   |          |       |                       |                                   |
| 5210        | Large Format Security Core Only 6-Pin                     | _        | _     | \$330.00              | \$330.00                          |
| 5220        | Large Format Security Core Only 7-Pin                     | _        | _     | \$334.00              | \$334.00                          |
| 5210H       | Large Format Security Core Only for Hotel Cylinders 6-Pin | _        | _     | \$674.00              | \$674.00                          |

Note: Cylinder plugs and LFIC shells will be supplied in 606, 626, or BSP.

**NOTE:** Security systems typically use the "A" key bow, although conventional systems can also use this bow. Ordering AN11 or AN117 does not guarantee security blanks. All orders for security keyblanks must be specific and reference the master key systems registry numbers, if existing. All orders for security keyblanks must also be accompanied by proper authorization.

**NOTE:** All Security Cylinders and High Security Cylinders includes Master Keying or Grand Master Keying. Construction Master Keying not available. Cylinders "0" Bitted, no deduct.

When Ordering: Specify finish.

# U.L. High Security Cylinders



| MODEL#  | PRODUCT DESCRIPTION                | CAM  | ORDERED<br>SEPARATELY | ORDERED WITH LOCKSET ADD |
|---------|------------------------------------|------|-----------------------|--------------------------|
| MORTISE |                                    |      |                       |                          |
| U5152   | High Security Cylinder 6-Pin       | 1161 | \$547.00              | \$443.00                 |
| U5152   | High Security Cylinder 7-Pin       | 1161 | \$551.00              | \$447.00                 |
| U5153   | High Security Cylinder 6-Pin       | 2160 | \$547.00              | \$443.00                 |
| U5153   | High Security Cylinder 7-Pin       | 2160 | \$551.00              | \$447.00                 |
| U5719   | High Security Hotel Cylinder 6-Pin | 2160 | \$759.00              | \$655.00                 |
| RIM     | RIM                                |      |                       |                          |
| U5109   | High Security Cylinder 6-Pin       | _    | \$547.00              | \$443.00                 |
| U5109   | High Security Cylinder 7-Pin       | _    | \$551.00              | \$447.00                 |

Note: Cylinder plugs will be supplied in 606, 626, or BSP. Cylinder plugs with other manufacturers' keyways will be supplied in 606 or 626 only.

# Security Keys

| PRODUCT DESCRIPTION  | ORDERED<br>SEPARATELY |
|--|-----------------------|
| Extra Change Keys  | \$18.70               |
| Key Blanks & Control Key Blanks                                    | \$18.40               |
| Master Keys & Control Keys   | \$18.70               |
| All Security Keys Requested with Conventional Cylinders (each key) | \$18.70               |

**NOTE:** Security systems typically use the "A" key bow, although conventional systems can also use this bow. Ordering AN11 or AN117 does not guarantee security blanks. All orders for security keyblanks must be specific and reference the master key systems registry numbers, if existing. All orders for security keyblanks must also be accompanied by proper authorization.

**NOTE:** All Security Cylinders and High Security Cylinders includes Master Keying or Grand Master Keying. Construction Master Keying not available. Cylinders "0" Bitted, no deduct.

# Keying Kits



## **KEYING KITS:**

| PRODUCT DESCRIPTION                       | LIST PRICE |
|---|------------|
| SK-12 (.019" Step)                        | ¢7Ε0.00    |
| SK-13 (.025" Step)                        | \$350.00   |
| R19 Refill Set (.019" Step)               | 6170.00    |
| R25 Refill Set (.025" Step)               | \$170.00   |
| 020 Plug Follower for .51" plug (plastic) | \$23.50    |
| 021 Tweezers                              | \$28.40    |
| DK1 Depth Keys                            | \$194.00   |
| KG1 Key Gauge (.019" and .025" step)      | \$22.90    |

# Cylinder Pins

## .51 CYLINDER PINS AND SPRINGS:

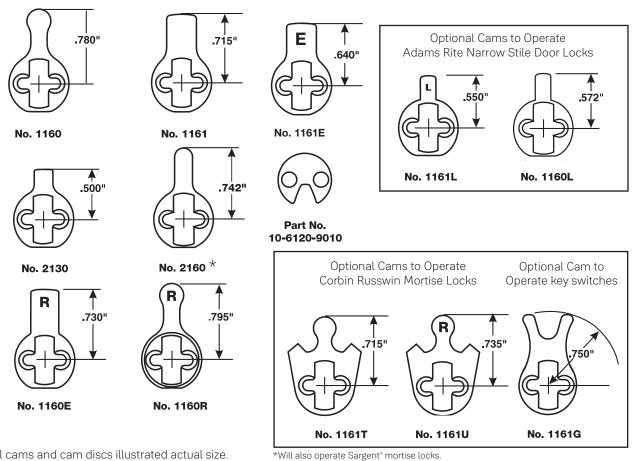
| MODEL# | PRODUCT DESCRIPTION                          | LIST PRICE | PKG. OF 100 |
|--------|--|------------|-------------|
| 151    | Cylinder Spring                              | \$20.00    | PKG.        |
| 251    | Bottom Pins019" step (indicate size 0-9)     |            | PKG.        |
| 251A   | Bottom Pins025" step (indicate size 0-7)     |            | PKG.        |
| 351    | Top Pins019"/.025" steps (indicate size 1-4) |            | PKG.        |
| 451    | Master Pins019" step (indicate size 2-8)     |            | PKG.        |
| 451A   | Master Pins025" step (indicate size 2-7)     |            | PKG.        |
| 751-3  | BUMP Pins019" step (Qty. 300)                | \$252.00   | _           |

# Cylinder Cams



## **CYLINDER CAMS:**

| MODEL#       | PRODUCT DESCRIPTION  | LIST PRICE EACH |
|--------------|--|-----------------|
| 1160         | Std for 1153, S1053H, 1719, 5719, U5719  |                 |
| 1160E        | Std for 1194, 1194H, 5194, 5194H   |                 |
| 1160L        | Opt for 1194, 1194H, 5194, 5194H   |                 |
| 1161         | Std for 1123, 1152, S1052H, 5152, U5152  |                 |
| 1161E        | Opt for 1194, Std for 2153 when used for 2100 cylinder dogging                           |                 |
| 1161G        | Opt for 1194, 1194H, 5194, 5194H   | \$7.70          |
| 1161L        | Opt for 1123, 1152, S1052H, 5152, U5152  |                 |
| 1161U        | Opt for 1194, 1194H, 5194, 5194H   |                 |
| 1161T        | Opt for 1123, 1152, 1186, S1052H, 5152, U5152  |                 |
| 2130         | Std for 2123S, 2153S, S2053S, 2196S, 2197S, 5196S, 5197S                                 |                 |
| 2160         | Std for 2123, 2153, S2053, 2719, 5153, U5153, 5719, 2196, 2197, 2196H, 5196, 5197, 5196H |                 |
| 10-6120-9010 | Cam Disc   | \$1.48          |



All cams and cam discs illustrated actual size.

# Miscellaneous



## **MISCELLANEOUS:**

| MODEL#           | PRODUCT DESCRIPTION                                  | LIST PRICE |
|------------------|--|------------|
| 1145             | Connecting Bar Regular for 1109-1179                 | \$2.94     |
| 1147             | Connecting Bar Long for 1109                         | \$2.94     |
| 1151             | Connecting Screw Regular for 1109-1179               | \$2.16     |
| 1151A            | Connecting Screw Long for 1109                       | \$2.16     |
| 1451             | Retainer for 1109-1179                               |            |
| 1451A            | Retainer for 1709-1179                               | \$1.48     |
| 9072             | Spring   |            |
| 10-1194-2302-999 | Spring Cover for 1210 Core, Fixed Core Mortise & Rim | \$0.88     |
| 10-1194-2303-999 | Spring Cover for 1220 Core, Fixed Core Mortise & Rim | \$0.88     |
| 013              | Plug Nut   | \$6.74     |
| 014              | Plug Nut Retainer                                    |            |
| 1191 1/2         | Knob Screw   | 61//       |
| 9999-4561        | Plug Retainer  | \$1.46     |
| 99-9999-4525-999 | Plug Retainer Snap Ring                              |            |

## **LOCKSMITH'S REPAIR TOOLS:**

| PRODUCT# | PRODUCT DESCRIPTION  | LIST PRICE |
|----------|--|------------|
| 018      | Plug Follower for .51" (metal)                             | \$81.00    |
| 022      | Plug Follower for .40" (metal)                             | \$268.00   |
| M33      | Vice held plug holder for set up (multiple plug diameters) | \$317.00   |
| M36      | Set up plug for .51" cylinder                              | \$1,028.00 |
| M38      | Set up plug for .40" cylinder                              | \$1,236.00 |
| M43      | Shove Knife  | \$69.00    |

## **OPTIONS:**

| PREFIX | DESCRIPTION                                 | LIST PRICE |         |
|--------|---|------------|---------|
| D      | Dust Guard, Prefix to Cylinder Model Number | ADD        | \$69.00 |
| SP     | Steel Pin, Prefix to Cylinder Model Number  |            | \$45.00 |

| SUFFIX | DESCRIPTION  | LIST PRICE |         |
|--------|--|------------|---------|
| BUMP   | BUMP Resistant Cylinders - Suffix to Cylinder Model Number | ADD        | \$37.00 |

## Yale® Keymark® Keying Charges, Keys And Key Blanks



MASTERKEY SERVICES: The value-added service of a customized masterkey security solution is provided when requested for a nominal charge with the purchase of complete Yale\* keyed locking devices. In addition to the standard masterkeying charge, a masterkey service charge will be assessed, based on quantity, cylinder type, key system type, for an order that includes only Yale cylinders or cores for use in non-Yale manufactured locking devices for whichYale has an equivalent.

#### **KEYING CHARGES:**

| PRODUCT DESCRIPTION   | LIST PRICE |         |
|---|------------|---------|
| Masterkeying, Grand Masterkeying, Great Grand Masterkeying (all fixed core cylinders, charge for each cylinder) | ADD        | \$16.00 |
| Masterkeying, Grand Masterkeying, Great Grand Masterkeying (LFIC and SFIC Cores)                                | ADD        | \$0.00  |
| Uncombinated Cylinders and Cores - key blanks not included  | DEDUCT     | \$5.00  |

#### **CONSTRUCTION MASTER KEYING:**

For security reasons, Yale\* KeyMark\* cylinders are not available construction master keyed. Temporary construction cores are available for both SFIC and LFIC. Temporary cores for SFIC are available with either disposable or locking cores. Temporary cores for LFIC are available with only lockable cores. Temporary cores are not available in competitor formats. See page 31 for construction core program.

#### **VISUAL KEY CONTROL:**

| PRODUCT DESCRIPTION                      | LIST PRICE |           |
|--|------------|-----------|
| VKCO - No stamping (keys will be tagged) | ADD        | \$5.20    |
| VKC1 - Keys only (standard)              | ADD        | No Charge |
| VKC2 - Not Available                     |            |           |
| VKC3 - Not Available                     |            |           |

**NOTE:** See page 7 for code definitions and examples.

### **CONCEALED KEY CONTROL:**

| PRODUCT DESCRIPTION                   | LIST PRICE |        |
|---------------------------------------|------------|--------|
| CKC2 - Cylinders and Keys             | ADD        | \$8.00 |
| CKC3 - Cylinders only - Not Available |            |        |

**NOTE:** See page 7 for code definitions and examples.

#### **KEYS:**

| PRODUCT DESCRIPTION                                    | LIST PRICE |         |
|--|------------|---------|
| Master Keys and Control Keys - each                    |            | \$14.10 |
| Two Keys ordered with cylinder/lockset (standard)      |            | \$0.00  |
| Extra Change Keys ordered with cylinder/lockset - each | ADD        | \$14.10 |
| Change Keys ordered separately - each                  | _          | \$14.10 |

#### **KEY BLANKS:**

| PRODUCT DESCRIPTION            | LIST PRICE |        |
|--------------------------------|------------|--------|
| Single Section 6 & 7 pin       | EACH       | \$7.50 |
| Multi-Section 6 & 7 pin        | EACH       | ¢0.70  |
| Control Keys KN117C, 118C, 91C | EACH       | \$8.30 |

NOTE: Key blanks can not be substituted for cut keys.

When Ordering: Specify finish.

# Yale® Keymark® Cylinders and Cores



### **MORTISE CYLINDERS: SPECIFY 6 OR 7 PIN**

| MODEL# | PRODUCT DESCRIPTION           | LENGTHS                      | ALL FINISHES |
|--------|-------------------------------|------------------------------|--------------|
| K100   | Fixed Core Mortise Cylinder   | 1-1/8", 1-1/4"               | \$121.00     |
| K100   | Fixed Core Mortise Cylinder   | 1-1/2", 1-3/4", 2"           | \$257.00     |
| K620   | SFIC Mortise Cylinder         | 1-1/4", 1-3/8", 1-3/4"       | \$219.00     |
| K630   | SFIC Tapered Mortise Cylinder | 1-1/4", 1-3/8"               | \$222.00     |
| K820   | LFIC Mortise Cylinder         | 1-1/2", 1-11/16", 1-3/4", 2" | \$225.00     |

### **RIM CYLINDERS: SPECIFY 6 OR 7 PIN**

| MODEL# | PRODUCT DESCRIPTION     | LENGTHS         | ALL FINISHES |
|--------|-------------------------|-----------------|--------------|
| K300   | Fixed Core Rim Cylinder | 1-1/8"          | \$131.00     |
| K640   | SFIC Rim Cylinder       | 1-1/4", 1-3/8"  | \$219.00     |
| K840   | LFIC Rim Cylinder       | 1-7/16", 1-5/8" | \$225.00     |

### **CYLINDRICAL LOCKS & EXIT DEVICE TRIM**

| MODEL#        | NO. OF<br>PINS | APPLICATIONS   | 606/626/BSP<br>FINISHES |
|---------------|----------------|--|-------------------------|
| CYLINDRICAL L | OCKS & EX      | IT DEVICE TRIM   |                         |
| K400          | 6              | Optional for 5300 & 5400 series knob locks and 540F series trim  |                         |
| K402          | 6              | Optional for 4700LN, 5300LN, 5400LN, 6400LN & inTouch® series lever locks and 440F, 540F & 580F series trims                                     | \$113.00                |
| K402          | 7              | Optional for 5400LN & 6400LN series lever locks and 540F series trim   |                         |
| K404          | 6              | Optional for 4800LN series lever locks   |                         |
| K490          | 6              | Optional for Schlage® A, D & ND series lever locks   | \$121.00                |
| K403-54L      | 6              | Optional for Corbin Russwin CL3100(YC) & Sargent 11 Line (YC-) series lever locks. Optional for 4600LN & 4800LN series lever locks.              |                         |
| K403A-54L     | 7              | Optional for Corbin Russwin CL3100(YC7), Sargent 11 Line (YC-7P-) series lever locks   |                         |
| K403-54K      | 6              | Optional for 5400CK series knob locks and YH Collection lever locks  |                         |
| K403-53L      | 6              | Optional for nexTouch® cylindrical series lever locks and inTouch® series lever locks  |                         |
| K403-47L      | 6              | Optional for 4700LN, 5300LN and 440F series trim   |                         |
| K403-46K      | 6              | Optional for 4600YC series knob locks  |                         |
| K403-46L      | 6              | Optional for Corbin Russwin CLX3300 (YC) & SARGENT 10X Line (YC-) series cylindrical locks, mechanical functions, 1-3/8" – 2" doors.             |                         |
| K403-46LL     | 6              | Optional for Corbin Russwin CLX3300 (YC) & SARGENT 10X Line (YC-) series cylindrical locks, mechanical functions, 2-1/4" doors.                  | \$113.00                |
| K403A-46L     | 7              | Optional for Corbin Russwin CLX3300 (YC7) & SARGENT 10X Line (YC-7P-) series cylindrical locks, mechanical functions, 1-3/8" – 2" doors.         | Ų110.00                 |
| K403A-46LL    | 7              | Optional for Corbin Russwin CLX3300 (YC7) & SARGENT 10X Line (YC-7P-) series cylindrical locks, mechanical, 2-1/4" doors.                        |                         |
| K403-46E      | 6              | Optional for Corbin Russwin CLX3300 (YC) & SARGENT 10X Line (YC-) series cylindrical locks, electrified functions, 1-3/8" – 2" doors.            |                         |
| K403-46LE     | 6              | Optional for Corbin Russwin CLX3300 (YC) & SARGENT 10X Line (YC-) series cylindrical locks, electrified functions, 2-1/4" doors.                 |                         |
| K403A-46E     | 7              | Optional for Corbin Russwin CLX3300 (YC7) & SARGENT 10X Line (YC-7P-) series cylindrical locks, electrified functions, 1-3/8" – 2" doors.        |                         |
| K403A-46LE    | 7              | Optional for Corbin Russwin CLX3300 (YC7) & SARGENT 10X Line (YC-7P-) series cylindrical locks, electrified functions, 2-1/4" doors.             |                         |
| EADBOLTS      |                |  | ****                    |
| K202          | 6              | Optional for 4800LN series deadbolt  | \$113.00                |
| K290          | 6              | Optional for Schlage® B series deadbolt  | \$121.00                |
| K403-134S     | 6              | Optional for YH Collection Deadbolt used with interconneted lock (non-face removable) Optional for D Series deadbolts, single cylinder functions | \$113.00                |
| K403-134D     | 6              | Optional for D Series deadbolts, double cylinder functions   |                         |

## **CORES: SPECIFY 6 OR 7 PIN**

| MODEL# | PRODUCT DESCRIPTION   | ALL FINISHES |
|--------|-----------------------|--------------|
| K600   | SFIC Core             | \$115.00     |
| K800   | LFIC Core             | 6101.00      |
| K890   | LFIC Core for Schlage | \$121.00     |

Note: Cylinder plugs will be supplied in 606, 626, or BSP. Cylinder plugs with other manufacturers' keyways will be supplied in 606 or 626 only.

# Yale® Keymark® Cylinder Housings, Parts and Accessories



### **HOUSINGS: SPECIFY 6 OR 7 PIN**

| MODEL# | PRODUCT DESCRIPTION          | LENGTHS                      | ALL FINISHES |
|--------|------------------------------|------------------------------|--------------|
| K660   | SFIC Mortise Housing         | 1-1/4", 1-3/8",1-3/4"        | \$104.00     |
| K670   | SFIC Tapered Mortise Housing | 1-1/4", 1-3/8"               | \$107.00     |
| K680   | SFIC Rim Housing             | 1-1/4", 1-3/8"               |              |
| K860   | LFIC Mortise Housing         | 1-1/2", 1-11/16", 1-3/4", 2" | \$104.00     |
| K880   | LFIC Rim Housing             | 1-7/16", 1-5/8"              |              |

When Ordering: Specify finish.

## **CYLINDER PLUGS: 6-PIN & 7-PIN**

| MODEL# | PRODUCT DESCRIPTION                          | LENGTHS        | EACH    |
|--------|--|----------------|---------|
| K150   | Mortise - order in multiples of 10           | 1-1/8", 1-1/4" | \$53.00 |
| K150   | Mortise - order in multiples of 10           | 1-1/2"         | \$69.00 |
| K250   | Deadlocks - order in multiples of 10         |                |         |
| K350   | Rim - order in multiples of 10               | 1-1/8"         | \$53.00 |
| K450   | Key In Knob/Lever - order in multiples of 10 |                | \$55.00 |
| K850   | Large Format IC - order in multiples of 10   |                |         |
| SFIC   | Not Available - order K600 UC                |                |         |

Note: Cylinder plugs will be supplied in 606, 626, or BSP.

### **CYLINDER SHELLS: 6-PIN & 7-PIN**

| MODEL# | PRODUCT DESCRIPTION                          | LENGTHS        | ALL FINISHES<br>EACH |  |
|--------|--|----------------|----------------------|--|
| K151   | 0.1875 in                                    | 1-1/8", 1-1/4" | \$81.00              |  |
| K151   | Mortise - order in multiples of 1 each       | 1-1/2"         | \$213.00             |  |
| K251   | Deadlocks - order in multiples of 10         |                |                      |  |
| K351   | Rim - order in multiples of 10               |                | \$81.00              |  |
| K451   | Key In Knob/Lever - order in multiples of 10 |                | \$61.00              |  |
| K851   | Large Format IC - order in multiples of 10   |                |                      |  |
| SFIC   | Not Available - order K600 UC                |                |                      |  |

## PINS, SPRINGS & CAPS

| MODEL#     | PRODUCT DESCRIPTION  | EACH   |
|------------|--|--------|
| K702-K719* | Master, Build Up & Top Pins - order in multiples of 100        | \$0.12 |
| K720-K729* | Bottom Pins - order in multiples of 100                        | \$0.12 |
| K730       | Tumbler Springs - order in multiples of 100                    | \$0.04 |
| K731       | Pin Chamber Caps for K600 - order in multiples of 100          | \$0.04 |
| K732       | Spring Cover 6-Pin for K800 - order in multiples of 100        |        |
| K733       | Spring Cover 7-Pin for K800 - order in multiples of 100        | \$0.76 |
| K734       | Spring Cover 6-Pin for K200 & K400 - order in multiples of 100 | ŞU.76  |
| K735       | Spring Cover 7-Pin for K200 & K400 - order in multiples of 100 |        |
| K736       | Set Screws for K100 & K300 - order in multiples of 100         | \$0.45 |

<sup>\*</sup> Refer to Yale® KeyMark® Service Manual (42250) for details on pin sizes.

When Ordering: Specify finish on plugs and shells.

# Yale® Keymark® Cylinder Parts And Accessories



## **TAILPIECES, CAMS & COLLARS**

| MODEL#    | PRODUCT DESCRIPTION  | EACH    |
|-----------|--|---------|
| K739      | Plug Retainer for K300 - order in multiples of 10                                |         |
| K740      | Plug Retainer for K800 - order in multiples of 10                                | \$2.14  |
| K741      | Plug Retainer for K200 & K400 - order in multiples of 10                         |         |
| KC1-KC10* | Cams - order in multiples of 20  | \$69.44 |
| KP1       | Cam Washers - order in multiples of 100  | \$1.35  |
| KP2       | Cam Screws - order in multiples of 100   | \$0.77  |
| KP4       | Collars in all finishes - order in multiples of 10                               | \$5.80  |
| KT1       | Break Off Tailpiece & Retainer for K300 & K640 & K840 - order in multiples of 10 | \$4.74  |
| KT2-KT7*  | Tailpiece for K200 & K400 - order in multiples of 10                             | \$15.45 |
| KT8       | Tailpiece for K202   | \$17.88 |

<sup>\*</sup> Refer to Yale® KeyMark® Service Manual (42250) for details on cams and tailpieces.

# Yale® Keymark® Tools And Service Equipment

### **TOOLS & EQUIPMENT**

| MODEL# | PRODUCT DESCRIPTION | EACH     |
|--------|---------------------|----------|
| K915   | Key Gauge           | \$37.00  |
| K918   | Pin Kit             | \$576.00 |

# 8800 Series Mortise Lock Variations



# Hurricane

STANDARD FINISHES: Product will be furnished only in the finishes in which it is priced.

| ANSI/BHMA CODE | FINISH DESCRIPTION                      |  |  |  |
|----------------|---|--|--|--|
| BRASS:         |   |  |  |  |
| 605            | Bright Brass, Clear Coated              |  |  |  |
| 606            | Satin Brass, Clear Coated               |  |  |  |
| BRONZE:        |   |  |  |  |
| 611            | Bright Bronze                           |  |  |  |
| 612            | Satin Bronze, Clear Coated              |  |  |  |
| 613E           | Dark Oxidized Satin Bronze - equivalent |  |  |  |

| ANSI/BHMA CODE FINISH DESCRIPTION |                                    |
|-----------------------------------|------------------------------------|
| CHROME:                           |                                    |
| 625                               | Bright Chrome Plated               |
| 626                               | Satin Chrome Plated                |
| STAINLESS STEEL:                  |                                    |
| 629                               | Bright Stainless Steel             |
| 630                               | Satin Stainless Steel              |
| NICKEL:                           |                                    |
| 618                               | Bright Nickel Plated, Clear Coated |
| 619                               | Satin Nickel Plated, Clear Coated  |
| PAINTED:                          |                                    |
| 693                               | Black Painted                      |
| BSP                               | Black Suede Powder Coat            |
| WSP                               | White Suede Powder Coat            |

| PRODUCT OPTIONS   | DEDUCT                | ADD                       |  |
|---|-----------------------|---------------------------|--|
| LESS CYLINDER: Specify "x LC"   | \$104.00              |                           |  |
| Cylinder rings/collars not furnished with locksets ordered less cylinders.                        | \$104.00              |                           |  |
| Hotel Function Locksets - Less Cylinder   | \$225.00              | _                         |  |
| IC Housing ordered with locksets (ICLC)   |                       | \$0.00                    |  |
| <b>7-PIN CYLINDERS:</b> Add to 6-Pin cylinder   |                       | \$2.00                    |  |
| <b>DUST GUARD:</b> Prefix "D" to model number (refer to catalog for available cylinders)          |                       | \$69.00                   |  |
| INTERCHANGEABLE CORE CYLINDERS:   |                       |                           |  |
| 2196 - LFIC 6-Pin (Includes MK or GMK)<br>Ordering Example: AUR8807FL x 2196 x RH x 626           |                       | \$83.00                   |  |
| 2196H - LFIC Hotel Lock (Includes MK or GMK and EMK)  |                       | \$202.00                  |  |
| A620 - SFIC 6-or 7-Pin (Includes MK or GMK)<br>Ordering Example: AUR8807 x A620 x RH x 626        |                       | \$73.00                   |  |
| TORX® SECURITY HEAD SCREWS: Standard size only (add for each screw)                               |                       | \$1.00                    |  |
| Quantity Required: Sectional Trim = 4   | _                     | \$4.00                    |  |
| Escutcheon Trim = 6   | _                     | \$6.00                    |  |
| SPECIAL STRIKES:  |                       |                           |  |
| Strikes with lip lengths other than 1-1/8" or 1-1/4"  |                       | \$18.00                   |  |
| SPLIT DESIGNS AND SPLIT FINISHES  | Higher List           | Higher List Price Applies |  |
| LEAD LINED  |                       | \$414.00                  |  |
| KNURLING: Available for all knob and levers in any finish except HA, PN and all Reflections® leve | ers                   |                           |  |
| Outside (KNO) or Inside (KNI) Only  |                       | \$109.00                  |  |
| Both Sides (KNB)  |                       | \$218.00                  |  |
| ABRASIVE COATING: Knob or Lever   |                       |                           |  |
| Outside (ABCO) or Inside (ABCI) Only  |                       | \$67.00                   |  |
| Both Sides (ABCB)   |                       | \$134.00                  |  |
| DOORS 1-7/8" THICK TO 3-1/4" THICK: With lock centered in the door. SPAR required for locks       | not centered in door. |                           |  |
| Non-keyed   |                       | \$149.00                  |  |
| Single cylinder keyed   |                       | \$236.00                  |  |
| Double cylinder keyed   |                       | \$264.00                  |  |
| INDICATORS  | See F                 | Page 56                   |  |
| MICROSHIELD*: Antimicrobial coating. Specify option "YMS"   | _                     | \$95.00                   |  |



**LEVER DESIGNS:** Augusta - AU Monroe - MO **ROSE DESIGNS:** Copenhagen - R

Carmel - CR Pacific Beach - PB R3, R4, R5, R6, R7, R8, R9

| MODEL#                   | PRODUCT DESCRIPTION                       | 613E 626<br>BSP WSP | 605 606 611 612<br>618 619 625<br>629² 630² 693 |  |
|--------------------------|---|---------------------|---|--|
| SINGLE CYLINDER:         |   |                     |   |  |
| 8805FL                   | Storeroom or Closet                       |                     |   |  |
| 8807FL                   | Entrance                                  | \$978.00            | \$1,002.00                                      |  |
| 8808FL                   | Classroom                                 |                     |   |  |
| 8809FL                   | Classroom or Office with Thumbturn        | \$991.00            | \$1,015.00                                      |  |
| 8824FL                   | Hold Back                                 |                     |   |  |
| 8829FL                   | Closet                                    | 6070.00             | 61,000,00                                       |  |
| 8833FL                   | Exit                                      | \$978.00            | \$1,002.00                                      |  |
| 8834FL                   | All Purpose                               |                     |   |  |
| 8864FL <sup>3</sup>      | Bathroom with Indicator                   | \$1,177.00          | \$1,201.00                                      |  |
| SINGLE CYLINDER WITH DE  | ADBOLT:                                   |                     |   |  |
| 8822FL                   | Dormitory                                 |                     |   |  |
| 8823FL                   | Storeroom                                 |                     |   |  |
| 8840FL                   | Storeroom                                 |                     |   |  |
| 8847FL                   | Entrance or Apartment                     | \$1,003.00          | \$1,027.00                                      |  |
| 8860FL                   | Entrance or Storeroom                     |                     |   |  |
| 8861FL                   | Dormitory or Storeroom                    |                     |   |  |
| 8867FL                   | Dormitory or Exit                         |                     |   |  |
| DOUBLE CYLINDER:         |   |                     |   |  |
| 8808-2FL                 | Classroom                                 |                     |   |  |
| 8817-2FL                 | Apartment, Exit or Public Toilet          | ** 000 00           | 4440400   |  |
| 8830-2FL                 | Asylum                                    | \$1,082.00          | \$1,106.00                                      |  |
| 8834-2FL                 | All Purpose                               |                     |   |  |
| DOUBLE CYLINDER WITH DEA |   |                     | -   |  |
| 8811-2FL                 | Classroom Deadbolt                        |                     |   |  |
| 8812-2FL                 | Classroom Security                        |                     |   |  |
| 8818-2FL                 | Classroom Security Intruder               | \$1,107.00          | \$1,131.00                                      |  |
| 8860-2FL                 | Entrance or Storeroom                     |                     |   |  |
| HOTEL/MOTEL:             |   |                     |   |  |
| 8820FL <sup>1,3</sup>    | Hotel/Motel                               |                     |   |  |
| 8827FL <sup>1,3</sup>    | Hotel/Motel                               | \$1,125.00          | \$1,149.00                                      |  |
| 8832FL                   | Hotel/Motel                               | \$1,099.00          | \$1,123.00                                      |  |
| NON-KEYED:               | 1   | * .,                | ¥ 1/1=2133                                      |  |
| 8801FL                   | Passage                                   | \$856.00            | \$880.00  |  |
| 8802FL                   | Privacy                                   | \$899.00            | \$923.00  |  |
| 8828FL                   | Exit                                      | \$856.00            | \$880.00  |  |
| 8835FL                   | Exit with Thumbturn                       | \$894.00            | \$918.00  |  |
| 8862FL                   | Bathroom                                  | \$874.00            | \$898.00  |  |
| 8865FL                   | Bathroom with Thumbturn                   | \$887.00            | \$911.00  |  |
|                          | Passage Lock w/ Indicator (VXX option add |                     |   |  |
| 8866FL                   | pg 56 also applies)                       | \$874.00            | \$898.00  |  |
| DUMMY TRIM:              | , , , ,                                   |                     | 1   |  |
| 855FL                    | Single                                    | \$374.50            | \$386.50  |  |
| 838AFL                   | Pair                                      | \$749.00            | \$773.00  |  |
| 838BFL                   | Pair (Strike available upon request)      | \$779.00            | \$803.00  |  |
| 8870FLDT                 | Plain                                     | ,                   | ,         |  |
| 8871FLDT                 | Latchbolt                                 | \$856.00            | \$880.00  |  |
|                          |   |                     | 7000.00   |  |

<sup>1.</sup> Price Includes Hotel Indicator.

<sup>2.</sup> Levers are Nickel Plated to match Stainless Steel.

<sup>3.</sup> Not available with R9 rose.



**LEVER DESIGNS:** Augusta - AU Monroe - MO **ESCUTCHEON DESIGNS:** Camden - CN

Carmel - CR Pacific Beach - PB E3, E4, VN<sup>3</sup>

| MODEL#              | PRODUCT DESCRIPTION  | 613E 626<br>BSP WSP | 605 606 611 612<br>618 619 625<br>629² 630² 693 |
|---------------------|--|---------------------|---|
| SINGLE CYLINDER:    |  |                     |   |
| 8805FL              | Storeroom or Closet  |                     |   |
| 8807FL              | Entrance   | \$1,000.00          | \$1,024.00                                      |
| 8808FL              | Classroom  |                     |   |
| 8809FL              | Classroom or Office with Thumbturn   | \$1,013.00          | \$1,037.00                                      |
| 8824FL              | Hold Back  |                     |   |
| 8829FL              | Closet   | \$1,000.00          | \$1,024.00                                      |
| 8833FL              | Exit   | \$1,000.00          | \$1,024.00                                      |
| 8834FL              | All Purpose  |                     |   |
| 8864FL              | Bathroom with Indicator  | \$1,199.00          | \$1,223.00                                      |
| SINGLE CYLINDER I   | WITH DEADBOLT:   |                     |   |
| 8822FL              | Dormitory  |                     |   |
| 8823FL              | Storeroom  |                     |   |
| 8840FL              | Storeroom  |                     |   |
| 8847FL              | Entrance or Apartment  | \$1,025.00          | \$1,049.00                                      |
| 8860FL              | Entrance or Storeroom  |                     |   |
| 8861FL              | Dormitory or Storeroom   |                     |   |
| 8867FL              | Dormitory or Exit  |                     |   |
| OUBLE CYLINDER:     |  |                     |   |
| 8808-2FL            | Classroom  |                     |   |
| 8817-2FL            | Apartment, Exit or Public Toilet   | 61107.00            | 61.100.00                                       |
| 8830-2FL            | Asylum   | \$1,104.00          | \$1,128.00                                      |
| 8834-2FL            | All Purpose  |                     |   |
| OUBLE CYLINDER V    | NITH DEADBOLT:   |                     |   |
| 8811-2FL            | Classroom Deadbolt   |                     |   |
| 8812-2FL            | Classroom Security   | *****               | 44.457.00                                       |
| 8818-2FL            | Classroom Security Intruder  | \$1,129.00          | \$1,153.00                                      |
| 8860-2FL            | Entrance or Storeroom  |                     |   |
| HOTEL/MOTEL:        |  |                     | -   |
| 8820FL <sup>1</sup> | Hotel/Motel  |                     |   |
| 8827FL <sup>1</sup> | Hotel/Motel  | \$1,147.00          | \$1,171.00                                      |
| 8832FL              | Hotel/Motel  | \$1,121.00          | \$1,145.00                                      |
| ION-KEYED:          |  | , ,                 |   |
| 8801FL              | Passage  | \$878.00            | \$902.00  |
| 8802FL              | Privacy  | \$921.00            | \$945.00  |
| 8828FL              | Exit   | \$878.00            | \$902.00  |
| 8835FL              | Exit with Thumbturn  | \$916.00            | \$940.00  |
| 8862FL              | Bathroom   | \$896.00            | \$920.00  |
| 8865FL              | Bathroom with Thumbturn  | \$909.00            | \$933.00  |
| 8866FL              | Passage Lock w/ Indicator (VXX option add pg 56 also applies)  | \$896.00            | \$920.00  |
| DUMMY TRIM:         | The state of the s |                     |   |
| 855FL               | Single   | \$385.50            | \$397.50  |
| 838AFL              | Pair   | \$771.00            | \$795.00  |
| 838BFL              | Pair (Strike available upon request)   | \$801.00            | \$825.00  |
| 8870FLDT            | Plain  | Ç001.00             | 9020.00   |
| 8871FLDT            | Latchbolt  | \$878.00            | \$902.00  |
| 8872FLDT            | Latchbolt x Deadbolt   | Ç010.00             | 9702.00   |
| OOTELLDI            | Laterioutt x Deadoott  |                     |   |

<sup>1.</sup> Price Includes Hotel Indicator.

<sup>2.</sup> Levers and Escutcheons are Nickel Plated to match Stainless Steel.

<sup>3.</sup> VN escutcheon available only with indicators. Must be ordered with "V" indicator options. See page 56 for more information. Option add also applies.



**LEVER DESIGNS:** Arcadia - AR Pinehurst - PN **ROSE DESIGNS:** Copenhagen - R

Jefferson - JN Virginia - VI R3, R4, R5, R6, R7, R8, R9

| 40F 404 411 4         |   |                     |   |  |
|-----------------------|---|---------------------|---|--|
| MODEL#                | PRODUCT DESCRIPTION   | 613E 626<br>BSP WSP | 605 606 611 612<br>618 619 625<br>629 <sup>2</sup> 630 <sup>2</sup> 693 |  |
| SINGLE CYLINDER       | _   |                     |   |  |
| 8805FL                | Storeroom or Closet   |                     |   |  |
| 8807FL                | Entrance  | \$1,136.00          | \$1,160.00  |  |
| 8808FL                | Classroom   | 1                   |   |  |
| 8809FL                | Classroom or Office with Thumbturn                              | \$1,149.00          | \$1,173.00  |  |
| 8824FL                | Hold Back   |                     | ,   |  |
| 8829FL                | Closet  | 61.177.00           | 611/000   |  |
| 8833FL                | Exit  | \$1,136.00          | \$1,160.00  |  |
| 8834FL                | All Purpose   |                     |   |  |
| 8864FL <sup>3</sup>   | Bathroom with Indicator   | \$1,335.00          | \$1,359.00  |  |
| SINGLE CYLINDE        | R WITH DEADBOLT:  | ,                   | ,   |  |
| 8822FL                | Dormitory   |                     |   |  |
| 8823FL                | Storeroom   |                     |   |  |
| 8840FL                | Storeroom   |                     |   |  |
| 8847FL                | Entrance or Apartment   | \$1,161.00          | \$1,185.00  |  |
| 8860FL                | Entrance or Storeroom   |                     | , ,,.55.55  |  |
| 8861FL                | Dormitory or Storeroom  |                     |   |  |
| 8867FL                | Dormitory or Exit   |                     |   |  |
| OUBLE CYLINDE         |   |                     |   |  |
| 8808-2FL              | Classroom   |                     | \$1,264.00  |  |
| 8817-2FL              | Apartment, Exit or Public Toilet                                |                     |   |  |
| 8830-2FL              | Asylum  | \$1,240.00          |   |  |
| 8834-2FL              | All Purpose   |                     |   |  |
|                       | R WITH DEADBOLT:  |                     |   |  |
| 8811-2FL              | Classroom Deadbolt  |                     |   |  |
| 8812-2FL              | Classroom Security  |                     |   |  |
| 8818-2FL              | Classroom Security Intruder                                     | \$1,265.00          | \$1,289.00  |  |
| 8860-2FL              | Entrance or Storeroom   |                     |   |  |
| HOTEL/MOTEL:          | Emando di dell'occini   |                     |   |  |
| 8820FL <sup>1,3</sup> | Hotel/Motel   |                     |   |  |
| 8827FL <sup>1,3</sup> | Hotel/Motel   | \$1,283.00          | \$1,307.00  |  |
| 8832FL                | Hotel/Motel   | \$1,257.00          | \$1,281.00  |  |
| NON-KEYED:            | Trottog Frotto  | Ţ 1,201.00          | Ţ ,,20 c c  |  |
| 8801FL                | Passage   | \$1,014.00          | \$1,038.00  |  |
| 8802FL                | Privacy   | \$1,057.00          | \$1,081.00  |  |
| 8828FL                | Exit  | \$1,014.00          | \$1,038.00  |  |
| 8835FL                | Exit with Thumbturn   | \$1,052.00          | \$1,036.00  |  |
| 8862FL                | Bathroom  | \$1,032.00          | \$1,056.00  |  |
| 8865FL                | Bathroom with Thumbturn   | \$1,045.00          | \$1,069.00  |  |
| 8866FL                | Passage Lock w/ Indicator (VXX option add pg 56 also applies)   | \$1,032.00          | \$1,056.00  |  |
| DUMMY TRIM:           | 1 333380 Eagle Milliandra (4704 abrilliand be an area abbriles) | Ţ 1,00Z.00          | Ţ Ţ,000.00  |  |
| 855FL                 | Single  | \$453.50            | \$465.50  |  |
| 838AFL                | Pair  | \$907.00            | \$931.00  |  |
| 838BFL                | Pair (Strike available upon request)                            | \$937.00            | \$961.00  |  |
| 8870FLDT              | Plain   | 9731.00             | ¥701.00   |  |
| 8871FLDT              | Latchbolt   | \$1,014.00          | \$1,038.00  |  |
| 8872FLDT              | Latchbolt x Deadbolt  | ٦١,014.00           | \$ 1,030.00   |  |
| 0012FLD1              | Laterioutt x Deautott   |                     |   |  |

<sup>1.</sup> Price Includes Hotel Indicator.

<sup>2.</sup> Levers are Nickel Plated to match Stainless Steel.

<sup>3.</sup> Not available with R9 rose.



**LEVER DESIGNS:** Arcadia - AR Pinehurst - PN **ESCUTCHEON DESIGNS:** Camden - CN

Jefferson - JN Virginia - VI E3, E4, VN³

| MODEL#               | PRODUCT DESCRIPTION   | 613E 626<br>BSP WSP    | 605 606 611 612<br>618 619 625<br>629 <sup>2</sup> 630 <sup>2</sup> 693 |
|----------------------|---|------------------------|---|
| SINGLE CYLINDER:     |   |                        |   |
| 8805FL               | Storeroom or Closet   |                        |   |
| 8807FL               | Entrance  | \$1,158.00             | \$1,182.00  |
| 8808FL               | Classroom   | ,                      | ,   |
| 8809FL               | Classroom or Office with Thumbturn                                | \$1,171.00             | \$1,195.00  |
| 8824FL               | Hold Back   | ·                      |   |
| 8829FL               | Closet  | 61150.00               | 61 100 00   |
| 8833FL               | Exit  | \$1,158.00             | \$1,182.00  |
| 8834FL               | All Purpose   |                        |   |
| 8864FL               | Bathroom with Indicator   | \$1,357.00             | \$1,381.00  |
| SINGLE CYLINDER WIT  | 'H DEADBOLT:  | ·                      |   |
| 8822FL               | Dormitory   |                        |   |
| 8823FL               | Storeroom   |                        |   |
| 8840FL               | Storeroom   |                        |   |
| 8847FL               | Entrance or Apartment   | \$1,183.00             | \$1,207.00  |
| 8860FL               | Entrance or Storeroom   | . ,                    |   |
| 8861FL               | Dormitory or Storeroom  |                        |   |
| 8867FL               | Dormitory or Exit   |                        |   |
| OUBLE CYLINDER:      |   |                        | -1  |
| 8808-2FL             | Classroom   |                        |   |
| 8817-2FL             | Apartment, Exit or Public Toilet                                  |                        | \$1,286.00  |
| 8830-2FL             | Asylum  | \$1,262.00             |   |
| 8834-2FL             | All Purpose   |                        |   |
| OUBLE CYLINDER WIT   |   |                        |   |
| 8811-2FL             | Classroom Deadbolt  |                        |   |
| 8812-2FL             | Classroom Security  |                        |   |
| 8818-2FL             | Classroom Security Intruder                                       | \$1,287.00             | \$1,311.00  |
| 8860-2FL             | Entrance or Storeroom   |                        |   |
| IOTEL/MOTEL:         | Entrained of etonorous  |                        |   |
| 8820FL <sup>1</sup>  | Hotel/Motel   |                        |   |
| 8827FL <sup>1</sup>  | Hotel/Motel   | \$1,305.00             | \$1,329.00  |
| 8832FL               | Hotel/Motel   | \$1,279.00             | \$1,303.00  |
| ION-KEYED:           | Hotogriotot   | Ψ1,Ε17.00              | Ψ1,000.00   |
| 8801FL               | Passage   | \$1,036.00             | \$1,060.00  |
| 8802FL               | Privacy   | \$1,079.00             | \$1,103.00  |
| 8828FL               | Exit  | \$1,036.00             | \$1,060.00  |
| 8835FL               | Exit with Thumbturn   | \$1,036.00             | \$1,000.00  |
| 8862FL               | Bathroom  | \$1,054.00             | \$1,078.00  |
| 8865FL               | Bathroom with Thumbturn   | \$1,067.00             | \$1,078.00  |
| 8866FL               | Passage Lock w/ Indicator (VXX option add pg 56 also applies)     | \$1,054.00             | \$1,078.00  |
| DUMMY TRIM:          | 1 1 435486 FOOK W Indicator ( V/V/ option and pg oo also applies) | Ψ1,00 <del>4</del> .00 | 1 91,010.00   |
| 855FL                | Single  | \$464.50               | \$476.50  |
| 838AFL               | Pair  | \$929.00               | \$953.00  |
|                      | Pair (Strike available upon request)                              | \$959.00               | \$983.00  |
|                      | I all ( Strike avaitable upor request )                           | Y 7J7.UU               | ¥700.00   |
| 838BFL<br>8870FLDT   |   |                        |   |
| 8870FLDT<br>8871FLDT | Plain<br>Latchbolt  | \$1,036.00             | \$1,060.00  |

<sup>1.</sup> Price Includes Hotel Indicator.

<sup>2.</sup> Levers and Escutcheons are Nickel Plated to Match Stainless Steel.

<sup>3.</sup> VN escutcheon available only with indicators. Must be ordered with "V" indicator options. See page 56 for more information. Option add also applies.



**LEVER DESIGN:** Hampton - HA **ROSE DESIGNS:** R3, R4, R5, R6, R7, R8, R9

**ESCUTCHEON DESIGNS:** E3, E4,

 ${\sf Copenhagen-R} \qquad \qquad {\sf Camden-CN, VN^2}$ 

| MODEL#                | PRODUCT DESCRIPTION   | ROSE TRIM<br>605 606<br>619 625 626 | ESCUTCHEON TRIM<br>605 606<br>619 625 626 |
|-----------------------|---|-------------------------------------|---|
| SINGLE CYLINDER:      |   |                                     |   |
| 8805FL                | Storeroom or Closet   |                                     |   |
| 8807FL                | Entrance  | \$1,136.00                          | \$1,254.00                                |
| 8808FL                | Classroom   |                                     |   |
| 8809FL                | Classroom or Office with Thumbturn                            | \$1,149.00                          | \$1,267.00                                |
| 8824FL                | Holdback  |                                     |   |
| 8829FL                | Closet  | \$1,136.00                          | \$1.0E4.00                                |
| 8833FL                | Exit  | \$1,130.00                          | \$1,254.00                                |
| 8834FL                | All Purpose   |                                     |   |
| 8864FL <sup>3</sup>   | Bathroom with Indicator                                       | \$1,335.00                          | \$1,453.00                                |
| SINGLE CYLINDER WI    | TH DEADBOLT:  |                                     |   |
| 8822FL                | Dormitory   |                                     |   |
| 8823FL                | Storeroom   |                                     |   |
| 8840FL                | Storeroom   |                                     |   |
| 8847FL                | Entrance or Apartment   | \$1,161.00                          | \$1,279.00                                |
| 8860FL                | Entrance or Storeroom   |                                     |   |
| 8861FL                | Dormitory or Storeroom  |                                     |   |
| 8867FL                | Dormitory or Exit   |                                     |   |
| OUBLE CYLINDER:       |   |                                     |   |
| 8808-2FL              | Classroom   |                                     | \$1,358.00                                |
| 8817-2FL              | Apartment, Exit or Public Toilet                              | 44.04.0.00                          |   |
| 8830-2FL              | Asylum  | \$1,240.00                          |   |
| 8834-2FL              | All Purpose   |                                     |   |
| OUBLE CYLINDER WIT    | TH DEADBOLT:  |                                     |   |
| 8811-2FL              | Classroom Deadbolt  |                                     |   |
| 8812-2FL              | Classroom Security  | 44.07.5.00                          | 44.707.00                                 |
| 8818-2FL              | Classroom Security Intruder                                   | \$1,265.00                          | \$1,383.00                                |
| 8860-2FL              | Entrance or Storeroom   |                                     |   |
| HOTEL/MOTEL:          |   |                                     | <u> </u>                                  |
| 8820FL <sup>1,3</sup> | Hotel/Motel   | *1.007.00                           | 41 (01 00                                 |
| 8827FL <sup>1.3</sup> | Hotel/Motel   | \$1,283.00                          | \$1,401.00                                |
| 8832FL                | Hotel/Motel   | \$1,257.00                          | \$1,375.00                                |
| ION-KEYED:            |   | ,                                   | <u>'</u>                                  |
| 8801FL                | Passage   | \$1,014.00                          | \$1,132.00                                |
| 8802FL                | Privacy   | \$1,057.00                          | \$1,175.00                                |
| 8828FL                | Exit  | \$1,014.00                          | \$1,132.00                                |
| 8835FL                | Exit with Thumbturn   | \$1,052.00                          | \$1,170.00                                |
| 8862FL                | Bathroom  | \$1,032.00                          | \$1,150.00                                |
| 8865FL                | Bathroom with Thumbturn                                       | \$1,045.00                          | \$1,163.00                                |
| 8866FL                | Passage Lock w/ Indicator (VXX option add pg 56 also applies) | \$1,032.00                          | \$1,150.00                                |
| DUMMY TRIM:           |   | , ,, - 32.00                        | , ,,,,,,,,,,,,,,,,,,,,,,,,,,,,,,,,,,,,,   |
| 855FL                 | Single  | \$453.50                            | \$512.50                                  |
| 838AFL                | Pair  | \$907.00                            | \$1,025.00                                |
| 838BFL                | Pair (Strike available upon request)                          | \$937.00                            | \$1,055.00                                |
| 8870FLDT              | Plain   | Ψ701.00                             | ¥ 1,000.00                                |
| 8871FLDT              | Latchbolt   | \$1,014.00                          | \$1,132.00                                |
| OOT II LDT            | Latchbolt x Deadbolt  | \$1,014.00                          | \$1,132.00                                |

<sup>1.</sup> Price Includes Hotel Indicator.

When Ordering: Specify design, function, hand finish and trim.

<sup>2.</sup> VN escutcheon available only with indicators. Must be ordered with "V" indicator options. See page 56 for more information. Option add also applies.

<sup>3.</sup> Not available with R9 rose.



KNOB DESIGN: Copenhagen - CO

**ROSE DESIGNS:** Copenhagen - R R3, R4, R5, R6, R7, R8, R9

| MODEL#            | PRODUCT DESCRIPTION   | 613E 626<br>BSP WSP | 605 606 611 61<br>618 619 625<br>629³ 630³ 693 |  |
|-------------------|---|---------------------|--|--|
| SINGLE CYLINDER:  |   |                     | <u> </u>                                       |  |
| 8805              | Storeroom or Closet   |                     |  |  |
| 8807              | Entrance  | \$938.00            | \$962.00                                       |  |
| 8808              | Classroom   |                     |  |  |
| 8809              | Classroom or Office with Thumbturn                            | \$951.00            | \$975.00                                       |  |
| 8824              | Holdback  | 7.2                 | 7110100  |  |
| 8829              | Closet  | -                   |  |  |
| 8833              | Exit  | \$938.00            | \$962.00                                       |  |
| 8834              | All Purpose   |                     |  |  |
| 88644             | Bathroom with Indicator                                       | \$1,137.00          | \$1,161.00                                     |  |
| SINGLE CYLINDER W |   | <b>41)101100</b>    | Ţ 1,101100                                     |  |
| 8822              | Dormitory   |                     |  |  |
| 8823              | Storeroom   | \$963.00            | \$987.00                                       |  |
| 8831 <sup>2</sup> | Detention   | \$1,084.00          | \$1,108.00                                     |  |
| 8840              | Storeroom   | Ψ1,004.00           | Ψ1,100.00                                      |  |
| 8847              | Entrance or Apartment   | -                   |  |  |
| 8860              | Entrance or Storeroom   | \$963.00            | \$987.00                                       |  |
| 8861              | Dormitory or Storeroom  | 7,700.00            |  |  |
| 8867              | Dormitory or Sxit   | _                   |  |  |
| DOUBLE CYLINDER:  | Dominiory of Exit   |                     |  |  |
|                   | Oleanna   |                     |  |  |
| 8808-2<br>8817-2  | Classroom   | _                   | \$1,066.00                                     |  |
|                   | Apartment, Exit or Public Toilet                              | \$1,042.00          |  |  |
| 8830-2            | Asylum  | _                   |  |  |
| 8834-2            | All Purpose   |                     |  |  |
| DOUBLE CYLINDER W |   |                     |  |  |
| 8811-2            | Classroom Deadbolt  |                     | \$1,091.00                                     |  |
| 8812-2            | Classroom Security  | \$1,067.00          |  |  |
| 8818-2            | Classroom Security Intruder                                   |                     | , ,,,,,,,,,,,,,,,,,,,,,,,,,,,,,,,,,,,,,        |  |
| 8860-2            | Entrance or Storeroom   |                     |  |  |
| HOTEL/MOTEL:      |   |                     |  |  |
| 88201,4           | Hotel/Motel   | \$1,085.00          | \$1,109.00                                     |  |
| 88271,4           | Hotel/Motel   | \$1,065.00          | \$1,107.00                                     |  |
| 8832              | Hotel/Motel   | \$1,059.00          | \$1,083.00                                     |  |
| NON-KEYED:        |   |                     |  |  |
| 8801              | Passage   | \$816.00            | \$840.00                                       |  |
| 8802              | Privacy   | \$859.00            | \$883.00                                       |  |
| 8828              | Exit  | \$816.00            | \$840.00                                       |  |
| 8835              | Exit with Thumbturn   | \$854.00            | \$878.00                                       |  |
| 8862              | Bathroom  | \$834.00            | \$858.00                                       |  |
| 8865              | Bathroom with Thumbturn                                       | \$847.00            | \$871.00                                       |  |
| 8866              | Passage Lock w/ Indicator (VXX option add pg 56 also applies) | \$834.00            | \$858.00                                       |  |
| DUMMY TRIM:       | ,                       | 1                   |  |  |
| 855               | Single  | \$354.50            | \$366.50                                       |  |
|                   | Pair  | \$709.00            | \$733.00                                       |  |
| 8.564             |   | \$739.00            | \$763.00                                       |  |
| 836A<br>836B      | Pair i Strike availanie linon redileet i                      |                     |  |  |
| 836B              | Pair (Strike available upon request)                          | \$137.00            | \$100.00                                       |  |
|                   | Plain Latchbolt   | \$816.00            | \$840.00                                       |  |

<sup>1.</sup> Price Includes Hotel Indicator.

<sup>2.</sup> Price Includes Heat-Treated Base and Torx®.

<sup>3.</sup> Knobs are Nickel Plated to Match Stainless Steel.

<sup>4.</sup> Not available with R9 rose.



**KNOB DESIGN:** Copenhagen - CO **ESCUTCHEON DESIGNS:** Camden - CN

|                             | E3, E4, VN <sup>4</sup>                                       |   |   |
|-----------------------------|---|---|---|
| MODEL # PRODUCT DESCRIPTION |   | 613E 626<br>BSP WSP                     | 605 606 611 612<br>618 619 625<br>629³ 630³ 693 |
| SINGLE CYLINDER:            | <u>'</u>  |   | '   |
| 8805                        | Storeroom or Closet   |   |   |
| 8807                        | Entrance  | \$960.00                                | \$984.00  |
| 8808                        | Classroom   |   |   |
| 8809                        | Classroom or Office with Thumbturn                            | \$973.00                                | \$997.00  |
| 8824                        | Holdback  |   |   |
| 8829                        | Closet  | 00/0.00                                 | 6007.00   |
| 8833                        | Exit  | \$960.00                                | \$984.00  |
| 8834                        | All Purpose   |   |   |
| 8864                        | Bathroom with Indicator                                       | \$1,159.00                              | \$1,183.00                                      |
| SINGLE CYLINDER W           | /ITH DEADBOLT:  | . ,                                     | . ,   |
| 8822                        | Dormitory   | 4005.00                                 | d4 000 00                                       |
| 8823                        | Storeroom   | \$985.00                                | \$1,009.00                                      |
| 8831 <sup>2</sup>           | Detention   | \$1,106.00                              | \$1,130.00                                      |
| 8840                        | Storeroom   | ,                                       | . ,   |
| 8847                        | Entrance or Apartment   |   |   |
| 8860                        | Entrance or Storeroom   | \$985.00                                | \$1,009.00                                      |
| 8861                        | Dormitory or Storeroom  | ,,,,,,,,,,,,,,,,,,,,,,,,,,,,,,,,,,,,,,, | ψ1,007.00                                       |
| 8867                        | Dormitory or Exit   |   |   |
| OUBLE CYLINDER:             |   |   |   |
| 8808-2                      | Classroom   |   |   |
| 8817-2                      | Apartment, Exit or Public Toilet                              |   | \$1,088.00                                      |
| 8830-2                      | Asylum  | \$1,064.00                              |   |
| 8834-2                      | All Purpose   |   |   |
| OUBLE CYLINDER W            |   |   |   |
| 8811-2                      | Classroom Deadbolt  |   |   |
| 8812-2                      | Classroom Security  |   | \$1,113.00                                      |
| 8818-2                      | Classroom Security Intruder                                   | \$1,089.00                              |   |
| 8860-2                      | Entrance or Storeroom   |   |   |
| HOTEL/MOTEL:                | Entituries of otororoom                                       |   |   |
| 8820¹                       | Hotel/Motel   |   |   |
| 8827 <sup>1</sup>           | Hotel/Motel   | \$1,107.00                              | \$1,131.00                                      |
| 8832                        | Hotel/Motel   | \$1,081.00                              | \$1,105.00                                      |
| ION-KEYED:                  | HoteyMotet  | Ψ1,001.00                               | \$1,100.00                                      |
| 8801                        | Passage   | \$838.00                                | \$862.00  |
| 8802                        | Privacy   | \$881.00                                | \$905.00  |
| 8828                        |   | \$838.00                                | \$862.00  |
| <br>8835                    | Exit Exit with Thumbturn                                      | \$876.00                                | \$900.00  |
| 8862                        | Bathroom  | \$856.00                                | \$880.00  |
| 8865                        | Bathroom with Thumbturn                                       | \$869.00                                | \$893.00  |
| 8866                        | Passage Lock w/ Indicator (VXX option add pg 56 also applies) | \$856.00                                | \$880.00  |
| DUMMY TRIM:                 | I googke fock M limicator (AVV obtion and bk og gred abblies) | 1 9000.00                               | J 2000.00                                       |
| 855                         | Single  | \$365.50                                | \$377.50  |
|                             | Single  |   |   |
| 836A                        | Pair  Pair (Strike evailable upon request)                    | \$731.00                                | \$755.00  |
| 836B                        | Pair (Strike available upon request)                          | \$761.00                                | \$785.00  |
| 8870DT                      | Plain   | 6070.00                                 | 60/0.00   |
| 8871DT                      | Latchbolt  Latchbolt × Deadbolt                               | \$838.00                                | \$862.00  |

<sup>1.</sup> Price Includes Hotel Indicator.

<sup>2.</sup> Price Includes Heat Treated Base and TORX®.

<sup>3.</sup> Knobs and Escutcheons are Nickel Plated to match Stainless Steel.

<sup>4.</sup> VN escutcheon available only with indicators. Must be ordered with "V" indicator options. See page 56 for more information. Option add also applies.

# 8800FL Series Mortise Deadlocks With A/F, Cylinders & Thumbturns



| MODEL#     | PRODUCT DESCRIPTION            | ALL<br>FINISHES |
|------------|--------------------------------|-----------------|
| DEADLOCKS: |                                |                 |
| 8813ST     | Single Cylinder with Thumbturn | \$533.00        |
| 8813ST-2   | Double Cylinder with Thumbturn | \$637.00        |
| 8814       | Single Cylinder                | \$467.00        |
| 8814-2     | Double Cylinder                | \$571.00        |
| 8815       | Single Cylinder with Thumbturn | \$533.00        |
| 8833-2     | Double Cylinder                | \$571.00        |

Note: Add \$22.00 for CN Escutcheon Trim. Not available with E3, E4 escutcheons.

# 8800 Series Mortise Lock Components



Refer to the 8800 Series catalog for information on function availability.

#### **INDICATOR OPTIONS:**

| DESCRIPTION   | SPECIFY OPTION CODE | OPTION ADD                 |
|---|---------------------|----------------------------|
| Single Indicator Outside - Unlocked/Locked - Green/Red  | V10                 |                            |
| Single Indicator Outside - Vacant/Occupied - Green/Red  | V20                 |                            |
| Single Indicator Outside - Icons Only - Green/Red   | V30                 |                            |
| Single Indicator Outside - Unlocked/Locked - White/Red  | V40                 |                            |
| Single Indicator Outside - Vacant/Occupied - White/Red  | V50                 | Add \$165.00 per lockset   |
| Single Indicator Outside - Icons Only - White/Red   | V60                 | Add \$165.00 per tockset   |
| Single Indicator Inside - Unlocked/Locked - Green/Red   | V01                 |                            |
| Single Indicator Inside - Icons Only - Green/Red  | V03                 |                            |
| Single Indicator Inside - Unlocked/Locked - White/Red   | V04                 |                            |
| Single Indicator Inside - Icons Only - White/Red  | V06                 |                            |
| Double Indicator - Unlocked/Locked - Green/Red (Outside) Unlocked/Locked - Green/Red (Inside)   | V11                 |                            |
| Double Indicator - Vacant/Occupied - Green/Red (Outside) Unlocked/Locked - Green/Red (Inside)   | V21                 |                            |
| Double Indicator - Icons Only - Green/Red (Outside) Icons Only - Green/Red (Inside)   | V33                 | A -1-1 6770 00 1 1 t       |
| Double Indicator - Unlocked/Locked - White/Red (Outside) Unlocked/Locked - White/Red (Inside)   | V44                 | Add \$330.00 per lockset   |
| Double Indicator - Vacant/Occupied - White/Red (Outside) Unlocked/Locked - White/Red (Inside)   | V54                 |                            |
| Double Indicator - Icons Only - White/Red (Outside) Icons Only - White/Red (Inside)   | V66                 |                            |
| Privacy Indicator - Single Indicator Outside, 8802, 8862 functions only - Green/Red Icons   | IND                 | Add 6100 00 per le alicent |
| Cylinder Indicator - Single Indicator Outside, 8818-2, 8822, 8832 functions only - Green/Red Icons (not available with R3, R4, R5 or R9 rose) | CIND                | Add \$180.00 per lockset   |
| Outside Engraving with "Lock" and Directional Arrow (Specify Handing)   | EMA                 | Add 640.00 man la alicat   |
| Inside Engraving with "Lock" and Directional Arrow (Specify Handing)  | EMB                 | Add \$60.00 per lockset    |
| Engraving Both Sides with "Lock" and Directional Arrow (Specify Handing)  | EMC                 | Add \$120.00 per lockset   |

### FRENCH OPTIONS FOR V SERIES INDICATORS:

| DESCRIPTION  | SPECIFY OPTION CODE | OPTION ADD               |
|--|---------------------|--------------------------|
| Single Indicator Outside - Ouvert/Fermé - Green/Red                                      | V10F                |                          |
| Single Indicator Outside - Libre/Occupée - Green/Red                                     | V20F                | Add \$165.00 per lockset |
| Single Indicator Inside - Ouvert/Fermé - Green/Red                                       | V01F                |                          |
| Double Indicator - Ouvert/Fermé - Green/Red (outside) Ouvert/Fermé - Green/Red (inside)  | V11F                | Add \$330.00 per lockset |
| Double Indicator - Ouvert/Fermé - Green/Red (outside) Libre/Occupée - Green/Red (inside) | V21F                | Add \$330.00 per tockset |

## SECTIONAL TRIM RETROFIT KITS FOR V SERIES INDICATORS:

| DESCRIPTION                     | MODEL#              | LIST PRICE |  |
|---------------------------------|---------------------|------------|--|
| Keyed Functions                 | YA190, YA191, YA192 |            |  |
| Cointurn for Emergency Override | YA193               | \$270.00   |  |
| Thumbturn                       | YA194, YA196, YA198 | \$270.00   |  |
| No Input - Blank                | YA197               |            |  |

#### **NOTES**

When ordering sectional trim retrofit kits, specify finish, hand and V code required. i.e. YA190 x RH x 626 x V01.

Kits accommodate indicators on one side of the door only. If indicators are required for both sides, 2 kits must be ordered as required by function. For escutcheon retrofit kits, specify TP(function), trim, hand, finish and V code required. See page 58 for pricing, add for indicator also applies.

## SECTIONAL TRIM RETROFIT KITS FOR IND/CIND INDICATORS:

| MODEL# | DESCRIPTION   | LIST PRICE |
|--------|---|------------|
| IND-K  | Retrofit Kit Used with Sectional Trim Only for 8802(FL) and 8862(FL). Specify Finish.   |            |
| CIND-K | Retrofit Kit Used with Sectional Trim Only for 8818-2(FL), 8822(FL) and 8832(FL). Specify Finish. Not available for use with R3, R4, R5, or R9 roses. | \$180.00   |

See page 59 for indicator escutcheons only.

# Mortise Lock Components



## MORTISE LOCK BODIES (WITH ARMOR FRONT AND STRIKE)

| FUNCTION | LOCKBODY MODEL# | LIST PRICE    |
|----------|-----------------|---------------|
| LEVERS:  |                 |               |
| 8801FL   | LBDY8801FL      | \$480.00      |
| 8802FL   | LBDY8802FL      | \$608.00      |
| 8805FL   | LBDY8805FL      |               |
| 8807FL   | LBDY8807FL      |               |
| 8808FL   | LBDY8808FL      | مدد م         |
| 8809FL   | LBDY8809FL      | \$555.00      |
| 8864FL   | LBDY8864FL      |               |
| 8808-2FL | LBDY8808FL      |               |
| 8811-2FL | LBDY8811FL      | A ( 0 0 0 0 0 |
| 8812-2FL | LBDY8812FL      | \$608.00      |
| 8817-2FL | LBDY8817FL      | \$555.00      |
| 8818-2FL | LBDY8818FL      |               |
| 8820FL   | LBDY8820FL      |               |
| 8822FL   | LBDY8822FL      |               |
| 8823FL   | LBDY8823FL      |               |
| 8824FL   | LBDY8824FL      | 0,00,00       |
| 8827FL   | LBDY8827FL      | \$608.00      |
| 8832FL   | LBDY8832FL      |               |
| 8835FL   | LBDY8835FL      |               |
| 8840FL   | LBDY8840FL      |               |
| 8847FL   | LBDY8847FL      |               |
| 8828FL   | LBDY8828FL      | \$484.00      |
| 8829FL   | LBDY8829FL      | \$555.00      |
| 8830-2FL | LBDY8830FL      | \$592.00      |
| 8833FL   | LBDY8833FL      |               |
| 8833-2FL | LBDY8833FL      | 4555.00       |
| 8834FL   | LBDY8834FL      | \$555.00      |
| 8834-2FL | LBDY8834FL      |               |
| 8860FL   | LBDY8860FL      |               |
| 8860-2FL | LBDY8860FL      | \$592.00      |
| 8861FL   | LBDY8861FL      |               |
| 8862FL   | LBDY8862FL      |               |
| 8865FL   | LBDY8865FL      | \$555.00      |
| 8866FL   | LBDY8866FL      |               |
| 8867FL   | LBDY8867FL      | \$592.00      |

| FUNCTION | LOCKBODY MODEL# | LIST PRICE |  |  |
|----------|-----------------|------------|--|--|
| KNOBS:   |                 |            |  |  |
| 8801     | LBDY8801        | \$480.00   |  |  |
| 8802     | LBDY8802        | \$608.00   |  |  |
| 8805     | LBDY8805        |            |  |  |
| 8807     | LBDY8807        |            |  |  |
| 8808     | LBDY8808        | \$555.00   |  |  |
| 8809     | LBDY8809        | \$555.00   |  |  |
| 8864     | LBDY8864        |            |  |  |
| 8808-2   | LBDY8808        |            |  |  |
| 8811-2   | LBDY8811        | \$608.00   |  |  |
| 8812-2   | LBDY8812        | \$606.00   |  |  |
| 8817-2   | LBDY8817        | \$555.00   |  |  |
| 8818-2   | LBDY8818        |            |  |  |
| 8820     | LBDY8820        |            |  |  |
| 8822     | LBDY8822        |            |  |  |
| 8823     | LBDY8823        |            |  |  |
| 8824     | LBDY8824        | 640000     |  |  |
| 8827     | LBDY8827        | \$608.00   |  |  |
| 8832     | LBDY8832        |            |  |  |
| 8835     | LBDY8835        |            |  |  |
| 8840     | LBDY8840        |            |  |  |
| 8847     | LBDY8847        |            |  |  |
| 8828     | LBDY8828        | \$484.00   |  |  |
| 8829     | LBDY8829        | \$555.00   |  |  |
| 8830-2   | LBDY8830        | ¢502.00    |  |  |
| 8831     | LBDY8831        | \$592.00   |  |  |
| 8833     | LBDY8833        |            |  |  |
| 8833-2   | LBDY8833        | \$555.00   |  |  |
| 8834     | LBDY8834        | \$555.00   |  |  |
| 8834-2   | LBDY8834        |            |  |  |
| 8860     | LBDY8860        |            |  |  |
| 8860-2   | LBDY8860        | \$592.00   |  |  |
| 8861     | LBDY8861        |            |  |  |
| 8862     | LBDY8862        |            |  |  |
| 8865     | LBDY8865        | \$555.00   |  |  |
| 8866     | LBDY8866        |            |  |  |
| 8867     | LBDY8867        | \$592.00   |  |  |

**NOTE:** Trim priced separately.

Armor Fronts and Strikes included with lockbodies only. Finish must be specified. Cylinders are not furnished with lock bodies; cylinders must be ordered separately.

| PART NUMBER                 | LOCK FUNCTION  | ALL FINISHES |  |
|-----------------------------|--|--------------|--|
| ARMOR FRONT & STRIKE PACKS: |  |              |  |
| 50-0020-8801-FIN            | 8801, 8862, 8865, 8866                               |              |  |
| 50-0020-8802-FIN            | 8802, 8811, 8822, 8823, 8860, 8861                   |              |  |
| 50-0020-8805-FIN            | 8805, 8808, 8809, 8817, 8828, 8829, 8830, 8833, 8864 |              |  |
| 50-0020-8807-FIN            | 8807   |              |  |
| 50-0020-8813-FIN            | 8813, 8814, 8815                                     | \$80.00      |  |
| 50-0020-8820-FIN            | 8812, 8818, 8820, 8831, 8832, 8835                   |              |  |
| 50-0020-8824-FIN            | 8824, 8834, 8834-2                                   |              |  |
| 50-0020-8847-FIN            | 8827, 8847   |              |  |
| 50-0020-8867-FIN            | 8867   |              |  |

# Mortise Lock Components



### **TRIM PACKS**

| PRODUCT<br>CODE  | PRODUCT DESCRIPTION                        | 613E 626<br>BSP WSP | 605 606 611 612<br>618 619 625<br>629' 630' 693 |  |
|------------------|--|---------------------|---|--|
| LEVERS WITH ROS  | SES:                                       |                     |   |  |
| AUR              | Specify "TP" with lock function and finish |                     |   |  |
| CRR              | Specify "TP" with lock function and finish | 0//1 00             | ά/ ΩΕ ΩΩ  |  |
| MOR              | Specify "TP" with lock function and finish | \$661.00            | \$685.00  |  |
| PBR              | Specify "TP" with lock function and finish |                     |   |  |
| ARR              | Specify "TP" with lock function and finish |                     |   |  |
| JNR              | Specify "TP" with lock function and finish | 4707.00             | \$817.00  |  |
| PNR              | Specify "TP" with lock function and finish | \$793.00            |   |  |
| VIR              | Specify "TP" with lock function and finish |                     |   |  |
| LEVERS WITH ESC  | CUTCHEONS2:                                |                     |   |  |
| AUCN or AUVN     | Specify "TP" with lock function and finish |                     | \$707.00  |  |
| CRCN or CRVN     | Specify "TP" with lock function and finish | 4407.00             |   |  |
| MOCN or MOVN     | Specify "TP" with lock function and finish | \$683.00            |   |  |
| PBCN or PBVN     | Specify "TP" with lock function and finish |                     |   |  |
| ARCN or ARVN     | Specify "TP" with lock function and finish |                     | \$839.00  |  |
| JNCN or JNVN     | Specify "TP" with lock function and finish | 4045.00             |   |  |
| PNCN or PNVN     | Specify "TP" with lock function and finish | \$815.00            |   |  |
| VICN or VIVN     | Specify "TP" with lock function and finish |                     |   |  |
| KNOB WITH ROSES: |  |                     |   |  |
| COR              | Specify "TP" with lock function and finish | \$639.00            | \$663.00  |  |
| KNOB WITH ESCU   | TCHEONS <sup>2</sup> :                     |                     |   |  |
| COCN or COVN     | Specify "TP" with lock function and finish | \$661.00            | \$685.00  |  |
|                  |  |                     |   |  |

When ordering trim packs, specify desired trim and "TP"  $\times$  lock function with desired finish. i.e. AUR  $\times$  TP8801  $\times$  626 1. Levers, Knobs and CN Escutcheons are Nickel Plated to match Stainless Steel.

<sup>2.</sup> VN escutcheon available only with indicators. Must be ordered with "V" indicator options. See page 56 for more information. Option add also applies.

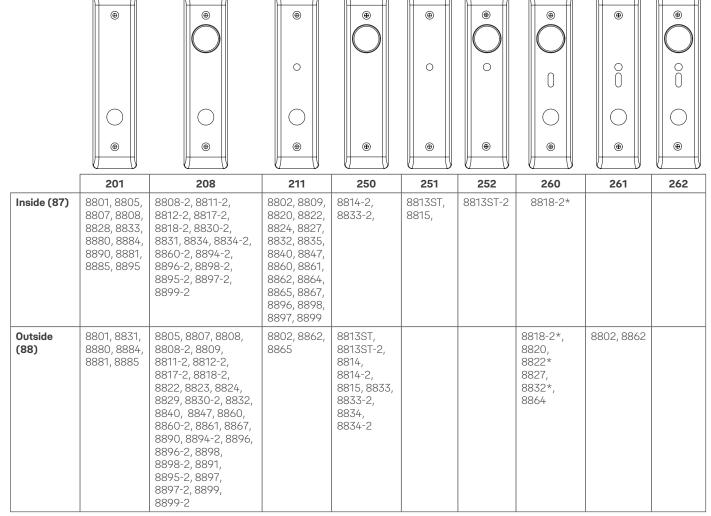


| MODEL#             | PRODUCT<br>DESCRIPTION | 613E 626<br>BSP WSP | 605 606 611 612<br>618 619 625<br>629 630 693 |  |
|--------------------|------------------------|---------------------|---|--|
| ESCUTCHEON PLATES: |                        |                     |   |  |
| CN87               | Inside                 | \$141.00            | \$145.00                                      |  |
| CN88               | Outside                | \$141.00            | \$145.00                                      |  |

| MODEL#   | PRODUCT<br>DESCRIPTION | 613E 626<br>BSP WSP | 605 606 611 612<br>618 619 625<br>629¹ 630¹ |  |  |
|----------|------------------------|---------------------|---|--|--|
| ESCUTCHE | ESCUTCHEON PLATES:     |                     |   |  |  |
| E3-88    | Outside                |                     |   |  |  |
| E3-87    | Inside                 | 6777.00             | 6750.00                                     |  |  |
| E4-88    | Outside                | \$334.00            | \$358.00                                    |  |  |
| E4-87    | Inside                 |                     |   |  |  |

**NOTE:** When ordering escutcheons separately, specify the model number of the escutcheon plate suffixed with the spacing number. The spacing number indicates the hole preparation in the escutcheon plate to coordinate with the lock functions.

- 211, 251 inside escutcheon include thumbturn
- 211 outside escutcheon has hole for emergency release tool
- 260, 261, & 262 used with CN escutcheon only. These are an assembly which includes indicator.
- 262 used with CN88 only
- 250, 251, & 252 are not available with E3 or 34 escutcheons
- 1. CN Escutcheons are Nickel Plated to match Stainless Steel.



<sup>\*</sup> Optional indicator escutcheon

When Ordering: Specify finish.



| OUTSIDE                    |          | INSIDE | 613E 626<br>BSP WSP | 605 606 611<br>612 618 619<br>625 629¹ 630¹ 693 |
|----------------------------|----------|--------|---------------------|---|
| LEVER HANDLES - PAIRS WITH | I SPINDI | LES:   |                     |   |
| CR904                      | X        | CR905  |                     |   |
| AU904                      | X        | AU905  |                     |   |
| M0904                      | X        | M0905  | \$501.00            | \$525.00  |
| PB904                      | X        | PB905  |                     |   |
| VI904                      | X        | VI905  |                     |   |
| AR902                      | X        | AR903  |                     |   |
| JN902                      | X        | JN903  | \$652.00            | \$676.00  |
| PN904                      | X        | PN905  |                     |   |

<sup>1.</sup> Levers are Nickel Plated to match Stainless Steel.

| OUTSIDE X INSIDE                     |  | ALL FINISHES |  |  |  |
|--------------------------------------|--|--------------|--|--|--|
| LEVER HANDLES - PAIRS WITH SPINDLES: |  |              |  |  |  |
| HA904 X HA905 \$689.00               |  |              |  |  |  |

| PRODUCT#                     | 613E 626<br>BSP WSP | 605 606 611<br>612 618 619<br>625 629¹ 630¹ 693 |  |
|------------------------------|---------------------|---|--|
| KNOBS – PAIRS WITH SPINDLES: |                     |   |  |
| C035S                        | \$457.00            | \$469.00  |  |

<sup>1.</sup> Knobs are Nickel Plated to match Stainless Steel.

| MODEL#           | PRODUCT DESCRIPTION    | 613E 626<br>BSP WSP | 605 606 611 612<br>618 619 625 629¹ 630¹ |
|------------------|------------------------|---------------------|--|
| ROSE ASSEMBLIES: |                        |                     |  |
| R3-505           | Inside                 |                     |  |
| R3-506           | Outside                |                     |  |
| R4-505           | Inside                 |                     |  |
| R4-506           | Outside                |                     |  |
| R5-505           | Inside                 |                     | \$130.00                                 |
| R5-506           | Outside                |                     |  |
| R6-505           | Inside                 | \$106.00            |  |
| R6-506           | Outside                | Ψ100.00             |  |
| R7-505           | Inside                 |                     |  |
| R7-506           | Outside                |                     |  |
| R8-505           | Inside                 |                     |  |
| R8-506           | Outside                |                     |  |
| R9-505           | Inside (Specify Hand)  |                     |  |
| R9-506           | Outside (Specify Hand) |                     |  |

| PRODUCT#     | PRODUCT<br>DESCRIPTION | 613E 626<br>BSP WSP | 605 606 611 612<br>618 619 625<br>629 630 693 |  |  |  |  |
|--------------|------------------------|---------------------|---|--|--|--|--|
| ROSES - EACH | ROSES - EACH:          |                     |   |  |  |  |  |
| CO505        | Inside Rose            | \$118.00            | \$122.00                                      |  |  |  |  |
| CO506        | Outside Rose           | \$110.00            | \$122.00                                      |  |  |  |  |

| PRODUCT#                  | PRODUCT DESCRIPTION          | ALL FINISHES |  |  |
|---------------------------|------------------------------|--------------|--|--|
| STANDARD THUMBTURN:       |                              |              |  |  |
| GF1824                    | Round Plate - with Thumbturn | \$81.00      |  |  |
| <b>EMERGENCY KEY P</b>    | LATES:                       |              |  |  |
| GF1826                    | Round Plate - Privacy        | 601.00       |  |  |
| GF1828                    | Round Plate - Blank          | \$81.00      |  |  |
| THUMBTURN FOR HA LEVER*:  |                              |              |  |  |
| 50-1824-0033              | For Rose 1-3/4" Door         | \$210.00     |  |  |
| SQUARE THUMBTURN & PLATE: |                              |              |  |  |
| 50-1824-0057              | For Rose 1-3/4" Door         | \$210.00     |  |  |

When Ordering: Specify finish.

<sup>\*</sup>For escutcheon trim, inside plate must be ordered. See page 59.

## Mortise Lock Parts



| MODEL # PRODUCT DESCRIPTION  |   | ALL FINISHES |  |
|------------------------------|---|--------------|--|
| STRIKES:                     |   |              |  |
| 2815                         | Latchbolt and Deadbolt, Curved Lip (8800)       |              |  |
| 2816                         | Latchbolt and Deadbolt, Flat Lip (8800)         | \$54.00      |  |
| 497B                         | Blank Filler Plate                              |              |  |
| 718 Open Back Strike (black) |   | \$221.00     |  |
| 202                          | 202 Strike Box                                  |              |  |
| 81-0071-8612-999             | Torx Screw Part Number for Strikes - 2 Required | \$3.00       |  |

**NOTE:** Standard strike pack does not include TORX screws.

| PART NUMBER   | LOCK FUNCTION  | ALL FINISHES |
|---------------|--|--------------|
| ARMOR FRONTS: |  |              |
| 50-8801-X219  | 8801, 8862, 8865, 8866                               |              |
| 50-8802-X219  | 8802, 8811, 8822, 8823, 8860, 8861                   |              |
| 50-8805-X219  | 8805, 8808, 8809, 8817, 8828, 8829, 8830, 8833, 8864 |              |
| 50-8807-X219  | 8807   |              |
| 50-8813-X219  | 8813, 8814, 8815                                     | \$44.00      |
| 50-8820-X219  | 8812, 8818, 8820, 8831, 8832, 8835                   |              |
| 50-8824-X219  | 8824, 8834, 8834-2                                   |              |
| 50-8847-X219  | 8827, 8847   |              |
| 50-8867-X219  | 8867   |              |
| 81-00X2-0404  | Armor Front Screw (each)                             | \$0.44       |

For "X" in part number, specify finish required:

Example = 50-8847-7219 would be used for an 8847 mortise lock in 630 finish.

| MODEL#      | PRODUCT DESCRIPTION  | ALL FINISHES |  |  |
|-------------|--|--------------|--|--|
| SPINDLE (PA | SPINDLE (PARTS):   |              |  |  |
| 1173L       | Straight Spindle 3/8" (P/N varies by door thickness)                 |              |  |  |
| 1178L       | Swivel Spindle 3/8" for Lever x Lever (P/N varies by door thickness) | \$63.00      |  |  |
| F1198       | Threaded Hook Spindle 3/8" (P/N 50-1198-0007-48)                     |              |  |  |
| DUMMY SPIN  | DUMMY SPINDLE (PARTS):   |              |  |  |
| 1424        | Dummy Spindle Assembly - Standard Trim (P/N 50-1424-0003-048)        | \$54.00      |  |  |
| CR814F828   | Dummy Spindle Assembly - Reflections® Trim                           | \$54.00      |  |  |

| MODEL#        | PRODUCT DESCRIPTION                    | 612 626  |  |  |
|---------------|--|----------|--|--|
| RABBETED KITS | ):                                     |          |  |  |
| RK245         | Latchbolt & Deadbolt, 1-3/4" & 2" Door | \$320.00 |  |  |
| TOOLS:        | TOOLS:                                 |          |  |  |
| S1064         | Knob & Rose Wrench                     | \$4.40   |  |  |
| E203          | Emergency Key                          | \$3.94   |  |  |

<sup>-</sup> For 605, 606, 611, 612, 613, 618, 619, 625, 626, 693 or 722 substitute "X" with "2"

<sup>-</sup> For 629 or 630 substitute "X" with "7"

# Mortise Lock Parts



## **STATUS INDICATOR (PARTS)**

| PART NO.   | DESCRIPTION  | LIST PRIC    |  |
|--|--|--------------|--|
| 81-0472-4000 x Finish  | Sectional Cylinder Plate Only (cylinder not included)  | \$118.00     |  |
| 31-0471-4000 x Finish  | Sectional Cointurn Plate Only (cointurn not included)  | \$116.00     |  |
| 50-8800-0364 x Finish Sectional Thumbturn Plate Only (assembly includes thumbturn) |  | 6110.00      |  |
| 81-0473-4000 x Finish  | Sectional No Input-Blank Plate Only  | \$118.00     |  |
| 81-0749-9000   | Indicator Retaining Pad (sectional)  | <b>AF 00</b> |  |
| 856F049  | Indicator Window   | \$5.00       |  |
| 50-8800-9328   | Indicator Spindle Cam - Thumbturn  |              |  |
| 50-8800-0346   | Indicator Spindle Cam - Thumbturn Overtravel   |              |  |
| 50-8800-7335   | Indicator Spindle Cam - Cylinder / No Input-Blank (1-3/4" door thickness)                            |              |  |
| 50-8800-7336   | Indicator Spindle Cam - Cylinder / No Input-Blank (1-3/8" door thickness)                            |              |  |
| 50-8800-7337   | Indicator Spindle Cam - Cylinder / No Input-Blank (2-1/4" door thickness)                            |              |  |
| 50-8800-7338   | Indicator Spindle Cam - Cylinder / No Input-Blank (door thickness greater than 2-1/4", must specify) | \$17.00      |  |
| 50-8800-0378   | Indicator Spindle Cam - Cylinder Overtravel (1-3/4" door thickness)                                  |              |  |
| 50-8800-0379   | Indicator Spindle Cam - Cylinder Overtravel (1-3/8" door thickness)                                  |              |  |
| 50-8800-0380   | Indicator Spindle Cam - Cylinder Overtravel (2-1/4" door thickness)                                  |              |  |
| 50-8800-0381   | Indicator Spindle Cam - Cylinder Overtravel (door thickness greater than 2-1/4", must specify)       |              |  |
| 50-8800-7339 x finish  | Indicator Spindle Cam - Cointurn (1-3/4" door thickness)   |              |  |
| 50-8800-7340 x finish  | nish Indicator Spindle Cam - Cointurn (1-3/8" door thickness)  |              |  |
| 50-8800-7341 x finish  | Indicator Spindle Cam - Cointurn (2-1/4" door thickness)   | \$20.00      |  |
| 50-8800-7342 x finish  | Indicator Spindle Cam - Cointurn (door thickness greater than 2-1/4", must specify)                  |              |  |
| 82-5602-4000   | Indicator Display Assembly - Unlocked/Locked, Green/Red  |              |  |
| 82-5603-4000   | Indicator Display Assembly - Vacant/Occupied, Green/Red  |              |  |
| 82-5604-4000   | Indicator Display Assembly - Unlocked Icon/Locked Icon, Green/Red                                    |              |  |
| 82-5605-4000   | Indicator Display Assembly - Unlocked/Locked, White/Red  | 601.00       |  |
| 82-5606-4000   | Indicator Display Assembly - Vacant/Occupied, White/Red  | \$81.00      |  |
| 82-5607-4000   | Indicator Display Assembly - Unlocked Icon/Locked Icon, White/Red                                    |              |  |
| 82-5684-4000   | Indicator Display Assembly - Ouvert/Fermé, Green/Red   |              |  |
| 82-5685-4000   | Indicator Display Assembly - Libre/Occupée, Green/Red  |              |  |
| 855F638  | VN Escutcheon Indicator Backing Plate  | \$5.00       |  |
| 855F658  | Sectional Indcator Surface Mount Backing Plate   | \$16.00      |  |
| 858F517 x Finish   | VN Escutcheon Indicator Screw Pack - Phillips, 1-3/4" Door   |              |  |
| 858F50M x Finish   | VN Escutcheon Indicator Screw Pack - Phillips, 1-3/8" Door   |              |  |
| 858F52M x Finish VN Escutcheon Indicator Screw Pack - Phillips, 2" Door            |  | 61/, 00      |  |
| 858F53M x Finish VN Escutcheon Indicator Screw Pack - Phillips, 2-1/4" Door        |  | \$14.00      |  |
| 858F55M x Finish VN Escutcheon Indicator Screw Pack - Phillips, 2-1/2" Door        |  |              |  |
| 858F497 x Finish   | Sectional Indicator Screw Pack - Phillips & Torx, All Doors  |              |  |
| 50-8800-9343   | Sectional Indicator Template Kit   | \$18.00      |  |

## 8800FL Series Electrified Mortise Locks



**LEVER DESIGNS:** Augusta - AU **ROSE DESIGNS:** Copenhagen - R R3, R4, R5, R6, R7, R8, R9 Pacific Beach - PB

Monroe - MO Carmel - CR

| MODEL#          | PRODUCT DESCRIPTION | 613E 626<br>BSP WSP | 605 606 611<br>612 618 619<br>625 629' 630' 693 |  |
|-----------------|---------------------|---------------------|---|--|
| SINGLE CYLINDER | :                   |                     |   |  |
| 8890FL          | Fail Safe           | \$1,299.00          | \$1,323.00                                      |  |
| 8891FL          | Fail Secure         | \$1,299.00          | \$1,323.00                                      |  |
| SINGLE CYLINDE  | R WITH DEADBOLT:    |                     |   |  |
| 8896FL          | Fail Safe           |                     |   |  |
| 8897FL          | Fail Secure         | \$1,324.00          | \$1,348.00                                      |  |
| 8898FL          | Fail Safe           | \$1,324.00          |   |  |
| 8899FL          | Fail Secure         |                     |   |  |
| DOUBLE CYLINDEI | ₹:                  |                     |   |  |
| 8894-2FL        | Fail Safe           | \$1,403.00          | \$1,427.00                                      |  |
| 8895-2FL        | Fail Secure         | \$1,403.00          |   |  |
| DOUBLE CYLINDE  | R WITH DEADBOLT:    |                     |   |  |
| 8896-2FL        | Fail Safe           |                     | \$1,452.00                                      |  |
| 8897-2FL        | Fail Secure         | \$1 429 00          |   |  |
| 8898-2FL        | Fail Safe           | \$1,428.00          |   |  |
| 8899-2FL        | Fail Secure         |                     |   |  |
| NO CYLINDER OVE | RRIDE:              |                     |   |  |
| 8880FL          | Fail Safe           |                     | \$1,210,00                                      |  |
| 8881FL          | Fail Secure         | \$110E 00           |   |  |
| 8884FL          | Fail Safe           | \$1,195.00          | \$1,219.00                                      |  |
| 8885FL          | Fail Secure         |                     |   |  |

**LEVER DESIGNS: ESCUTCHEON DESIGNS:** Augusta - AU Pacific Beach - PB Camden - CN Monroe - MO Carmel - CR E3, E4

| MODEL#                | PRODUCT DESCRIPTION | 613E 626<br>BSP WSP | 605 606 611<br>612 618 619<br>625 629' 630' 693 |  |
|-----------------------|---------------------|---------------------|---|--|
| SINGLE CYLINDER       | :                   |                     |   |  |
| 8890FL                | Fail Safe           | ¢1 721 00           | \$1.74E.00                                      |  |
| 8891FL                | Fail Secure         | \$1,321.00          | \$1,345.00                                      |  |
| SINGLE CYLINDE        | R WITH DEADBOLT:    |                     |   |  |
| 8896FL                | Fail Safe           |                     |   |  |
| 8897FL                | Fail Secure         | \$1,346.00          | \$1,370.00                                      |  |
| 8898FL                | Fail Safe           | \$1,340.00          | \$1,370.00                                      |  |
| 8899FL                | Fail Secure         |                     |   |  |
| DOUBLE CYLINDE        | R:                  |                     |   |  |
| 8894-2FL              | Fail Safe           | \$1,425.00          | \$1,440,00                                      |  |
| 8895-2FL              | Fail Secure         | \$1,425.00          | \$1,449.00                                      |  |
| <b>DOUBLE CYLINDS</b> | ER WITH DEADBOLT:   |                     |   |  |
| 8896-2FL              | Fail Safe           |                     |   |  |
| 8897-2FL              | Fail Secure         | \$1,450.00          | \$1,474.00                                      |  |
| 8898-2FL              | Fail Safe           | \$1,430.00          | \$1,474.00                                      |  |
| 8899-2FL              | Fail Secure         |                     |   |  |
| NO CYLINDER OVE       | ERRIDE:             |                     |   |  |
| 8880FL                | Fail Safe           |                     |   |  |
| 8881FL                | Fail Secure         | ¢1 217 00           | \$1.27.1.00                                     |  |
| 8884FL                | Fail Safe           | \$1,217.00          | \$1,241.00                                      |  |
| 8885FL                | Fail Secure         |                     |   |  |

<sup>1.</sup> Levers and Escutcheons are Nickel Plated to match Stainless Steel.

## 8800FL Series Electrified Mortise Locks



**LEVER DESIGNS:** Arcadia - AR

Jefferson - JN

Pinehurst - PN Virginia - VI **ROSE DESIGNS:** Copenhagen - R

R3, R4, R5, R6, R7, R8, R9

| MODEL#          | PRODUCT DESCRIPTION | 613E 626<br>BSP WSP | 605 606 611<br>612 618 619<br>625 629' 630' 693 |  |
|-----------------|---------------------|---------------------|---|--|
| SINGLE CYLINDER | R:                  |                     |   |  |
| 8890FL          | Fail Safe           | \$1,457.00          | \$1,481.00                                      |  |
| 8891FL          | Fail Secure         | \$1,437.00          | \$1,481.00                                      |  |
| SINGLE CYLINDE  | R WITH DEADBOLT:    |                     |   |  |
| 8896FL          | Fail Safe           |                     |   |  |
| 8897FL          | Fail Secure         | \$1,482.00          | \$1.504.00                                      |  |
| 8898FL          | Fail Safe           | \$1,462.00          | \$1,506.00                                      |  |
| 8899FL          | Fail Secure         |                     |   |  |
| DOUBLE CYLINDE  | R:                  |                     |   |  |
| 8894-2FL        | Fail Safe           | \$1,561.00          | \$1 F0F 00                                      |  |
| 8895-2FL        | Fail Secure         | \$1,361.00          | \$1,585.00                                      |  |
| DOUBLE CYLIND   | ER WITH DEADBOLT:   |                     |   |  |
| 8896-2FL        | Fail Safe           |                     |   |  |
| 8897-2FL        | Fail Secure         | \$1,586.00          | \$1,610.00                                      |  |
| 8898-2FL        | Fail Safe           | \$1,380.00          | \$1,010.00                                      |  |
| 8899-2FL        | Fail Secure         |                     |   |  |
| NO CYLINDER OVI | ERRIDE:             |                     |   |  |
| 8880FL          | Fail Safe           |                     |   |  |
| 8881FL          | Fail Secure         | ¢1 757 00           | ¢1 777 00                                       |  |
| 8884FL          | Fail Safe           | \$1,353.00          | \$1,377.00                                      |  |
| 8885FL          | Fail Secure         |                     |   |  |

**LEVER DESIGNS:** Arcadia - AR

Arcadia - AR Jefferson - JN Pinehurst - PN Virginia - VI **ESCUTCHEON DESIGNS:** 

E3, E4

Camden - CN

| MODEL#          | PRODUCT DESCRIPTION | 613E 626<br>BSP WSP | 605 606 611<br>612 618 619<br>625 629' 630' 693 |  |
|-----------------|---------------------|---------------------|---|--|
| SINGLE CYLINDER | R:                  |                     |   |  |
| 8890FL          | Fail Safe           | \$1,479.00          | \$1,503.00                                      |  |
| 8891FL          | Fail Secure         | \$1,479.00          | \$1,303.00                                      |  |
| SINGLE CYLINDE  | R WITH DEADBOLT:    |                     |   |  |
| 8896FL          | Fail Safe           |                     |   |  |
| 8897FL          | Fail Secure         | \$1.504.00          | \$1 E29 00                                      |  |
| 8898FL          | Fail Safe           | \$1,504.00          | \$1,528.00                                      |  |
| 8899FL          | Fail Secure         |                     |   |  |
| DOUBLE CYLINDE  | R:                  |                     |   |  |
| 8894-2FL        | Fail Safe           | ¢1 F07 00           | \$1,607.00                                      |  |
| 8895-2FL        | Fail Secure         | \$1,583.00          |   |  |
| DOUBLE CYLIND   | ER WITH DEADBOLT:   |                     |   |  |
| 8896-2FL        | Fail Safe           |                     |   |  |
| 8897-2FL        | Fail Secure         | ¢1 / 00 00          | 61 / 70 00                                      |  |
| 8898-2FL        | Fail Safe           | \$1,608.00          | \$1,632.00                                      |  |
| 8899-2FL        | Fail Secure         |                     |   |  |
| NO CYLINDER OV  | ERRIDE:             |                     |   |  |
| 8880FL          | Fail Safe           |                     |   |  |
| 8881FL          | Fail Secure         | ¢1 77F 00           | 61 700 00                                       |  |
| 8884FL          | Fail Safe           | \$1,375.00          | \$1,399.00                                      |  |
| 8885FL          | Fail Secure         |                     |   |  |

<sup>1.</sup> Levers and Escutcheons are Nickel Plated to match Stainless Steel.

# 8800FL Series Electrified Mortise Locks



**LEVER DESIGN:** Hampton - HA

**ROSE DESIGNS:** R3, R4, R5, R6, R7, R8, R9

**ESCUTCHEON DESIGNS:** E3, E4, Copenhagen - R Camden - CN

| MODEL#          | PRODUCT DESCRIPTION | ROSE TRIM<br>605 606<br>619 625 626 | ESCUTCHEON TRIM<br>605 606<br>619 625 626 |
|-----------------|---------------------|-------------------------------------|---|
| SINGLE CYLINDER | R:                  | <u> </u>                            |   |
| 8890FL          | Fail Safe           | 61 / 57 00                          | 61 F7F 00                                 |
| 8891FL          | Fail Secure         | \$1,457.00                          | \$1,575.00                                |
| SINGLE CYLINDE  | R WITH DEADBOLT:    |                                     |   |
| 8896FL          | Fail Safe           |                                     |   |
| 8897FL          | Fail Secure         | ¢1 / 92 00                          | \$1,588.00                                |
| 8898FL          | Fail Safe           | \$1,482.00                          |   |
| 8899FL          | Fail Secure         |                                     |   |
| DOUBLE CYLINDE  | R:                  |                                     |   |
| 8894-2FL        | Fail Safe           | 61 5/1 00                           | \$1,768.00                                |
| 8895-2FL        | Fail Secure         | \$1,561.00                          |   |
| DOUBLE CYLIND   | ER WITH DEADBOLT:   |                                     |   |
| 8896-2FL        | Fail Safe           |                                     |   |
| 8897-2FL        | Fail Secure         | 61 504 00                           | \$1,600.00                                |
| 8898-2FL        | Fail Safe           | \$1,586.00                          |   |
| 8899-2FL        | Fail Secure         |                                     |   |
| NO CYLINDER OV  | ERRIDE:             |                                     |   |
| 8880FL          | Fail Safe           |                                     |   |
| 8881FL          | Fail Secure         | 61 757 00                           | 61 /71 00                                 |
| 8884FL          | Fail Safe           | \$1,353.00                          | \$1,471.00                                |
| 8885FL          | Fail Secure         |                                     |   |

## 8800 Series Electrified Mortise Locks



KNOB DESIGN: Copenhagen - CO

**ROSE DESIGNS:** Copenhagen - R R3, R4, R5, R6, R7, R8, R9

| MODEL#           | PRODUCT DESCRIPTION | 613E 626<br>BSP WSP | 605 606 611<br>612 618 619<br>625 629¹ 630¹ 693 |  |
|------------------|---------------------|---------------------|---|--|
| SINGLE CYLINDER: | :                   |                     |   |  |
| 8890             | Fail Safe           | ¢1 250 00           | 61 207 00                                       |  |
| 8891             | Fail Secure         | \$1,259.00          | \$1,283.00                                      |  |
| SINGLE CYLINDER  | R WITH DEADBOLT:    |                     |   |  |
| 8896             | Fail Safe           |                     |   |  |
| 8897             | Fail Secure         | \$1.387.00          | ¢1 700 00                                       |  |
| 8898             | Fail Safe           | \$1,284.00          | \$1,308.00                                      |  |
| 8899             | Fail Secure         |                     |   |  |
| DOUBLE CYLINDER  | R:                  |                     |   |  |
| 8894-2           | Fail Safe           | ¢1.77.7.00          | 61.707.00                                       |  |
| 8895-2           | Fail Secure         | \$1,363.00          | \$1,387.00                                      |  |
| DOUBLE CYLINDE   | R WITH DEADBOLT:    |                     |   |  |
| 8896-2           | Fail Safe           |                     |   |  |
| 8897-2           | Fail Secure         | ¢1 700 00           | 61 /12 00                                       |  |
| 8898-2           | Fail Safe           | \$1,388.00          | \$1,412.00                                      |  |
| 8899-2           | Fail Secure         |                     |   |  |
| NO CYLINDER OVE  | RRIDE:              |                     |   |  |
| 8880             | Fail Safe           |                     |   |  |
| 8881             | Fail Secure         | 61155.00            | 61 170 00                                       |  |
| 8884             | Fail Safe           | \$1,155.00          | \$1,179.00                                      |  |
| 8885             | Fail Secure         |                     |   |  |

KNOB DESIGN: Copenhagen - CO

ESCUTCHEON DESIGNS: Camden - CN

E3, E4

| MODEL#           | PRODUCT DESCRIPTION | 613E 626<br>BSP WSP | 605 606 611<br>612 618 619<br>625 629¹ 630¹ 693 |  |
|------------------|---------------------|---------------------|---|--|
| SINGLE CYLINDER: | :                   |                     |   |  |
| 8890             | Fail Safe           | \$1,281.00          | \$1,305.00                                      |  |
| 8891             | Fail Secure         | \$1,201.00          | \$1,303.00                                      |  |
| SINGLE CYLINDER  | R WITH DEADBOLT:    |                     |   |  |
| 8896             | Fail Safe           |                     |   |  |
| 8897             | Fail Secure         | 61 704 00           | \$1,330.00                                      |  |
| 8898             | Fail Safe           | \$1,306.00          | \$1,550.00                                      |  |
| 8899             | Fail Secure         |                     |   |  |
| DOUBLE CYLINDER  | R:                  |                     |   |  |
| 8894-2           | Fail Safe           | 61 705 00           | \$1,409.00                                      |  |
| 8895-2           | Fail Secure         | \$1,385.00          |   |  |
| DOUBLE CYLINDE   | R WITH DEADBOLT:    |                     |   |  |
| 8896-2           | Fail Safe           |                     |   |  |
| 8897-2           | Fail Secure         | 61 / 10 00          | 61 / 7/ 00                                      |  |
| 8898-2           | Fail Safe           | \$1,410.00          | \$1,434.00                                      |  |
| 8899-2           | Fail Secure         |                     |   |  |
| NO CYLINDER OVE  | RRIDE:              |                     |   |  |
| 8880             | Fail Safe           |                     |   |  |
| 8881             | Fail Secure         | 01177.00            | 61 001 00                                       |  |
| 8884             | Fail Safe           | \$1,177.00          | \$1,201.00                                      |  |
| 8885             | Fail Secure         |                     |   |  |

<sup>1.</sup> Knobs and Escutcheons are Nickel Plated to match Stainless Steel.

NOTE: Electrified locks with knob trim are only available as solenoid inventory allows. Not available with EcoFlex® Technology.

# Mortise Lock Components And Options



## **ELECTRIFIED MORTISE LOCK BODIES (WITH ARMOR FRONT AND STRIKE)**

| FUNCTION | LOCKBODY<br>MODEL# | DESCRIPTION | LIST PRICE |
|----------|--------------------|-------------|------------|
| LEVERS:  |                    |             |            |
| 8880FL   | LBDY8880FL         | Fail Safe   |            |
| 8881FL   | LBDY8881FL         | Fail Secure |            |
| 8884FL   | LBDY8884FL         | Fail Safe   |            |
| 8885FL   | LBDY8885FL         | Fail Secure | \$876.00   |
| 8890FL   | LBDY8890FL         | Fail Safe   | \$676.00   |
| 8891FL   | LBDY8891FL         | Fail Secure |            |
| 8894-2FL | LBDY8894FL         | Fail Safe   |            |
| 8895-2FL | LBDY8895FL         | Fail Secure |            |
| 8896FL   | LBDY8896FL         | Fail Safe   |            |
| 8896-2FL | LBDY8896FL         | Fail Safe   |            |
| 8897FL   | LBDY8897FL         | Fail Secure |            |
| 8897-2FL | LBDY8897FL         | Fail Secure | \$929.00   |
| 8898FL   | LBDY8898FL         | Fail Safe   | \$929.00   |
| 8898-2FL | LBDY8898FL         | Fail Safe   |            |
| 8899FL   | LBDY8899FL         | Fail Secure |            |
| 8899-2FL | LBDY8899FL         | Fail Secure |            |

| FUNCTION | LOCKBODY<br>MODEL# | DESCRIPTION | LIST PRICE |
|----------|--------------------|-------------|------------|
| KNOBS:   |                    |             |            |
| 8880     | LBDY8880           | Fail Safe   |            |
| 8881     | LBDY8881           | Fail Secure |            |
| 8884     | LBDY8884           | Fail Safe   |            |
| 8885     | LBDY8885           | Fail Secure | \$876.00   |
| 8890     | LBDY8890           | Fail Safe   | \$676.00   |
| 8891     | LBDY8891           | Fail Secure |            |
| 8894-2   | LBDY8894           | Fail Safe   |            |
| 8895-2   | LBDY8895           | Fail Secure |            |
| 8896     | LBDY8896           | Fail Safe   |            |
| 8896-2   | LBDY8896           | Fail Safe   |            |
| 8897     | LBDY8897           | Fail Secure |            |
| 8897-2   | LBDY8897           | Fail Secure | \$929.00   |
| 8898     | LBDY8898           | Fail Safe   | 3727.00    |
| 8898-2   | LBDY8898           | Fail Safe   |            |
| 8899     | LBDY8899           | Fail Secure |            |
| 8899-2   | LBDY8899           | Fail Secure |            |

**NOTE:** Includes armor front and strike, finish must be specified.

| ELECTRIFIED AND MECHANICAL OPTIONS:   |   |            |
|---|---|------------|
| LBM: SPDT switch that monitors full retraction of latchbolt (available option for electrified functions only)   |   | \$315.00   |
| DBM: SPDT switch that monitors full retraction of deadbolt  |   |            |
| REX: SPDT switch that monitors activation of free lever   | ADD                                     | \$290.00   |
| ITS: Integrated Total Security - Monitoring includes Request to Exit (REX), Lock Performance Monitoring (LPM), Concealed Door Position Status (DPS), and Cylinder Monitoring (CX). Available with 8890FL/8891FL only.*Locksets ordered with ITS option must be provided with Yale cylinder. Not available less cylinder. Handing must be specified. | , | \$1,131.00 |

<sup>\*</sup>NOTE: Electrified locks with ITS option are only available as solenoid inventory allows. Not available with EcoFlex® Technology.

| OPTION:  |     |          |
|----------|-----|----------|
| SL trim: | ADD | \$561.00 |

NOTE: Electrified locks with ITS option are only available as solenoid inventory allows. Not available with EcoFlex® Technology. See page 218 for power supplies and electrified accessories.

| PART NUMBER                 | LOCK FUNCTION  | ALL FINISHES |
|-----------------------------|--|--------------|
| ARMOR FRONT & STRIKE PACKS: |  |              |
| 50-0020-8805-FIN            | 8880, 8881, 8884, 8885, 8890, 8891, 8892, 8893, 8894, 8894-2, 8895, 8895-2 | \$80.00      |
| 50-0020-8820-FIN            | 8896, 8896-2, 8897, 8897-2, 8898, 8898-2. 8899, 8899-2                     |              |

**NOTE:** Trim priced separately.

Armor Fronts and Strikes included with lockbodies only. Finish must be specified. Cylinders are not furnished with lock bodies; cylinders must be ordered separately.

# SL8800FL Series Security Mortise Locks



DESIGNS:Arcadia - ARSL<br/>Monroe - MOSLAugusta - AUSL<br/>Pacific Beach - PBSLCarmel - CRSL<br/>Virginia - VISLJefferson - JNSL

| MODEL#                 | PRODUCT DESCRIPTION                | 630 <sup>2</sup> |
|------------------------|------------------------------------|------------------|
| SINGLE CYLINDER:       |                                    |                  |
| SL8805FL               | Storeroom or Closet                |                  |
| SL8807FL               | Entrance                           | \$1,285.00       |
| SL8808FL               | Classroom                          |                  |
| SL8809FL               | Classroom or Office with Thumbturn | \$1,298.00       |
| SL8829FL               | Closet                             | \$1,285.00       |
| SL8831FL               | Detention                          | \$1,406.00       |
| SL8833FL               | Exit                               | \$1,285.00       |
| SINGLE CYLINDER WITH D | EADBOLT:                           |                  |
| SL8822FL               | Dormitory                          |                  |
| SL8823FL               | Storeroom                          |                  |
| SL8840FL               | Storeroom                          |                  |
| SL8847FL               | Entrance or Apartment              | \$1,310.00       |
| SL8860FL               | Entrance or Storeroom              |                  |
| SL8861FL               | Dormitory or Storeroom             |                  |
| SL8867FL               | Dormitory or Exit                  |                  |
| DOUBLE CYLINDER:       |                                    |                  |
| SL8808-2FL             | Classroom                          |                  |
| SL8817-2FL             | Apartment, Exit or Public Toilet   | \$1,389.00       |
| SL8830-2FL             | Asylum                             |                  |
| DOUBLE CYLINDER WITH D | EADBOLT:                           |                  |
| SL8811-2FL             | Classroom Deadbolt                 |                  |
| SL8812-2FL             | Classroom Security                 | 61/1/00          |
| SL8818-2FL             | Classroom Security Intruder        | \$1,414.00       |
| SL8860-2FL             | Entrance or Storeroom              |                  |
| HOTEL/MOTEL:           |                                    |                  |
| SL8820FL1              | Hotel/Motel                        | 61 / 70 00       |
| SL8827FL <sup>1</sup>  | Hotel/Motel                        | \$1,432.00       |
| SL8832FL               | Hotel/Motel                        | \$1,406.00       |
| NON-KEYED:             |                                    |                  |
| SL8801FL               | Passage                            | \$1,163.00       |
| SL8802FL               | Privacy                            | \$1,206.00       |
| SL8828FL               | Exit                               | \$1,163.00       |
| SL8835FL               | Exit with Thumbturn                | \$1,201.00       |
| SL8862FL               | Bathroom                           | \$1,181.00       |
| SL8865FL               | Bathroom with Thumbturn            | \$1,194.00       |

Security Locks are 50% off list only unless special factory quotation allowed.

- 1. Price Includes Hotel Indicator.
- 2. Levers are Nickel Plated to match Stainless Steel.

# SL8800FL Series Security Lock Parts



| MODEL#             | PRODUCT DESCRIPTION                                | 630      |  |
|--------------------|--|----------|--|
| LEVER HANDLE WITH  | LEVER HANDLE WITH SPINDLE (two required per lock): |          |  |
| ARSL904 (specif    | y hand)  |          |  |
| AUSL904            |  |          |  |
| CRSL904            |  |          |  |
| JNSL904            |  | \$387.00 |  |
| MOSL904            |  |          |  |
| PBSL904            |  |          |  |
| VISL904            |  |          |  |
| ESCUTCHEON PLATES: |  |          |  |
| SL87 I/S           |  | \$176.00 |  |
| SL88 0/S           |  | \$170.00 |  |

| FUNCTION                        | LOCKBODY MODEL # | 630      |  |
|---------------------------------|------------------|----------|--|
| MORTISE LOCK BODIES (WITH ARMOR | FRONT & STRIKE): |          |  |
| SL8801FL                        | LBDYSL8801       | \$536.00 |  |
| SL8802FL                        | LBDYSL8802       | \$701.00 |  |
| SL8805FL                        | LBDYSL8805       | 0/51.00  |  |
| SL8807FL                        | LBDYSL8807       |          |  |
| SL8808FL                        | LBDYSL8808       | \$651.00 |  |
| SL8809FL                        | LBDYSL8809       |          |  |
| SL8820FL                        | LBDYSL8820       |          |  |
| SL8822FL                        | LBDYSL8822       |          |  |
| SL8823FL                        | LBDYSL8823       |          |  |
| SL8827FL                        | LBDYSL8827       | \$701.00 |  |
| SL8832FL                        | LBDYSL8832       |          |  |
| SL8835FL                        | LBDYSL8835       |          |  |
| SL8840FL                        | LBDYSL8840       |          |  |
| SL8847FL                        | LBDYSL8847       |          |  |
| SL8828FL                        | LBDYSL8828       | \$544.00 |  |
| SL8829FL                        | LBDYSL8829       | \$651.00 |  |
| SL8831FL                        | LBDYSL8831       |          |  |
| SL8860FL                        | LBDYSL8860       |          |  |
| SL8861FL                        | LBDYSL8861       |          |  |
| SL8862FL                        | LBDYSL8862       | \$701.00 |  |
| SL8865FL                        | LBDYSL8865       |          |  |
| SL8867FL                        | LBDYSL8867       |          |  |
| SL8808-2FL                      | LBDYSL8808       |          |  |
| SL8811-2FL                      | LBDYSL8811       | \$651.00 |  |
| SL8812-2FL                      | LBDYSL8812       | \$701.00 |  |
| SL8817-2FL                      | LBDYSL8817       | \$651.00 |  |
| SL8818-2FL                      | LBDYSL8818       | \$701.00 |  |
| SL8830-2FL                      | LBDYSL8830       | \$651.00 |  |
| SL8860-2FL                      | LBDYSL8860       | \$701.00 |  |
| SL8890FL                        | LBDYSL8890       | \$876.00 |  |
|                                 |                  |          |  |

 $\textbf{NOTE:} \ \textbf{Cylinders are not furnished with lock bodies.} \ \textbf{Cylinder must be ordered separately}.$ 

**NOTE:** When ordering escutcheons separately, specify the model number of the escutcheon plate suffixed with the spacing number. The spacing number indicates the hole preparation in the escutcheon plate to coordinate with the lock functions. See page 59 for spacing numbers.

When Ordering: Specify design, function and hand.

# Reflections® Series Mortise Variations



## **STANDARD FINISHES:** Product will be furnished only in the finishes in which it is priced.

| ANSI/BHMA CODE | FINISH DESCRIPTION                      |  |
|----------------|---|--|
| BRASS:         |   |  |
| 605            | Bright Brass, Clear Coated              |  |
| 606            | Satin Brass, Clear Coated               |  |
| BRONZE:        |   |  |
| 611            | Bright Bronze, Clear Coated             |  |
| 612            | Satin Bronze, Clear Coated              |  |
| 613E           | Dark Oxidized Satin Bronze - equivalent |  |
| CHROME:        |   |  |
| 625            | Bright Chrome Plated                    |  |
| 626            | Satin Chrome Plated                     |  |

| ANSI/BHMA CODE   | FINISH DESCRIPTION                 |  |  |
|------------------|------------------------------------|--|--|
| NICKEL:          |                                    |  |  |
| 618              | Bright Nickel Plated, Clear Coated |  |  |
| 619              | Satin Nickel Plated, Clear Coated  |  |  |
| STAINLESS STEEL: |                                    |  |  |
| 629              | Bright Stainless Steel             |  |  |
| 630              | Satin Stainless Steel              |  |  |
| PAINTED:         |                                    |  |  |
| BSP              | Black Suede Powder Coat            |  |  |
| WSP              | White Suede Powder Coat            |  |  |

| PRODUCT DESCRIPTION   | DEDUCT   | ADD      |
|---|----------|----------|
| LESS CYLINDER: (Specify "x LC") Cylinder rings/collars not furnished with locksets ordered less cylinders.  | \$104.00 | _        |
| IC Housing ordered with locksets  | _        | \$0.00   |
| 7-PIN CYLINDERS:  |          |          |
| Add to 6-Pin cylinder   | _        | \$2.00   |
| INTERCHANGEABLE CORE CYLINDERS:   |          |          |
| 2196 - LFIC 6-Pin (Includes MK or GMK)<br>Ordering Example: TBR3-8807FL x 2196 x RH x 605   | _        | \$83.00  |
| 2196H - LFIC Hotel Lock (Includes MK or GMK and EMK)  | _        | \$202.00 |
| A620 - SFIC 6-or 7-Pin (Includes MK or GMK)<br>Ordering Example: TBR3-8807 x A620 x RH x 626  | _        | \$73.00  |
| SPECIAL STRIKES:  | ,        |          |
| Strikes with lip lengths other than 1-1/8" or 1-1/4"  | _        | \$18.00  |
| DOORS 1-7/8" THICK TO 3-1/4" THICK:   |          |          |
| Non-keyed   | _        | \$149.00 |
| Single cylinder keyed   | _        | \$236.00 |
| Double cylinder keyed   | _        | \$264.00 |
| MICROSHIELD*: Antimicrobial coating. Specify option "YMS".  | _        | \$95.00  |
| KNURLING: Not available   |          |          |
| INDICATORS  | See F    | Page 56  |
| <b>REFLECTIONS LEVERS:</b> The following levers are no longer available in 629 and 630 finishes, CH, DW, TT, TU, TV, TW, TX, TY, UW, UX, TZ, TG, TJ, TK, TO, TE, TI and TD. | _        | _        |



**LEVER DESIGNS:** All Reflections® Series **ROSE DESIGNS:** R3, R4, R5, R6, R7, R8, R9

Copenhagen - R

| MODEL#                | PRODUCT DESCRIPTION   | 613E 626<br>BSP WSP | 605 606 611<br>612 618 619<br>625 629² 630² |
|-----------------------|---|---------------------|---|
| SINGLE CYLINDER:      |   |                     |   |
| 8805RL                | Storeroom or Closet   |                     |   |
| 8807RL                | Entrance  | \$1,136.00          | \$1,160.00                                  |
| 8808RL                | Classroom   |                     |   |
| 8809RL                | Classroom or Office with Thumbturn                            | \$1,149.00          | \$1,173.00                                  |
| 8824RL                | Hold Back   |                     | \$1,160.00                                  |
| 8829RL                | Closet  | \$1,136.00          |   |
| 8833RL                | Exit  | \$1,100.00          | \$1,100.00                                  |
| 8834RL                | All Purpose   |                     |   |
| 8864RL <sup>3</sup>   | Bathroom with Indicator                                       | \$1,329.00          | \$1,353.00                                  |
| SINGLE CYLINDER       | WITH DEADBOLT:  |                     |   |
| 8822RL                | Dormitory   |                     |   |
| 8823RL                | Storeroom   |                     |   |
| 8840RL                | Storeroom   |                     |   |
| 8847RL                | Entrance or Apartment   | \$1,161.00          | \$1,185.00                                  |
| 8860RL                | Entrance or Storeroom   |                     |   |
| 8861RL                | Dormitory or Storeroom  |                     |   |
| 8867RL                | Dormitory or Exit   |                     |   |
| DOUBLE CYLINDER       |   |                     |   |
| 8808-2RL              | Classroom   |                     |   |
| 8817-2RL              | Apartment, Exit or Public Toilet                              | \$1,240.00          | \$1,264.00                                  |
| 8830-2RL              | Asylum  |                     |   |
| 8834-2RL              | All Purpose   |                     |   |
| DOUBLE CYLINDER       |   |                     |   |
| 8811-2RL              | Classroom Deadbolt  |                     |   |
| 8812-2RL              | Classroom Security  | \$1,265.00          | \$1,289.00                                  |
| 8818-2RL              | Classroom Security Intruder                                   | \$1,200.00          |   |
| 8860-2RL              | Entrance or Storeroom   |                     |   |
| HOTEL/MOTEL:          |   |                     |   |
| 8820RL <sup>1,3</sup> | Hotel/Motel   | \$1,283.00          | \$1,307.00                                  |
| 8827RL <sup>1,3</sup> | Hotel/Motel   |                     |   |
| 8832RL                | Hotel/Motel   | \$1,257.00          | \$1,281.00                                  |
| NON-KEYED:            |   |                     |   |
| 8801RL                | Passage   | \$1,014.00          | \$1,038.00                                  |
| 8802RL                | Privacy   | \$1,057.00          | \$1,081.00                                  |
| 8828RL                | Exit  | \$1,014.00          | \$1,038.00                                  |
| 8835RL                | Exit with Thumbturn   | \$1,052.00          | \$1,076.00                                  |
| 8862RL                | Bathroom  | \$1,032.00          | \$1,056.00                                  |
| 8865RL                | Bathroom with Thumbturn                                       | \$1,045.00          | \$1,069.00                                  |
| 8866RL                | Passage Lock w/ Indicator (VXX option add pg 56 also applies) | \$1,032.00          | \$1,056.00                                  |
| DUMMY TRIM:           |   |                     |   |
| 855RL                 | Single  | \$453.50            | \$465.50                                    |
| 838ARL                | Pair  | \$907.00            | \$931.00                                    |
| 838BRL                | Pair (Strike available upon request)                          | \$937.00            | \$961.00                                    |
| 8870RLDT              | Plain   |                     |   |
| 8871RLDT              | Latchbolt   | \$1,014.00          | \$1,038.00                                  |
| 8872RLDT              | Latchbolt x Deadbolt  |                     |   |

<sup>1.</sup> Price includes Hotel indicator.

<sup>2.</sup> See the Variations page for details.

<sup>3.</sup> Not available with R9 rose.



**LEVER DESIGNS:** All Reflections® Series

ESCUTCHEON DESIGNS: E3, E4, CN, VN3

| MODEL#            | PRODUCT DESCRIPTION   | 613E 626<br>BSP WSP | 605 606 611 612<br>618 619 625<br>629 <sup>2</sup> 630 <sup>2</sup> |
|-------------------|---|---------------------|---|
| SINGLE CYLINDER:  |   |                     |   |
| 8805RL            | Storeroom or Closet   |                     |   |
| 8807RL            | Entrance  | \$1,158.00          | \$1,182.00  |
| 8808RL            | Classroom   |                     |   |
| 8809RL            | Classroom or Office with Thumbturn                            | \$1,171.00          | \$1,195.00  |
| 8824RL            | Hold Back   |                     |   |
| 8829RL            | Closet  | \$1,158.00          | \$1,182.00  |
| 8833RL            | Exit  | \$1,130.00          | \$1,102.00  |
| 8834RL            | All Purpose   |                     |   |
| 8864RL            | Bathroom with Indicator                                       | \$1,351.00          | \$1,375.00  |
| SINGLE CYLINDER I | WITH DEADBOLT:  |                     |   |
| 8822RL            | Dormitory   |                     |   |
| 8823RL            | Storeroom   |                     |   |
| 8840RL            | Storeroom   |                     |   |
| 8847RL            | Entrance or Apartment   | \$1,183.00          | \$1,207.00  |
| 8860RL            | Entrance or Storeroom   |                     |   |
| 8861RL            | Dormitory or Storeroom  |                     |   |
| 8867RL            | Dormitory or Exit   |                     |   |
| DOUBLE CYLINDER:  |   |                     |   |
| 8808-2RL          | Classroom   |                     |   |
| 8817-2RL          | Apartment, Exit or Public Toilet                              | \$1,262.00          | \$1,286.00  |
| 8830-2RL          | Asylum  |                     |   |
| 8834-2RL          | All Purpose   |                     |   |
| DOUBLE CYLINDER \ |   |                     |   |
| 8811-2RL          | Classroom Deadbolt  |                     |   |
| 8812-2RL          | Classroom Security  | \$1,287.00          | \$1,311.00  |
| 8818-2RL          | Classroom Security Intruder                                   | Ψ1)201.00           |   |
| 8860-2RL          | Entrance or Storeroom   |                     |   |
| HOTEL/MOTEL:      |   |                     |   |
| 8820RL1           | Hotel/Motel   | \$1,305.00          | \$1,329.00  |
| 8827RL1           | Hotel/Motel   |                     | ·   |
| 8832RL            | Hotel/Motel   | \$1,279.00          | \$1,303.00  |
| NON-KEYED:        |   |                     |   |
| 8801RL            | Passage   | \$1,036.00          | \$1,060.00  |
| 8802RL            | Privacy   | \$1,079.00          | \$1,103.00  |
| 8828RL            | Exit  | \$1,036.00          | \$1,060.00  |
| 8835RL            | Exit with Thumbturn   | \$1,074.00          | \$1,098.00  |
| 8862RL            | Bathroom  | \$1,054.00          | \$1,078.00  |
| 8865RL            | Bathroom with Thumbturn                                       | \$1,067.00          | \$1,091.00  |
| 8866RL            | Passage Lock w/ Indicator (VXX option add pg 56 also applies) | \$1,054.00          | \$1,078.00  |
| DUMMY TRIM:       |   | *                   | 1   |
| 855RL             | Single  | \$464.50            | \$476.50  |
| 838ARL            | Pair  | \$929.00            | \$953.00  |
| 838BRL            | Pair (Strike available upon request)                          | \$959.00            | \$983.00  |
| 8870RLDT          | Plain   |                     |   |
| 8871RLDT          | Latchbolt   | \$1,036.00          | \$1,060.00  |
| 8872RLDT          | Latchbolt x Deadbolt  |                     |   |

<sup>1.</sup> Price includes Hotel indicator.

<sup>2.</sup> See the Variations page for details.

<sup>3.</sup> VN escutcheon available only with indicators. Must be ordered with "V" indicator options. See page 56 for more information. Option add also applies.



#### MORTISE LOCK BODIES (WITH ARMOR FRONT AND STRIKE)

Lockbodies for use with Reflections® levers shipped AFTER October 2011. For use with Reflections trim shipped prior to this date, please contact Technical Support.

| FUNCTION | LOCKBODY MODEL# | LIST PRICE |  |
|----------|-----------------|------------|--|
| EVERS:   |                 |            |  |
| 8801FL   | LBDY8801FL      | \$480.00   |  |
| 8802FL   | LBDY8802FL      | \$608.00   |  |
| 8805FL   | LBDY8805FL      |            |  |
| 8807FL   | LBDY8807FL      |            |  |
| 8808FL   | LBDY8808FL      | \$555.00   |  |
| 8809FL   | LBDY8809FL      | \$555.00   |  |
| 8864FL   | LBDY8864FL      |            |  |
| 8808-2FL | LBDY8808FL      |            |  |
| 8811-2FL | LBDY8811FL      | 640900     |  |
| 8812-2FL | LBDY8812FL      | \$608.00   |  |
| 8817-2FL | LBDY8817FL      | \$555.00   |  |
| 8818-2FL | LBDY8818FL      |            |  |
| 8820FL   | LBDY8820FL      |            |  |
| 8822FL   | LBDY8822FL      |            |  |
| 8823FL   | LBDY8823FL      |            |  |
| 8824FL   | LBDY8824FL      | 640000     |  |
| 8827FL   | LBDY8827FL      | \$608.00   |  |
| 8832FL   | LBDY8832FL      |            |  |
| 8835FL   | LBDY8835FL      |            |  |
| 8840FL   | LBDY8840FL      |            |  |
| 8847FL   | LBDY8847FL      |            |  |

| FUNCTION | LOCKBODY MODEL# | LIST PRICE |  |
|----------|-----------------|------------|--|
| 8828FL   | LBDY8828FL      | \$484.00   |  |
| 8829FL   | LBDY8829FL      | \$555.00   |  |
| 8830-2FL | LBDY8830FL      | \$592.00   |  |
| 8833FL   | LBDY8833FL      |            |  |
| 8833-2FL | LBDY8833FL      | \$555.00   |  |
| 8834FL   | LBDY8834FL      | \$555.00   |  |
| 8834-2FL | LBDY8834FL      |            |  |
| 8860FL   | LBDY8860FL      |            |  |
| 8860-2FL | LBDY8860FL      | \$592.00   |  |
| 8861FL   | LBDY8861FL      |            |  |
| 8862FL   | LBDY8862FL      |            |  |
| 8865FL   | LBDY8865FL      | \$555.00   |  |
| 8866FL   | LBDY8866FL      |            |  |
| 8867FL   | LBDY8867FL      | \$592.00   |  |

NOTE: Trim priced separately.

Armor Fronts and Strikes are included with lockbodies only.

Finish must be specified.

Cylinders are not furnished with lock bodies; cylinders must be

ordered separately.

| PART NUMBER              | LOCK FUNCTION  | ALL FINISHES |
|--------------------------|--|--------------|
| ARMOR FRONT & STRIKE PAG | CKS:   |              |
| 50-0020-8801-FIN         | 8801, 8862, 8865, 8866                               |              |
| 50-0020-8802-FIN         | 8802, 8811, 8822, 8823, 8860, 8861                   |              |
| 50-0020-8805-FIN         | 8805, 8808, 8809, 8817, 8828, 8829, 8830, 8833, 8864 |              |
| 50-0020-8807-FIN         | 8807   |              |
| 50-0020-8813-FIN         | 8813, 8814, 8815                                     | \$80.00      |
| 50-0020-8820-FIN         | 8812, 8818, 8820, 8831, 8832, 8835                   |              |
| 50-0020-8824-FIN         | 8824, 8834, 8834-2                                   |              |
| 50-0020-8847-FIN         | 8827, 8847   |              |
| 50-0020-8867-FIN         | 8867   |              |

### Reflections® Trim Packs

**LEVER DESIGNS:** All Reflections® Series **ESCUTCHEON DESIGNS:** E3, E4, CN, VN<sup>1</sup>

ROSE DESIGNS: R3, R4, R5, R6, R7, R8, R9, Copenhagen - R

1. Must be ordered with "V" indicator options. See page 56 for more information. Option add also applies.

| PRODUCT CODE                             | PRODUCT DESCRIPTION                        | 613E 626<br>BSP WSP | 605 606 611 612 618<br>619 625 629 630 |
|--|--|---------------------|--|
| LEVERS WITH ROSES:                       |  |                     |  |
| Specify lever design x rose design       | Specify "TP" with lock function and finish | \$914.00            | \$938.00                               |
| LEVERS WITH ESCUTCHEONS:                 |  |                     |  |
| Specify lever design x escutcheon design | Specify "TP" with lock function and finish | \$936.00            | \$960.00                               |

**How to order example:** TBR3 x TP8807 x BSP

### Reflections® Trim Parts



**LEVER DESIGNS:** All Reflections® Series **ROSE DESIGNS:** R3, R4, R5, R6, R7, R8, R9 **ESCUTCHEON DESIGNS:** E3, E4

| MODEL#             | PRODUCT DESCRIPTION   | 613E 626<br>BSP WSP | 605 606 611 612<br>618 619 625 629¹ 630¹ |
|--------------------|---|---------------------|--|
| EVER ASSEMBLY - OL | JTSIDE:   |                     |  |
| Design x 904       | Specify Lever Design x 904 x Hand<br>Ordering Example: TB904 x RH | \$225.00            | \$249.00                                 |
| EVER ASSEMBLY - IN | SIDE:   |                     |  |
| Design x 905       | Specify Lever Design x 905 x Hand<br>Ordering Example: TB905 x RH | \$225.00            | \$249.00                                 |
| OSE ASSEMBLIES:    |   |                     |  |
| R3-505             | Inside  |                     |  |
| R3-506             | Outside   |                     |  |
| R4-505             | Inside  |                     |  |
| R4-506             | Outside   |                     |  |
| R5-505             | Inside  |                     |  |
| R5-506             | Outside   |                     |  |
| R6-505             | Inside  | \$106.00            | \$130.00                                 |
| R6-506             | Outside   | Ψ100.00             | Ψ100.00                                  |
| R7-505             | Inside  |                     |  |
| R7-506             | Outside   |                     |  |
| R8-505             | Inside  |                     |  |
| R8-506             | Outside   |                     |  |
| R9-505             | Inside (Specify Hand)   |                     |  |
| R9-506             | Outside (Specify Hand)  |                     |  |
| SCUTCHEON PLATES   | :   |                     |  |
| E3-88              | Outside   |                     |  |
| E3-87              | Inside  | \$334.00            | \$358.00                                 |
| E4-88              | Outside   | 9304.00             | ŸJJG.UU                                  |
| E4-87              | Inside  |                     |  |

**NOTE:** When ordering escutcheons separately, specify the model number of the escutcheon plate suffixed with the spacing number. The spacing number indicates the hole preparation in the escutcheon plate to coordinate with the lock functions.

See page 59 for escutcheon plate numbers.

1. See the Variations page for details.

### 8800RL Series Electrified Mortise Locks



**LEVER DESIGNS:** All Reflections® Series

ROSE DESIGNS: R3, R4, R5, R6, R7, R8, R9, Copenhagen - R

| MODEL#         | PRODUCT DESCRIPTION               | 613E 626<br>BSP WSP | 605 606 611 612 618<br>619 625 629¹ 630¹ |
|----------------|-----------------------------------|---------------------|--|
| SINGLE CYLINDE | R:                                |                     |  |
| 8890RL         | Fail Safe                         | ¢1 / E7 00          | \$1 491 00                               |
| 8891RL         | Fail Secure                       | \$1,457.00          | \$1,481.00                               |
| SINGLE CYLIND  | ER WITH DEADBOLT:                 |                     |  |
| 8896RL         | Fail Safe                         |                     |  |
| 8897RL         | Fail Secure                       | ¢1 / 92 00          | ¢1 E04 00                                |
| 8898RL         | Fail Safe                         | \$1,482.00          | \$1,506.00                               |
| 8899RL         | Fail Secure                       |                     |  |
| DOUBLE CYLIND  | ER:                               |                     |  |
| 8894-2RL       | Fail Safe                         | ¢1 F/1 00           | ¢1 F0F 00                                |
| 8895-2RL       | Fail Secure \$1,561.00 \$1,585.00 |                     |  |
| DOUBLE CYLING  | DER WITH DEADBOLT:                |                     |  |
| 8896-2RL       | Fail Safe                         |                     |  |
| 8897-2RL       | Fail Secure                       | ¢1 E94 00           | \$1.410.00                               |
| 8898-2RL       | Fail Safe                         | \$1,586.00          | \$1,610.00                               |
| 8899-2RL       | Fail Secure                       |                     |  |
| NO CYLINDER OV | /ERRIDE:                          |                     |  |
| 8880RL         | Fail Safe                         |                     |  |
| 8881RL         | Fail Secure                       | ¢1 7E7 00           | ¢1 777 00                                |
| 8884RL         | Fail Safe                         | \$1,353.00          | \$1,377.00                               |
| 8885RL         | Fail Secure                       |                     |  |

#### LEVER DESIGNS: All Reflections® Series

#### **ESCUTCHEON DESIGNS:** E3, E4, CN

| MODEL#          | PRODUCT DESCRIPTION               | 613E 626<br>BSP WSP | 605 606 611 612 618<br>619 625 629¹ 630¹ |
|-----------------|-----------------------------------|---------------------|--|
| SINGLE CYLINDER | ₹:                                |                     |  |
| 8890RL          | Fail Safe                         | \$1,470,00          | \$1 507 00                               |
| 8891RL          | Fail Secure                       | \$1,479.00          | \$1,503.00                               |
| SINGLE CYLINDE  | R WITH DEADBOLT:                  |                     |  |
| 8896RL          | Fail Safe                         |                     |  |
| 8897RL          | Fail Secure                       | \$1.507.00          | 61 520 00                                |
| 8898RL          | Fail Safe                         | \$1,504.00          | \$1,528.00                               |
| 8899RL          | Fail Secure                       |                     |  |
| DOUBLE CYLINDE  | R:                                |                     | ,  |
| 8894-2RL        | Fail Safe                         | \$1 F07 00          | 61 / 07 00                               |
| 8895-2RL        | Fail Secure \$1,583.00 \$1,607.00 |                     |  |
| DOUBLE CYLIND   | ER WITH DEADBOLT:                 |                     |  |
| 8896-2RL        | Fail Safe                         |                     |  |
| 8897-2RL        | Fail Secure                       | \$1 (00.00          | 61 / 70 00                               |
| 8898-2RL        | Fail Safe                         | \$1,608.00          | \$1,632.00                               |
| 8899-2RL        | Fail Secure                       |                     |  |
| NO CYLINDER OVI | ERRIDE:                           |                     |  |
| 8880RL          | Fail Safe                         |                     |  |
| 8881RL          | Fail Secure                       | 61 77F 00           | 61 700 00                                |
| 8884RL          | Fail Safe                         | \$1,375.00          | \$1,399.00                               |
| 8885RL          | Fail Secure                       |                     |  |

<sup>1.</sup> See the Variations page for details.

### **Electrified Lock Bodies**



Lockbodies for use with Reflections® levers shipped AFTER October 2011. For use with Reflections trim shipped prior to this date, please contact Technical Support.

| FUNCTION | LOCKBODY MODEL# | DESCRIPTION | LIST PRICE         |
|----------|-----------------|-------------|--------------------|
| EVERS:   |                 |             | '                  |
| 8880FL   | LBDY8880FL      | Fail Safe   |                    |
| 8881FL   | LBDY8881FL      | Fail Secure |                    |
| 8884FL   | LBDY8884FL      | Fail Safe   |                    |
| 8885FL   | LBDY8885FL      | Fail Secure | \$876.00           |
| 8890FL   | LBDY8890FL      | Fail Safe   | \$876.00           |
| 8891FL   | LBDY8891FL      | Fail Secure |                    |
| 8894-2FL | LBDY8894FL      | Fail Safe   |                    |
| 8895-2FL | LBDY8895FL      | Fail Secure |                    |
| 8896FL   | LBDY8896FL      | Fail Safe   |                    |
| 8896-2FL | LBDY8896FL      | Fail Safe   |                    |
| 8897FL   | LBDY8897FL      | Fail Secure |                    |
| 8897-2FL | LBDY8897FL      | Fail Secure | 00.000             |
| 8898FL   | LBDY8898FL      | Fail Safe   | -<br>\$929.00<br>- |
| 8898-2FL | LBDY8898FL      | Fail Safe   |                    |
| 8899FL   | LBDY8899FL      | Fail Secure |                    |
| 8899-2FL | LBDY8899FL      | Fail Secure |                    |

| ELECTRIFIED AND MECHANICAL OPTIONS:  |     |            |
|--|-----|------------|
| LBM: SPDT switch that monitors full retraction of latchbolt (available option for electrified functions only)  |     | \$315.00   |
| DBM: SPDT switch that monitors full retraction of deadbolt   |     |            |
| REX: SPDT switch that monitors activation of free lever  | ADD | \$290.00   |
| ITS: Integrated Total Security - Monitoring includes Request to Exit (REX), Lock Performance Monitoring (LPM), Concealed Door Position Status (DPS), and Cylinder Monitoring (CX). Available with 8890RL/8891RL only.* Locksets ordered with ITS option must be provided with Yale cylinder. Not available less cylinder. Handing must be specified. |     | \$1,131.00 |

<sup>\*</sup>NOTE: Electrified locks with ITS option are only available as solenoid inventory allows. Not available with EcoFlex® Technology. See page 218 for power supplies and electrified accessories.

| PART NUMBER LOCK FUNCTION |  | ALL FINISHES |
|---------------------------|--|--------------|
| ARMOR FRONT & STRIKE PACE | (S:  |              |
| 50-0020-8805-FIN          | 8880, 8881, 8884, 8885, 8890, 8891, 8892, 8893, 8894, 8894-2, 8895, 8895-2 | 600.00       |
| 50-0020-8820-FIN          | 8896, 8896-2, 8897, 8897-2, 8898, 8898-2. 8899, 8899-2                     | \$80.00      |

**NOTE:** Trim priced separately.

Armor Fronts and Strikes included with lockbodies only. Finish must be specified. Cylinders are not furnished with lock bodies; cylinders must be ordered separately.

## 8800 Series Mortise Lock Components



#### **COMPETITOR INDICATOR KITS VARIATIONS**

STANDARD FINISHES: Product will be furnished only in the finishes in which it is priced.

| ANSI/BHMA CODE | FINISH DESCRIPTION                      |
|----------------|---|
| BRASS:         |   |
| 605            | Bright Brass, Clear Coated              |
| 606            | Satin Brass, Clear Coated               |
| BRONZE:        |   |
| 612            | Satin Bronze, Clear Coated              |
| 613E           | Dark Oxidized Satin Bronze - equivalent |
| CHROME:        |   |
| 625            | Bright Chrome Plated                    |
| 626            | Satin Chrome Plated                     |

| ANSI/BHMA CODE   | FINISH DESCRIPTION                 |  |
|------------------|------------------------------------|--|
| STAINLESS STEEL: |                                    |  |
| 629*             | Bright Stainless Steel             |  |
| 630*             | Satin Stainless Steel              |  |
| NICKEL:          |                                    |  |
| 618              | Bright Nickel Plated, Clear Coated |  |
| 619              | Satin Nickel Plated, Clear Coated  |  |

<sup>\*</sup>Indicator escutcheons are nickel plated to match stainless steel

#### **COMPETITOR INDICATOR KITS FOR BEST® MORTISE LOCKS**

| DESCRIPTION                     | MODEL# | LIST PRICE |
|---------------------------------|--------|------------|
| Keyed Functions                 | BE190  |            |
| Cointurn for Emergency Override | BE193  | \$270.00   |
| Thumbturn                       | BE194  |            |

#### **COMPETITOR INDICATOR KITS FOR SCHLAGE® MORTISE LOCKS**

| DESCRIPTION                     | MODEL# | LIST PRICE |  |
|---------------------------------|--------|------------|--|
| Keyed Functions                 | SC190  | 6070.00    |  |
| Cointurn for Emergency Override | SC193  |            |  |
| Thumbturn                       | SC194  | \$270.00   |  |
| No Input - Blank                | SC197  |            |  |

#### **OPTIONS:**

| DESCRIPTION                        | SPECIFY OPTION CODE |
|------------------------------------|---------------------|
| Unlocked/Locked - Green/Red        | V10                 |
| Vacant/Occupied - Green/Red        | V20                 |
| Icons Only - Green/Red             | V30                 |
| Unlocked/Locked - White/Red        | V40                 |
| Vacant/Occupied - White/Red        | V50                 |
| Icons Only - White/Red             | V60                 |
| Ouvert/Fermé - Green/Red (French)  | V10F                |
| Libre/Occupée - Green/Red (French) | V20F                |

#### NOTES

When ordering competitor indicator kits, specify finish and V code required. i.e. SC190 x 626 x V10.

Kits accommodate indicators on one side of the door only. If indicators are required for both sides, 2 kits must be ordered as required by function.

### 8800 Series Mortise Lock Parts



#### **COMPETITOR INDICATOR KITS VARIATIONS**

| PART NUMBER                                  | DESCRIPTION   | LIST PRICE |  |
|--|---|------------|--|
| 50-8800-2304 x Finish                        | Best® Sectional Escutcheon - Cylinder                                   |            |  |
| 50-8800-2303 x Finish                        | Schlage® Sectional Escutcheon - Cylinder                                |            |  |
| 50-8800-0390* x Finish                       | Best Sectional Escutcheon - Thumbturn (includes thumbturn)              | \$118.00   |  |
| 50-8800-0389* x Finish                       | Schlage Sectional Escutcheon - Thumbturn (includes thumbturn)           |            |  |
| 50-8800-2302 x Finish                        | Best or Schlage Sectional Escutcheon - No Input / Blank                 |            |  |
| 50-8800-2301 x Finish                        | Best or Schlage Sectional Escutcheon - Cointurn (cointurn not included) | \$116.00   |  |
| 856F049                                      | Indicator Window  | \$5.00     |  |
| 858F241                                      | Display Assembly - Green Unlocked / Red Locked                          |            |  |
| 858F251                                      | Display Assembly - Green Vacant / Red Occupied                          |            |  |
| 858F261                                      | Display Assembly - Green Unlocked Icon / Red Locked Icon                |            |  |
| 858F271                                      | Display Assembly - White Unlocked / Red Locked                          | \$81.00    |  |
| 858F281                                      | Display Assembly - White Vacant / Red Occupied                          |            |  |
| 858F291                                      | Display Assembly - White Unlocked Icon / Red Locked Icon                |            |  |
| 865F241                                      | Display Assembly - Green Ouvert / Red Fermé                             |            |  |
| 865F251                                      | Display Assembly - Green Libre / Red Occupée                            |            |  |
| 855F619                                      | Best Spindle Cam - Thumbturn  | ¢17.00     |  |
| 855F707*                                     | Best Spindle Cam - Cylinder / No Input / Blank                          | \$17.00    |  |
| 855F747* x Finish                            | Best Spindle Cam - Cointurn (includes cointurn)                         | \$00.00    |  |
| 50-8800-7318* x Finish                       | Schlage Spindle Cam - Cointurn (includes cointurn)                      | \$20.00    |  |
| 50-8800-9322 Schlage Spindle Cam - Thumbturn |   | 617.00     |  |
| 50-8800-7314*                                | Schlage Spindle Cam - Cylinder / No Input / Blank                       | \$17.00    |  |
| 50-8800-0391                                 | Retaining Pad and Screw Kit   | \$5.00     |  |
| 855F658                                      | Mounting Plate  | \$16.00    |  |
| 858F497 x Finish                             | Screw Pack  | \$14.00    |  |
| 50-8800-9327                                 | Template Kit  | \$18.00    |  |

<sup>\*</sup>These parts are for 1-3/4" standard thickness doors. For other thicknesses, please contact factory.

### YPL Series Grade 1 Indicator Locks Variations



#### **STANDARD FINISHES:** Products will be furnished only in the following finishes.

| ANSI/BHMA CODE | FINISH DESCRIPTION                      |
|----------------|---|
| BRASS:         |   |
| 605            | Bright Brass, Clear Coated              |
| BRONZE:        |   |
| 613E           | Dark Oxidized Satin Bronze - equivalent |
| CHROME:        |   |
| 626            | Satin Chrome Plated                     |
| PAINTED:       |   |
| BSP            | Black Suede Powder Coat                 |

| PRODUCT OPTIONS                                     | DEDUCT | ADD      |
|---|--------|----------|
| SPECIAL STRIKES:                                    |        |          |
| 371 Strike with 1",1-1/2",1-3/4" or 2" lip with box | _      | \$2.00   |
| ANSI Strike 497 with 1 -1/8", 1-1/2" or 1-3/4" lip  | _      | \$18.00  |
| DOORS 1-3/4" THICK:                                 | _      | STD      |
| KNURLING: Not Available                             |        |          |
| ABRASIVE COATING:                                   |        |          |
| Outside (ABCO) or Inside (ABCI) Only                |        | \$67.00  |
| Both Sides (ABCB)                                   |        | \$134.00 |

### YPL Series Grade 1 Indicator Locks



LEVER DESIGN: Augusta-AU

| MODEL#    | PRODUCT DESCRIPTION 605 613E 626 BSP |          |  |
|-----------|--------------------------------------|----------|--|
| NON-KEY L | NON-KEY LATCHSETS:                   |          |  |
| YPL02     | Privacy, Bedroom or Bath             | \$309.00 |  |

CASE LOT: 6

SHIPPING WEIGHT: 4.5 Lbs. per lock

| MODEL#             | PRODUCT DESCRIPTION                          | ORDERED<br>SEPARATELY | ORDERED<br>WITH<br>LOCKSET |
|--------------------|--|-----------------------|----------------------------|
| STRIKES:           |  |                       |                            |
| 70S                | Full Lip Strike                              | \$7.00                | N/C                        |
| 202                | Strike Box (Not Plated)                      | \$2.00                | \$2.00                     |
| 371                | Strike 1-1/4" Lip with Box                   | \$11.00               | N/C                        |
| 371                | Strike 1", 1-1/2", 1-3/4" or 2" Lip with Box | \$22.00               | \$2.00                     |
| 497                | ANSI Strike Lip 1-1/4"                       | \$53.00               | STD                        |
| 497                | ANSI Strike 1-1/8", 1-1/2" or 1-3/4" Lip     | \$61.00               | \$18.00                    |
| *PLAIN LATCHBOLTS: |  |                       |                            |
| 693A               | 2-3/4" Backset, 2-1/4" x 1-1/8" Square Front | \$104.00              | STD                        |
| 378PL              | 2-3/8" Backset, 2-1/4" x 1" Square Front     | \$40.00               | N/C                        |

<sup>\*</sup>All latches have universal fronts for both flat and beveled door edges.

| PRODUCT DESCRIPTION   | MODEL/PART<br>NUMBER             | NO FINISH |
|---|----------------------------------|-----------|
| MISCELLANEOUS PARTS:  |                                  |           |
| Adapter Plate Kit for 1-3/8" Door - (sold as set of 2 plates)                         | APK-2                            | \$20.00   |
| Mounting Screw Pack (includes 2 mounting screws, ANSI strike screws and latch screws) | 81-9400-0090<br>(specify finish) | \$7.00    |
| Screw Pack for ANSI Strike and Latch  | 81-9400-0038<br>(specify finish) | \$3.50    |
| Screw Pack for "T" Strike or Full Lip Strike & Latch                                  | 81-9400-0009<br>(specify finish) | Ş3.5U     |

### 5400LN Series Grade 1 Lever Locks Variations





### **STANDARD FINISHES:** Product will be furnished only in the finishes in which it is priced.

| ANSI/BHMA CODE | FINISH DESCRIPTION                      |  |
|----------------|---|--|
| BRASS:         |   |  |
| 605            | Bright Brass, Clear Coated              |  |
| 606            | Satin Brass, Clear Coated               |  |
| BRONZE:        |   |  |
| 612            | Satin Bronze, Clear Coated              |  |
| 613E           | Dark Oxidized Satin Bronze - equivalent |  |

| ANSI/BHMA CODE | FINISH DESCRIPTION                |  |
|----------------|-----------------------------------|--|
| ,              | THURST PERSONNI FIGUR             |  |
| CHROME:        |                                   |  |
| 625            | Bright Chrome Plated              |  |
| 626            | Satin Chrome Plated               |  |
| NICKEL:        |                                   |  |
| 619            | Satin Nickel Plated, Clear Coated |  |
| PAINTED:       |                                   |  |
| 693            | Black Painted                     |  |
| BSP            | Black Suede Powder Coat           |  |
| WSP            | White Suede Powder Coat           |  |

| PRODUCT OPTIONS   | DEDUCT  | ADD      |
|---|---------|----------|
| LESS CYLINDER OR LESS CORE:   |         |          |
| Standard cylinder prep less cylinder, specify "x LC"  | \$90.00 |          |
| Ordering Example: AU5407LN x LC   | \$90.00 | _        |
| Large format interchangeable core prep less core, for 6-pin, specify "x ICLC"                     | \$0.00  | \$0.00   |
| Ordering Example: AU5407LN x ICLC   | \$0.00  | \$0.00   |
| 7-PIN CYLINDERS AND LFIC CORES:   |         |          |
| Add to 6-Pin cylinder/core  | _       | \$2.00   |
| INTERCHANGEABLE CORES:  |         |          |
| 1210 – LFIC 6-Pin (includes MK or GMK)  |         | \$83.00  |
| Ordering Example: AU5407LN x 1210 x 626   | _       | \$83.00  |
| A600 Best® Keyway SFIC 6-or 7-Pin (includes MK or GMK)  |         | \$73.00  |
| Ordering Example: B-AU5407LN x A600   | _       | \$13.00  |
| NOTE: 5421LN, 5429LN, 5430LN, 5439LN Not Available with IC Cores.                                 |         |          |
| CYLINDER OPTIONS: (See Page 83 for Ordering Examples)   |         |          |
| Lockset with SFIC Core Prep (less core)   | \$0.00  | \$0.00   |
| Lockset with Medeco®/ASSA® IC Core Prep (less core)   | \$0.00  | \$0.00   |
| Lockset with Schlage® IC Core Prep (less core)  | \$0.00  | \$0.00   |
| Lockset with Schlage® Standard Cylinder Prep (less cylinder)                                      | \$36.00 | \$0.00   |
| Lockset with Schlage® "C" Keyway Cylinder (specify cylinder model number 2802)                    | \$0.00  | \$0.00   |
| Lockset with Corbin Russwin "L4", Corbin "60", Russwin "D1", Sargent" "LA" or Schlage" "E" Keyway | \$0.00  | \$23.00  |
| Cylinder. (specify cylinder model number 3804 x keyway)   | \$0.00  | \$23.00  |
| SPECIAL STRIKES:  |         |          |
| ANSI Strike 497 with 1 -1/8", 1-1/2" or 1-3/4" lip  | _       | \$18.00  |
| 371 Strike with 1", 1-1/2", 1-3/4" or 2" Lip with Box   | _       | \$2.00   |
| SPLIT FINISHES: Higher List Price Applies   |         |          |
| LEAD SHIELDED:  | _       | \$264.00 |
| KNURLING:   |         |          |
| Outside (KNO) or Inside (KNI) Only  |         | \$109.00 |
| Both Sides (KNB)  |         | \$218.00 |
| ABRASIVE COATING:   |         |          |
| Outside (ABCO) or Inside (ABCI) Only  |         | \$67.00  |
| Both Sides (ABCB)   |         | \$134.00 |
| DOORS 1-3/4" THICK:   | _       | STD      |
| DOORS 1-3/8" THICK:   | _       | \$44.00  |
| DOORS 2-1/4" THICK:   | _       | \$4.00   |
| FLUSH TURN BUTTON: Available for 5425LN Function only. Suffix "FTB"                               | \$0.00  | \$0.00   |
| LOCKSET TO MEET FEMA 320: Suffix "TD"   | 60.00   | 60.00    |
| Ordering Example: AU5407LN x TD x 626   | \$0.00  | \$0.00   |
| MICROSHIELD*: Antimicrobial coating. Specify option "YMS".  | _       | \$95.00  |

 $Note: Security \ and \ Yale" \ KeyMark" \ Cylinders: see \ page \ 84 \ for \ pricing. \ These \ cylinders \ are \ priced \ and \ discounted \ separately.$ 

When Ordering: Specify finish.

## 5400LN Series Heavy-Duty Cylindrical Locks



**DESIGNS:** Augusta - AU Monroe - MO Pacific Beach - PB

| MODEL#       | PRODUCT DESCRIPTION              | 613E 626<br>BSP WSP | 605 606 612<br>619 625 693 |
|--------------|----------------------------------|---------------------|----------------------------|
| SINGLE CYLIN | IDER:                            |                     |                            |
| 5404LN       | Entry                            |                     |                            |
| 5405LN       | Storeroom or Closet              |                     |                            |
| 5406LN       | Service Station                  |                     |                            |
| 5407LN       | Entry                            | 4007.00             | 60/7.00                    |
| 5408LN       | Classroom                        | \$827.00            | \$843.00                   |
| 5422LN       | Corridor                         |                     |                            |
| 5429LN       | Communicating Classroom          |                     |                            |
| 5439LN       | Communicating Storeroom          |                     |                            |
| DOUBLE CYLI  | NDER:                            |                     |                            |
| 5417LN       | Apartment, Exit or Public Toilet |                     | \$933.00                   |
| 5418LN       | Intruder Classroom Security      | \$917.00            |                            |
| 5421LN       | Communicating                    | \$917.00            | \$933.00                   |
| 5430LN       | Utility, Asylum or Institutional | 1                   |                            |
| NON-KEYED I  | ATCHSETS:                        |                     |                            |
| 5401LN       | Passage or Closet                | \$706.00            | \$722.00                   |
| 5402LN       | Privacy, Bedroom or Bath         |                     |                            |
| 5403LN       | Patio or Privacy                 | \$757.00            | \$773.00                   |
| 5409LN       | Exit Latch                       | \$151.00            | \$115.00                   |
| 5425LN       | Privacy                          |                     |                            |
| 5428LN       | Communicating Passage            | \$706.00            | \$722.00                   |
| DUMMY TRIM   | :                                |                     |                            |
| 455LN        | Single Dummy Trim                | \$338.00            | \$346.00                   |
| 455LN-D      | Double Dummy Trim                | \$676.00            | \$692.00                   |

CASE LOT: 10

SHIPPING WEIGHT: 6 Lbs. per lock

**NOTE:** See following page for optional cylinder preps, optional IC Core preps, and optional cylinders furnished with locks.

## Electrified 5400LN Series Heavy-Duty Cylindrical Locks



**DESIGNS:** Augusta - AU Monroe - MO Pacific Beach - PB

| MODEL#                | PRODUCT DESCRIPTION | 613E 626<br>BSP WSP | 605 606<br>612 619<br>625 693 |
|-----------------------|---------------------|---------------------|-------------------------------|
| CYLINDER OVERRID      | E:                  |                     |                               |
| 5490LN                | Fail Safe           | 61157.00            | 61170.00                      |
| 5491LN                | Fail Secure         | \$1,156.00          | \$1,172.00                    |
| NO CYLINDER OVERRIDE: |                     |                     |                               |
| 5480LN                | Fail Safe           | ¢1.044.00           | \$1,082.00                    |
| 5481LN                | Fail Secure         | \$1,066.00          |                               |
| LOCKBODIES:           |                     |                     |                               |
| 5480LN                | Fail Safe           |                     | 407/ 00                       |
| 5481LN                | Fail Secure         | \$860.00            |                               |
| 5490LN                | Fail Safe           |                     | \$876.00                      |
| 5491LN                | Fail Secure         |                     |                               |

CASE LOT: 10

SHIPPING WEIGHT: 6 Lbs. per lock

Note: See page 218 for power supplies and electrified accessories.

|                          | OPTIONS  |            |  |
|--------------------------|--|------------|--|
| MODEL#                   | PRODUCT DESCRIPTION  | LIST PRICE |  |
| REX<br>(Request to Exit) | SPDT switch that monitors activation of inside lever (ordered with lock) <b>Example:</b> 5490LN x REX                                  | \$290.00   |  |
| REX<br>Retrofit Kit      | SPDT switch that monitors activation of inside lever (used with existing 5400LN locks, lock function must be specified when ordering.) |            |  |

SFIC Core Prep: prefix "B" to trim designation. Accepts all SFIC cores, 6- or 7-Pin.

**Example:** B-AU5407LN x Less Core.

**Medeco\*/ASSA\* IC Core Prep:** prefix "M" to trim designation. Not Available with MO or PB Levers. 6-Pin only.

**Example:** M-AU5407LN x Less Core.

**Schlage® IC Core Prep:** prefix "SI" to trim designation. 6-Pin only.

**Example:** SI-AU5407LN x Less Core.

**Schlage® Standard Cylinder Prep:** prefix "S" to trim designation. 6-Pin only.

**Example:** S-AU5407LN x Less Cylinder.

Lockset with Sargent® "LA" Keyway Cylinder. 6-Pin only.

**Example:** AU5407LN x 3804.

**Lockset with** Schlage® "C" Keyway Cylinder. 6-Pin only.

**Example:** AU5407LN x 2802.

When Ordering: Specify design, function and finish.

## 5400LN Series Heavy-Duty Cylindrical Lock Parts



| MODEL#     | PRODUCT DESCRIPTION                              | ORDERED<br>SEPARATELY | ORDERED WITH LOCKSET |
|------------|--|-----------------------|----------------------|
| PLAIN LATC | HBOLTS:  | '                     |                      |
| 693        | Beveled, 2-3/4" Backset, 1/2" Throw              | \$104.00              | STD                  |
| F693       | Flat, 2-3/4" Backset, 1/2" Throw                 | \$104.00              | N/C                  |
| 3693       | Beveled, 3-3/4" Backset, 1/2" Throw              | \$111.00              | \$7.00               |
| DEADLOCK   | NG LATCHBOLTS:                                   |                       |                      |
| E694       | Beveled, 2-3/4" Backset, 1/2" Throw              | \$132.00              | STD                  |
| F694       | Flat, 2-3/4" Backset, 1/2" Throw                 | \$132.00              | N/C                  |
| 3694       | Beveled, 3-3/4" Backset, 1/2" Throw              | \$148.00              | \$16.00              |
| 480B       | Beveled, 2-3/4" Backset, 3/4" Throw              | \$252.00              | \$120.00             |
| F480B      | Flat, 2-3/4" Backset, 3/4" Throw                 | \$232.00              |                      |
| 3480B      | Beveled, 3-3/4" Backset, 3/4" Throw              | \$266.00              | \$134.00             |
| BACKSET LI | NKS:   |                       |                      |
| 481        | Extension Link                                   | \$69.00               | \$69.00              |
| 481DL      | Extension Link (use with deadlocking latchbolts) | \$09.00               | \$09.00              |
| 482        | Extension Link                                   | \$93.00               | \$93.00              |
| 484        | Extension Link                                   | \$204.00              | \$204.00             |
| STRIKES:   |  |                       |                      |
| 371        | Strike 1-1/4" Lip with Box                       | \$11.00               | N/C                  |
| 371        | Strike 1", 1-1/2", 1-3/4" or 2" Lip with Box     | \$22.00               | \$2.00               |
| 497        | ANSI Strike 1-1/4" Lip                           | \$54.00               | STD                  |
| 497        | ANSI Strike 1-1/8", 1-1/2" or 1-3/4" Lip         | \$61.00               | \$18.00              |
| 497B       | Blank ANSI Strike 1-1/8" Lip                     | \$54.00               | _                    |
| 202        | Strike Box (not plated)                          | \$2.00                | \$2.00               |

| MODEL#     | PRODUCT DESCRIPTION   | ORDERED<br>SEPARATELY | ORDERED WITH LOCKSET |
|------------|---|-----------------------|----------------------|
| CYLINDERS: |   |                       |                      |
| 1802       | Standard Cylinder 6-Pin   | \$90.00               | N/C                  |
| 1802S      | Standard Inside Cylinder 6-Pin for 5417LN Function                | \$90.00               | IN/C                 |
| 1802A      | Standard Cylinder 7-Pin   | \$92.00               | \$2.00               |
| 5802       | Security Cylinder 6-Pin   | \$359.00              | \$269.00             |
| 5802A      | Security Cylinder 7-Pin   | \$363.00              | \$273.00             |
| 1210       | Large Format Interchangeable Core Only 6-Pin                      | \$83.00               | \$83.00              |
| 1220       | Large Format Interchangeable Core Only 7-Pin                      | \$85.00               | \$85.00              |
| 5210       | Security Large Format Interchangeable Core Only 6-Pin             | \$330.00              | \$330.00             |
| 5220       | Security Large Format Interchangeable Core Only 7-Pin             | \$334.00              | \$334.00             |
| K402       | Yale® KeyMark® Cylinder   | \$113.00              | \$113.00             |
| K800       | Yale® KeyMark® Large Format Interchangeable Core Only 6-or 7-Pin  | \$121.00              | \$121.00             |
| K600       | Yale® KeyMark® Small Format Interchangeable Core Only 6-or 7-Pin  | \$115.00              | \$115.00             |
| A600       | Best® Keyway Small Format Interchangeable Core Only 6-or 7-Pin    | \$73.00               | \$73.00              |
| 2802       | Schlage® "C" Keyway Cylinder 6-Pin - 0-bitted or Keyed Random     | \$90.00               | N/C                  |
| 3804       | Other Manuf. Keyway Cylinder 6-Pin - Keyed Random, Specify Keyway | \$113.00              | \$23.00              |
| 107S       | Schlage® Cylinder Adapter Kit                                     | \$27.00               | \$27.00              |

When Ordering: Specify finish.

## 5400LN Series Heavy-Duty Cylindrical Lock Parts



| DESCRIPTION             | FUNCTIONS                                     | AU           | МО           | РВ           |
|-------------------------|---|--------------|--------------|--------------|
| LEVERS ONLY:            | EVERS ONLY:                                   |              |              |              |
| Plain Inside            | 01, 05, 08, 09,<br>28, 455LN                  | 14-5401-6063 | 14-5401-6064 | 14-5401-6062 |
| Plain Outside           | 01  | 14-5401-6063 | 14-5401-6064 | 14-5401-6062 |
| Privacy Outside         | 02  | 14-5402-6025 | 14-5402-6024 | 14-5402-6023 |
| Cylinder std 6 or 7 pin | 04, 05, 06, 07, 08, 17, 18, 21,<br>22, 29, 30 | 14-5407-6038 | 14-5407-6042 | 14-5407-6062 |
| Button                  | 02, 03, 06, 07, 22, 25                        | 14-5407-6038 | 14-5407-6042 | 14-5407-6062 |
| I/S Yale® LFIC 6-Pin    | 17, 18  | 14-5417-6021 | 14-5417-6030 | 14-5417-6040 |
| I/S Yale® LFIC 7-Pin    | 17, 18  | 14-5417-6022 | 14-5417-6031 | 14-5417-6041 |
| I/S SFIC 6- or 7-Pin    | 17, 18  | 14-5417-6029 | 14-5417-6032 | 14-5417-6042 |
| I/S Schlage® LFIC 6-Pin | 17, 18  | 14-5417-6059 | 14-5417-6061 | 14-5417-6060 |
| I/S Medeco®/ASSA® LFIC  | 17, 18  | 14-5417-6023 | N/A          | N/A          |

| PRODUCT DESCRIPTION | ALL FINISHES |
|---------------------|--------------|
| ALL LEVERS          | \$158.00     |

| DESCRIPTION                  | FUNCTIONS                         | AU           | МО           | РВ           |
|------------------------------|-----------------------------------|--------------|--------------|--------------|
| LEVER ASSEMBLIES:            |                                   |              |              |              |
| Plain O/S Security           | 03, 09                            | 14-5403-0051 | 14-5403-0052 | 14-5403-0053 |
| O/S Yale® LFIC 6-Pin         | 04, 05, 06, 07,<br>08, 17, 18, 22 | 14-5407-0076 | 14-5407-0019 | 14-5407-0030 |
| O/S Yale® LFIC 7-Pin         | 04, 05, 06, 07,<br>08, 17, 18, 22 | 14-5407-0077 | 14-5407-0021 | 14-5407-0031 |
| O/S SFIC 6- or 7-Pin         | 04, 05, 06, 07,<br>08, 17, 18, 22 | 14-5407-0040 | 14-5407-0041 | 14-5407-0042 |
| O/S Schlage® LFIC 6-Pin      | 04, 05, 06, 07,<br>08, 17, 18, 22 | 14-5407-0904 | 14-5407-6209 | 14-5407-0905 |
| O/S Medeco*/ASSA* LFIC 6-Pin | 04, 05, 06, 07,<br>08, 17, 18, 22 | 14-5407-0078 | N/A          | N/A          |

| PRODUCT DESCRIPTION  | ALL FINISHES |
|----------------------|--------------|
| ALL LEVER ASSEMBLIES | \$196.00     |

When Ordering: Specify finish.

## 5400LN Series Heavy-Duty Cylindrical Lock Parts



| MODEL#      | PRODUCT DESCRIPTION              | PART NUMBER  | ALL FINISHES |  |
|-------------|----------------------------------|--------------|--------------|--|
| LOCKBODIES: | OCKBODIES: (specify finish)      |              |              |  |
| 5401LN      | Passage or Closet                | 14-5401-0914 | \$142.00     |  |
| 5402LN      | Privacy, Bedroom or Bath         | 14-5402-0902 | 61/7.00      |  |
| 5403LN      | Patio or Privacy                 | 14-5402-0902 | \$163.00     |  |
| 5404LN      | Entry                            | 14-5404-0528 |              |  |
| 5405LN      | Storeroom or Closet              | 14-5405-0901 |              |  |
| 5406LN      | Service Station                  | 14-5406-0402 | \$204.00     |  |
| 5407LN      | Entry                            | 14-5407-0902 | \$204.00     |  |
| 5408LN      | Classroom                        | 14-5408-0901 |              |  |
| 5409LN      | Exit Latch                       | 14-5405-0901 |              |  |
| 5417LN      | Apartment, Exit or Public Toilet | 14-5417-0902 |              |  |
| 5418LN      | Intruder Classroom Security      | 14-5418-0902 | \$235.00     |  |
| 5421LN      | Communicating                    | 14-5421-0901 |              |  |
| 5422LN      | Corridor                         | 14-5422-0902 | \$204.00     |  |
| 5425LN      | Privacy                          | 14-5425-0114 | \$204.00     |  |
| 5428LN      | Communicating Passage            | 14-5428-0111 | \$142.00     |  |
| 5429LN      | Communicating Classroom          | 14-5429-0007 | \$204.00     |  |
| 5430LN      | Utility, Asylum or Institutional | 14-5430-0901 | \$235.00     |  |
| 5439LN      | Communicating Storeroom          | 14-5439-0001 | \$204.00     |  |

| PRODUCT DESCRIPTION                              | PART NUMBER                   | NO FINISH |
|--|-------------------------------|-----------|
| MISCELLANEOUS PARTS:                             |                               |           |
| Rose Scalp                                       | 14-5401-2711-(specify finish) | \$36.30   |
| Spacers for 1-3/8" Door - Available only in sets | 001661                        | \$45.60   |
| Inside Rose and Shank Assembly                   | 14-5401-0656-048              | \$54.00   |
| Outside Rose and Shank Assembly                  | 14-5407-0108-048              | \$62.30   |
| Through Bolts (price each - 2 required)          | 81-0011-0588-036              | \$4.10    |
| Retainer Spring Pad                              | 14-5407-9034-999              | \$3.50    |
| Blank Rose Assembly                              | 14-5401-0909-000              | \$71.30   |
| Dummy Rose Assembly                              | 14-5455-0081-048              | \$50.60   |
| Screw Pack for ANSI Strike and Latch             | 81-9400-0038-(specify finish) | ¢7.Γ0     |
| Screw Pack for "T" Strike and Latch              | 81-9400-0009-(specify finish) | \$3.50    |
| Cylindrical Drill Jig                            | 14-9000-9500                  | \$24.00   |

### 5400CK Series Grade 1 Knob Locks Variations



#### **STANDARD FINISHES:** Product will be furnished only in the finishes in which it is priced.

| ANSI/BHMA<br>CODE |   |  |
|-------------------|---|--|
| BRASS:            |   |  |
| 605               | Bright Brass, Clear Coated              |  |
| BRONZE:           |   |  |
| 613E              | Dark Oxidized Satin Bronze - equivalent |  |

| ANSI/BHMA<br>CODE | FINISH DESCRIPTION    |  |
|-------------------|-----------------------|--|
| STAINLESS ST      | TEEL:                 |  |
| 630               | Satin Stainless Steel |  |

| PRODUCT OPTION   | DEDUCT  | ADD     |  |  |
|--|---------|---------|--|--|
| LESS CYLINDER OR LESS CORE:  |         |         |  |  |
| Standard cylinder prep less cylinder, specify "x LC" Ordering Example: CA5407CK x LC       | \$90.00 | _       |  |  |
| INTERCHANGEABLE CORES:   |         |         |  |  |
| A600 Best® Keyway SFIC 6-or 7-Pin (includes MK or GMK) Ordering Example: B-CA5407CK x A600 | _       | \$73.00 |  |  |
| CYLINDER OPTION:   |         |         |  |  |
| Lockset with SFIC Core Prep (less core) Carolina (CA) Knob only.                           | _       | \$0.00  |  |  |
| SPECIAL STRIKES:   |         |         |  |  |
| ANSI Strike 497 with 1 1/8", 1 1/2" or 1 3/4" lip  | _       | \$18.00 |  |  |
| 371 Strike 1-1/4" Lip with Box   | _       | N/C     |  |  |
| 371 Strike 1", 1-1/2", 1-3/4" or 2" Lip with Box   | _       | \$2.00  |  |  |
| SPLIT FINISHES: Not available  |         |         |  |  |
| KNURLING: Not available  |         |         |  |  |
| ABRASIVE COATING: Not available  |         |         |  |  |
| MICROSHIELD*: Not available  |         |         |  |  |

## 5400CK Series Heavy-Duty Cylindrical Locksets



**DESIGNS:** Carolina - CA

| MODEL#          | PRODUCT DESCRIPTION              | 605 613E 630 |
|-----------------|----------------------------------|--------------|
| SINGLE CYLINDER | :                                |              |
| 5405CK          | Storeroom or Closet              |              |
| 5407CK          | Entry                            | \$719.00     |
| 5408CK          | Classroom                        |              |
| DOUBLE CYLINDER | R:                               |              |
| 5430CK          | Utility, Asylum or Institutional | \$809.00     |
| NON-KEYED LATC  | HSETS:                           |              |
| 5401CK          | Passage or Closet                | \$613.00     |
| 5402CK          | Privacy, Bedroom or Bath         | \$616.00     |
| DUMMY TRIM:     |                                  |              |
| 5455CK          | Single Dummy Trim                | \$430.00     |

CASE LOT: 10

SHIPPING WEIGHT: Approx. 3 Lbs. per lock

**SFIC Core Prep:** prefix "B" to trim designation, 6- or 7-Pin.

**Example:** B-CA5407CK x Less Core.

## 5400CK Series Heavy-Duty Cylindrical Lock Parts



| MODEL#            | PRODUCT DESCRIPTION  | ORDERED<br>SEPARATELY | ORDERED WITH LOCKSET |
|-------------------|--|-----------------------|----------------------|
| PLAIN LATCHBOLTS: |  | ·                     |                      |
| 693A              | Universal, 2-3/4" Backset, 1/2" Throw  | \$104.00              | STD                  |
| DEADLOCKING LATCH | BOLTS:   |                       |                      |
| 694A              | Universal, 2-3/4" Backset, 1/2" Throw  | \$87.00               | STD                  |
| STRIKES:          |  |                       |                      |
| 371               | Strike 1-1/4" Lip with Box (Optional)  | \$11.00               | N/C                  |
| 371               | Strike 1", 1-1/2", 1-3/4" or 2" Lip with Box (Optional)                            | \$22.00               | \$2.00               |
| 497               | ANSI Strike 1-1/4" Lip   | \$54.00               | STD                  |
| 497               | ANSI Strike 1-1/2" or 1-3/4" Lip Length  | \$61.00               | \$18.00              |
| 497B              | ANSI Blank Strike (Optional)   | \$54.00               | _                    |
| 202               | Strike Box (not plated)  | \$2.00                | \$2.00               |
| MISCELLANEOUS:    |  |                       |                      |
| 81-2012-0416      | $\#8-8-32 \times 3/4$ " Phillips flat head combination screw pack (specify finish) |                       |                      |
| 81-2022-0416      | $\#8-8-32 \times 3/4$ " Phillips flat head combination screw pack (specify finish) | \$2.00                | \$2.00               |
| 81-2012-0620      | #12-12-24 x 1" Phillips flat head combination screw pack (specify finish)          |                       |                      |
| 14-5400-0608      | Screw pack (includes latchbolt, strike and through bolt screws) Specify finish     | \$8.00                | \$8.00               |
| 14-5400-0610-999  | SFIC Tailpiece Kit (includes tailpiece plus spacer for 6-pin)                      | \$27.40               | \$27.40              |

| MODEL#               | PRODUCT DESCRIPTION   | ORDERED<br>SEPARATELY | ORDERED WITH LOCKSET |
|----------------------|---|-----------------------|----------------------|
| CYLINDER X TAILPIECE |   |                       |                      |
| 1803-54K             | Standard Cylinder 6-Pin   | \$90.00               | N/C                  |
| 5803-54K             | Security Cylinder 6-Pin   | \$359.00              | \$269.00             |
| K403-54K             | Yale <sup>®</sup> KeyMark <sup>®</sup> Cylinder                           | \$113.00              | \$113.00             |
| K600                 | Yale° KeyMark° Cylinder Small Format Interchangeable Core Only 6-or 7-Pin | \$115.00              | \$115.00             |
| A600                 | Best® Keyway Small Format Interchangeable Core Only 6-or 7-Pin            | \$73.00               | \$73.00              |



### 5300LN Series Grade 2 Lever Locks Variations





#### **STANDARD FINISHES:** Product will be furnished only in the finishes in which it is priced.

| ANSI/BHMA CODE | FINISH DESCRIPTION                      |  |
|----------------|---|--|
| BRASS:         |   |  |
| 605            | Bright Brass, Clear Coated              |  |
| 606            | Satin Brass, Clear Coated               |  |
| BRONZE:        |   |  |
| 612            | Satin Bronze, Clear Coated              |  |
| 613E           | Dark Oxidized Satin Bronze - equivalent |  |

| ANSI/BHMA CODE                        | FINISH DESCRIPTION      |  |
|---------------------------------------|-------------------------|--|
| CHROME:                               |                         |  |
| 625                                   | Bright Chrome Plated    |  |
| 626                                   | Satin Chrome Plated     |  |
| NICKEL:                               |                         |  |
| 619 Satin Nickel Plated, Clear Coated |                         |  |
| PAINTED:                              |                         |  |
| 693                                   | Black Painted           |  |
| BSP                                   | Black Suede Powder Coat |  |
| WSP                                   | White Suede Powder Coat |  |

| PRODUCT OPTIONS   | DEDUCT  | ADD      |
|---|---------|----------|
| LESS CYLINDER OR LESS CORE:   |         |          |
| Standard cylinder prep less cylinder, specify "x LC" Ordering Example: AU5307LN x LC  | \$90.00 | _        |
| Large format interchangeable core prep less core, for 6-pin, specify "x ICLC" Ordering Example: AU5307LN x ICLC   | \$0.00  | \$0.00   |
| CYLINDERS AND LFIC CORES: 6-Pin only  |         |          |
| INTERCHANGEABLE CORES:  |         |          |
| 1210 – LFIC 6-Pin (includes MK or GMK)<br>Ordering Example: AU5307LN x 1210 x 626   | _       | \$83.00  |
| A600 Best® Keyway SFIC 6-or 7-Pin (includes MK or GMK) Ordering Example: B-AU5307LN x A600  | _       | \$73.00  |
| NOTE: 5318LN, 5321LN, 5329LN, 5330LN, 5339LN not available with IC Cores.   |         |          |
| CYLINDER OPTIONS: (See page 93 for ordering example)  |         |          |
| Lockset with SFIC Core Prep (less core)   | \$0.00  | \$0.00   |
| Lockset with Medeco®/ASSA® IC Core Prep (less core)   | \$0.00  | \$0.00   |
| Lockset with Schlage® IC Core Prep (less core)  | \$0.00  | \$0.00   |
| Lockset with Schlage® Standard Cylinder Prep (less cylinder)  | \$36.00 | \$0.00   |
| Lockset with Schlage® "C" Keyway Cylinder (specify cylinder model number 2803-47L)  | \$0.00  | \$0.00   |
| Lockset with Corbin Russwin "L4", Corbin "60", Russwin "D1", Sargent® "LA" or Schlage® "E" Keyway Cylinder. (specify cylinder model number 3803-47L x keyway) | \$0.00  | \$23.00  |
| SPECIAL STRIKES:  |         |          |
| ANSI Strike 497 with 1-1/8", 1-1/2" or 1-3/4" lip   | _       | \$18.00  |
| SPLIT FINISHES: Higher List Price Applies   |         |          |
| KNURLING: Available for all levers in 613E, 626 and BSP finishes only   |         |          |
| Outside (KNO) or Inside (KNI) Only  |         | \$109.00 |
| Both Sides (KNB)  |         | \$218.00 |
| ABRASIVE COATING:   |         |          |
| Outside (ABCO) or Inside (ABCI) Only  |         | \$67.00  |
| Both Sides (ABCB)   |         | \$134.00 |
| DOORS 1-3/4" THICK: Adjustable to 2" Thick  | _       | STD      |
| DOORS 1-3/8" OR 2-1/4" THICK:   |         | \$4.00   |
| FLUSH TURN BUTTON: Available for 5325LN Function only. Suffix "FTB"   | \$0.00  | \$0.00   |
| MICROSHIELD*: Antimicrobial coating. Specify "YMS".   | _       | \$95.00  |

Note: Security and Yale® KeyMark® Cylinders: see page 94 for pricing. These cylinders are priced and discounted separately.

When Ordering: Specify design and finish.

## 5300LN Series Cylindrical Lever Locks



**DESIGNS:** Augusta - AU Pacific Beach - PB Monroe - MO

| MODEL#        | PRODUCT DESCRIPTION              | 613E 626<br>BSP WSP | 605 606 612<br>619 625 693 |  |  |  |
|---------------|----------------------------------|---------------------|----------------------------|--|--|--|
| SINGLE CYLINE | SINGLE CYLINDER:                 |                     |                            |  |  |  |
| 5304LN        | Entry                            |                     |                            |  |  |  |
| 5305LN        | Storeroom or Closet              |                     |                            |  |  |  |
| 5306LN        | Service Station                  |                     |                            |  |  |  |
| 5307LN        | Entry                            | Δ700 00             | Δ/1/ 00                    |  |  |  |
| 5308LN        | Classroom                        | \$398.00            | \$414.00                   |  |  |  |
| 5322LN        | Corridor                         |                     |                            |  |  |  |
| 5329LN        | Communicating Classroom          |                     |                            |  |  |  |
| 5339LN        | Communicating Storeroom          |                     |                            |  |  |  |
| DOUBLE CYLIN  | DOUBLE CYLINDER:                 |                     |                            |  |  |  |
| 5318LN        | Intruder Classroom Security      |                     | \$504.00                   |  |  |  |
| 5321LN        | Communicating                    | \$488.00            |                            |  |  |  |
| 5330LN        | Utility, Asylum or Institutional |                     |                            |  |  |  |
| NON-KEY LATC  | NON-KEY LATCHSETS:               |                     |                            |  |  |  |
| 5301LN        | Passage or Closet                | \$327.00            | \$343.00                   |  |  |  |
| 5302LN        | Privacy, Bedroom or Bath         |                     |                            |  |  |  |
| 5303LN        | Patio or Privacy                 | \$349.00            | \$365.00                   |  |  |  |
| 5309LN        | Exit Latch                       | \$349.00            | \$303.00                   |  |  |  |
| 5325LN        | Privacy                          |                     |                            |  |  |  |
| 5328LN        | Communicating Passage            | \$327.00            | \$343.00                   |  |  |  |
| DUMMY TRIM:   |                                  |                     |                            |  |  |  |
| 355LN         | Single Dummy Trim                | \$139.00            | \$147.00                   |  |  |  |
| 355LN-D       | Double Dummy Trim                | \$278.00            | \$294.00                   |  |  |  |

CASE LOT: 10

SHIPPING WEIGHT: 4.8 Lbs. per lock

### Electrified 5300LN Series Cylindrical Lever Locks



**DESIGNS:** Augusta - AU Monroe - MO Pacific Beach - PB

| MODEL#        | PRODUCT DESCRIPTION   | 613E 626<br>BSP WSP | 605 606 612<br>619 625 693 |  |  |
|---------------|-----------------------|---------------------|----------------------------|--|--|
| CYLINDER OVER | RRIDE:                | 1                   | I                          |  |  |
| 5390LN        | Fail Safe             | ά710 00             | Δ77F 00                    |  |  |
| 5391LN        | Fail Secure           | \$719.00            | \$735.00                   |  |  |
| NO CYLINDER O | NO CYLINDER OVERRIDE: |                     |                            |  |  |
| 5380LN        | Fail Safe             | <b>A</b> /00.00     | \$645.00                   |  |  |
| 5381LN        | Fail Secure           | \$629.00            |                            |  |  |
| LOCKBODIES:   |                       |                     |                            |  |  |
| 5380LN        | Fail Safe             |                     |                            |  |  |
| 5381LN        | Fail Secure           | \$499.00            | \$515.00                   |  |  |
| 5390LN        | Fail Safe             |                     | \$515.00                   |  |  |
| 5391LN        | Fail Secure           |                     |                            |  |  |

CASE LOT: 10

SHIPPING WEIGHT: 4.8 Lbs. per lock

Note: See page 218 for power supplies and electrified accessories.

SFIC Core Prep: prefix "B" to trim designation. Accepts all SFIC cores, 6- or 7-Pin.

**Example:** B-AU5307LN x Less Core.

Medeco\*/ASSA\* IC Core Prep: prefix "M" to trim designation. Not Available with MO or PB Levers. 6-Pin only.

**Example:** M-AU5307LN x Less Core.

Schlage® IC Core Prep: prefix "SI" to trim designation. Not Available with MO Levers. 6-Pin only.

**Example:** SI-AU5307LN x Less Core.

 $\begin{array}{c} \textbf{Schlage}^* \ \textbf{Cylinder Prep:} \ \text{prefix "S" to trim designation. 6-Pin only.} \\ \textbf{Example:} \ \ \text{S-AU5307LN} \ \ x \ Less \ \ \text{Cylinder.} \end{array}$ 

Lockset with Sargent® "LA" Keyway Cylinder. 6-Pin only.

**Example:** AU5307LN  $\times$  3803-47L  $\times$  LA.

**Lockset with** Schlage® "C" Keyway Cylinder. 6-Pin only.

**Example:** AU5307LN x 2803-47L.

## 5300LN Series Cylindrical Lever Lock Parts



| MODEL#         | PRODUCT DESCRIPTION                           | ORDERED<br>SEPARATELY | ORDERED WITH LOCKSET |
|----------------|---|-----------------------|----------------------|
| TRIKES:        |   |                       |                      |
| 70S            | Full Lip Strike (Optional)                    | Å7.00                 | N/C                  |
| 71S            | 1/4" Radius Full Lip Strike (Optional)        | \$7.00                | N/C                  |
| 202            | Strike Box (Not Plated)                       | \$2.00                | \$2.00               |
| 371            | Strike 1-1/4" Lip with Box                    | \$11.00               | N/C                  |
| 371            | Strike 1", 1-1/2", 1-3/4" or 2" Lip with Box  | \$22.00               | \$2.00               |
| 497            | ANSI Strike Lip 1-1/4"                        | \$54.00               | STD                  |
| 497            | ANSI Strike with 1-1/8", 1-1/2" or 1-3/4" Lip | \$61.00               | \$18.00              |
| 497B           | Blank ANSI Strike (Optional)                  | \$54.00               |                      |
| PLAIN LATCHBOL | TS:   | ·                     |                      |
| 380BN          | 2-3/4" Backset, 2-1/4" x 1-1/8" Front         | \$43.00               | STD                  |
| 380DN          | 2-3/4" Backset, 2-1/4" x 1" Front             | \$43.00               | N/C                  |
| 378N           | 2-3/8" Backset, 2-1/4" x 1" Front             | \$43.00               | N/C                  |
| 3380BN         | 3-3/4" Backset, 2-1/4" x 1-1/8" Front         | \$56.00               | \$13.00              |
| 3380DN         | 3-3/4" Backset, 2-1/4" x 1" Front             | \$56.00               | \$13.00              |
| DEADLOCKING LA | TCHBOLTS:                                     | ·                     |                      |
| 380AN          | 2-3/4" Backset, 2-1/4" x 1-1/8" Front         |                       | STD                  |
| 380CN          | 2-3/4" Backset, 2-1/4" x 1" Front             | \$50.00               | N/C                  |
| 380N           | 2-3/8" Backset, 2-1/4" x 1" Front             |                       | N/C                  |
| 3380AN         | 3-3/4" Backset, 2-1/4" x 1-1/8" Front         | \$71.00               | \$21.00              |
| 3380CN         | 3-3/4" Backset, 2-1/4" x 1" Front             | \$71.00               |                      |

<sup>\*</sup> All latches have universal fronts for both flat and beveled door edges.

| MODEL#                   | PRODUCT DESCRIPTION                              | ORDERED<br>SEPARATELY | ORDERED WITH LOCKSET |
|--------------------------|--|-----------------------|----------------------|
| BACKSET EXTENSION LINKS: |  |                       |                      |
| 381N                     | Link 5" Total Backset for 378N/380N Latchbolts   | \$35.00               | \$35.00              |
| 381AN                    | Link 5" Total Backset for 380AN/380BN Latchbolts |                       |                      |

| MODEL#           | PRODUCT DESCRIPTION   | ORDERED<br>SEPARATELY | ORDERED WITH LOCKSET |
|------------------|---|-----------------------|----------------------|
| CYLINDERS:       |   |                       |                      |
| 1803-47L         | Standard Cylinder 6-Pin   | \$90.00               | N/C                  |
| 5803-47L         | Security Cylinder 6-Pin   | \$359.00              | \$269.00             |
| 1210             | Large Format Interchangeable Core Only 6-Pin                      | \$83.00               | \$83.00              |
| 5210             | Security Large Format Interchangeable Core Only 6-Pin             | \$330.00              | \$330.00             |
| K402             | Yale® KeyMark® Cylinder   | \$113.00              | \$113.00             |
| K800             | Yale® KeyMark® Large Format Interchangeable Core Only 6-Pin       | \$121.00              | \$121.00             |
| K600             | Yale® KeyMark® Small Format Interchangeable Core Only 6-or 7-Pin  | \$115.00              | \$115.00             |
| A600             | Best® Keyway Small Format Interchangeable Core Only 6-or 7-Pin    | \$73.00               | \$73.00              |
| 2803-47L         | Schlage® "C" Keyway Cylinder 6-Pin - 0-bitted or Keyed Random     | \$90.00               | N/C                  |
| 3803-47L         | Other Manuf. Keyway Cylinder 6-Pin - Keyed Random, Specify Keyway | \$113.00              | \$23.00              |
| 108S, *108L      | Schlage <sup>®</sup> Cylinder Adapter Kit                         | \$27.00               | \$27.00              |
| 9053             | Cylinder Sleeve for K402 Cylinder                                 | \$11.10               | \$11.10              |
| 14-1803-9001-999 | Cylinder Sleeve for 1803-47L/5803-47L Cylinders                   | \$11.10               | N/C                  |

<sup>\*2-1/4&</sup>quot; Door

When Ordering: Specify finish.

## 5300LN Series Cylindrical Lever Lock Parts



| MODEL#               | PRODUCT DESCRIPTION              | 1-3/8"*, 1-3/4", 2" DOOR | 2-1/4" DOOR  | ALL FINISHES |
|----------------------|----------------------------------|--------------------------|--------------|--------------|
| LOCKBODIES: (spec    | ify finish)                      |                          |              |              |
| 5301LN               | Passage or Closet                | 14-5401-0914             | 14-5401-0924 | \$142.00     |
| 5302LN               | Privacy Bedroom or Bath          | 14-5402-0902             | 14-5402-0903 | 61/7.00      |
| 5303LN               | Patio or Privacy                 | 14-5402-0902             | 14-5402-0903 | \$163.00     |
| 5304LN               | Entry                            | 14-5407-0902             | 14-5407-0903 |              |
| 5305LN               | Storeroom or Closet              | 14-5405-0901             | 14-5405-0902 |              |
| 5306LN               | Service Station                  | 14-5406-0402             | 14-5406-0403 | \$204.00     |
| 5307LN               | Entry                            | 14-5407-0902             | 14-5407-0903 |              |
| 5308LN               | Classroom                        | 14-5408-0901             | 14-5408-0902 |              |
| 5309LN               | Exit Latch                       | 14-5405-0902             | 14-5405-0902 | \$204.00     |
| 5318LN               | Intruder Classroom Security      | 14-5418-0902             | 14-5418-0903 | \$07F.00     |
| 5321LN               | Communicating                    | 14-5421-0901             | 14-5421-0902 | \$235.00     |
| 5322LN               | Corridor                         | 14-5422-0903             | 14-5422-0906 | \$204.00     |
| 5325LN               | Privacy                          | 14-5406-0402             | 14-5406-0403 | \$163.00     |
| 5328LN               | Communicating Passage            | 14-5428-0111             | 14-5428-0112 | \$142.00     |
| 5329LN               | Communicating Classroom          | 14-5429-0007             | 14-5429-0008 | \$204.00     |
| 5330LN               | Utility, Asylum or Institutional | 14-5430-0901             | 14-5430-0902 | \$235.00     |
| 5339LN               | Communicating Storerrom          | 14-5439-0001             | 14-5439-0002 | \$204.00     |
| ockbodies for 1-3/8' | or 2-1/4" doors                  |                          | ADD          | \$4.00       |

**NOTE:** Lockbodies for use with locksets ordered prior to March 2012 will require a new rose plate assembly. Therefore, part number 14-5300-0030-010 must also be ordered.

<sup>\*1-3/8&</sup>quot; doors must be specified in the order

| MODEL#       | PRODUCT DESCRIPTION          | AU           | МО           | PB           | ALL FINISHES |  |
|--------------|------------------------------|--------------|--------------|--------------|--------------|--|
| LEVERS ONLY: |                              |              |              | '            |              |  |
| 350L         | Plain Inside                 | 14-5301-6040 | 14-5301-6902 | 14-5301-6054 |              |  |
| 350L         | Passage Outside              | 14-5301-6040 | 14-5301-6902 | 14-5301-6054 |              |  |
| 350PO        | Patio Outside                | 14-5303-6060 | 14-5303-6067 | 14-5303-6066 | \$85.00      |  |
| 350EK        | Outside Emergency Key        | 14-5302-6058 | 14-5302-6585 | 14-5302-6062 | \$65.00      |  |
| 350LK        | Cylinder                     | 14-5300-6039 | 14-5305-6056 | 14-5305-6054 |              |  |
| 350LP        | Button                       | 14-5300-6039 | 14-5305-6056 | 14-5305-6054 |              |  |
| 350LR        | Yale® LFIC 1-3/4" Door       | 14-5305-0006 | 14-5305-0014 | 14-5305-0010 |              |  |
| 350LR        | Yale® LFIC 2-1/4" Door       | 14-5305-0018 | 14-5305-0026 | 14-5305-0022 |              |  |
| 350LB        | SFIC 1-3/4" Door             | 14-5305-0008 | 14-5305-0016 | 14-5305-0012 |              |  |
| 350LB        | SFIC 2-1/4" Door             | 14-5300-6030 | 14-5305-0028 | 14-5305-0024 | \$105.00     |  |
| 350LS        | Schlage® LFIC 1-3/4" Door    | 14-5305-0009 |              | 14-5305-0013 |              |  |
| 350LS        | Schlage® LFIC 2-1/4" Door    | 14-5305-0021 | N/A          | 14-5305-0025 |              |  |
|              | ASSA/Medeco LFIC 1-3/4" Door | 14-5305-6028 |              | N/A          |              |  |

When Ordering: Specify design, function and finish.

## 5300LN Series Cylindrical Lever Lock Parts



| PRODUCT DESCRIPTION                                    | PART NUMBER                   | ALL FINISHES |
|--|-------------------------------|--------------|
| OTHER COMPONENTS:                                      |                               | '            |
| Lever Support Spring                                   | 14-5300-1021-999              | \$6.60       |
| Inside Rose Support Assembly                           | 14-5301-0705-048              |              |
| Inside Rose Support Assembly (5321LN,5329LN)           | 14-5321-0003-048              | \$70.70      |
| Outside Rose Support Assembly                          | 14-5303-0001-048              | \$38.70      |
| Outside Rose Support Assembly (5301LN,5302LN)          | 14-5301-0704-048              |              |
| Rose Scalp (specify finish)                            | 14-5300-X024-(specify finish) | \$28.10      |
| Blank Rose   | 14-5401-6003-(specify finish) | \$56.00      |
| Dummy Rose Assembly                                    | 14-0355-0002-048              | \$21.20      |
| Screw Pack for ANSI Strike & Latch                     | 81-9400-0038-(specify finish) |              |
| Screw Pack for "T" Strike and Latch                    | 81-9400-0009-(specify finish) | 07.50        |
| Through Bolt Screws 1-3/8" & 1-3/4" Doors (2 required) | 81-0011-0580-036 (each)       | \$3.50       |
| Through Bolt Screws 2" & 2-1/4" Doors (2 required)     | 81-0011-0582-036 (each)       |              |

## 4700LN Grade 1 Cylindrical Locks Variations



# Hurricane

#### **STANDARD FINISHES:** Products will be furnished only in the following finishes.

| ANSI/BHMA CODE                 | FINISH DESCRIPTION                      |  |  |
|--------------------------------|---|--|--|
| BRASS:                         |   |  |  |
| 605                            | Bright Brass, Clear Coated              |  |  |
| 606                            | Satin Brass, Clear Coated               |  |  |
| BRONZE:                        |   |  |  |
| 612 Satin Bronze, Clear Coated |   |  |  |
| 613E                           | Dark Oxidized Satin Bronze - equivalent |  |  |

| ANSI/BHMA CODE | FINISH DESCRIPTION                |  |
|----------------|-----------------------------------|--|
| CHROME:        |                                   |  |
| 625            | Bright Chrome Plated              |  |
| 626            | Satin Chrome Plated               |  |
| NICKEL:        |                                   |  |
| 619            | Satin Nickel Plated, Clear Coated |  |
| PAINTED:       |                                   |  |
| BSP            | Black Suede Powder Coat           |  |
| WSP            | White Suede Powder Coat           |  |

| PRODUCT OPTIONS   | DEDUCT  | ADD      |
|---|---------|----------|
| LESS CYLINDER OR LESS CORE:   |         |          |
| Standard cylinder prep less cylinder, specify "x LC" Ordering Example: AU4707LN x LC  | \$90.00 | _        |
| Large format interchangeable core prep less core, for 6-pin, specify "x ICLC" Ordering Example: AU4707LN x ICLC   | \$0.00  | \$0.00   |
| CYLINDERS AND LFIC CORE: 6-Pin only   |         |          |
| INTERCHANGEABLE CORES:  |         |          |
| 1210 – LFIC 6-Pin (includes MK or GMK)<br>Ordering Example: AU4707LN x 1210 x 626   | _       | \$83.00  |
| A600 Best® Keyway SFIC 6-or 7-Pin (includes MK or GMK) Ordering Example: B-AU4707LN x A600  | _       | \$73.00  |
| NOTE: 4718LN, 4721LN, 4729LN, 4730LN, 4739LN not available with IC Cores.   |         |          |
| CYLINDER OPTIONS: (See page 99 for ordering example)  |         |          |
| Lockset with SFIC Core Prep (less core)   | \$0.00  | \$0.00   |
| Lockset with Medeco*/ASSA* IC Core Prep (less core)   | \$0.00  | \$0.00   |
| Lockset with Schlage® IC Core Prep (less core)  | \$0.00  | \$0.00   |
| Lockset with Schlage® Standard Cylinder Prep (less cylinder)  | \$36.00 | \$0.00   |
| Lockset with Schlage® "C" Keyway Cylinder (specify cylinder model number 2803-47L)  | \$0.00  | \$0.00   |
| Lockset with Corbin Russwin "L4", Corbin "60", Russwin "D1", Sargent <sup>®</sup> "LA" or Schlage <sup>®</sup> "E" Keyway Cylinder. (specify cylinder model number 3803-47L x keyway) | _       | \$23.00  |
| SPECIAL STRIKES:  |         |          |
| 371 Strike with 1", 1-1/2", 1-3/4" or 2" lip with box   | _       | \$2.00   |
| ANSI Strike 497 with 1 -1/8", 1-1/2" or 1-3/4" lip  | _       | \$18.00  |
| KNURLING: Available for all levers in 613E, 626 and BSP finishes only   |         |          |
| Outside (KNO) or Inside (KNI) Only  |         | \$109.00 |
| Both Sides (KNB)  |         | \$218.00 |
| ABRASIVE COATING:   |         |          |
| Outside (ABCO) or Inside (ABCI) Only  |         | \$67.00  |
| Both Sides (ABCB)   |         | \$134.00 |
| DOORS 1-3/4" THICK: Adjustable to 2" thick  | _       | STD      |
| DOORS 1-3/8" OR 2-1/4" THICK:   | _       | \$4.00   |
| MICROSHIELD*: Antimicrobial coating. Specify "YMS".   | _       | \$95.00  |

Note: Security and Yale® KeyMark® Cylinders: see page 100 for pricing. These cylinders are priced and discounted separately.

## 4700LN Series Grade 1 Cylindrical Locks



**LEVER DESIGN:** Augusta-AU Pacific Beach - PB Monroe - MO Reflections® - TB, UB

| MODEL#             | PRODUCT DESCRIPTION              | 613E 626 BSP WSP | 605 606 612 619 625 |  |
|--------------------|----------------------------------|------------------|---------------------|--|
| SINGLE CYLINDER:   |                                  |                  |                     |  |
| 4704LN             | Entry                            |                  |                     |  |
| 4705LN             | Storeroom or Closet              |                  |                     |  |
| 4706LN             | Service Station                  |                  |                     |  |
| 4707LN             | Entry                            | \$604.00         | 6/20.00             |  |
| 4708LN             | Classroom                        | \$604.00         | \$620.00            |  |
| 4722LN             | Corridor                         |                  |                     |  |
| 4729LN             | Communicating Classroom          |                  |                     |  |
| 4739LN             | Communicating Storeroom          |                  |                     |  |
| DOUBLE CYLINDER:   |                                  | ·                |                     |  |
| 4718LN             | Intruder Classroom Security      |                  |                     |  |
| 4721LN             | Communicating                    | \$694.00         | \$710.00            |  |
| 4730LN             | Utility, Asylum or Institutional |                  |                     |  |
| NON-KEY LATCHSETS: |                                  |                  |                     |  |
| 4701LN             | Passage or Closet                | \$491.00         | \$507.00            |  |
| 4709LN             | Exit Latch                       |                  |                     |  |
| 4702LN             | Privacy, Bedroom or Bath         | \$557.00         | \$573.00            |  |
| 4703LN             | Patio or Privacy                 | \$557.00         | \$575.00            |  |
| 4725LN             | Privacy                          |                  |                     |  |
| 4728LN             | Communicating Passage            | \$491.00         | \$507.00            |  |
| DUMMY TRIM         |                                  |                  |                     |  |
| 4755LN             | Single Dummy Trim                | \$252.00         | \$260.00            |  |
| 4755LN-D           | Double Dummy Trim                | \$504.00         | \$520.00            |  |

CASE LOT: 10

SHIPPING WEIGHT: 4 Lbs. per lock

| PRODUCT DESCRIPTION          | AU           | МО           | РВ           | ТВ           | UB           | ALL FINISHES |
|------------------------------|--------------|--------------|--------------|--------------|--------------|--------------|
| LEVERS ONLY:                 |              |              |              |              |              | 1            |
| Plain Inside                 | 14-YM00-6040 | 14-5301-6902 | 14-5301-6054 | 14-5301-6201 | 14-5301-6301 |              |
| Passage Outside              | 14-YM00-6040 | 14-5301-6902 | 14-5301-6054 | 14-5303-6201 | 14-5303-6301 |              |
| Patio Outside                | 14-YM00-6060 | 14-5303-6067 | 14-5303-6066 | 14-5303-6203 | 14-5303-6303 | \$84.00      |
| Outside Emergency Key        | 14-YM00-6058 | 14-5302-6585 | 14-5302-6062 | 14-5302-6202 | 14-5302-6302 | \$64.00      |
| Cylinder                     | 14-YM00-6039 | 14-5305-6056 | 14-5305-6054 | 14-5300-6200 | 14-5300-6300 |              |
| Button                       | 14-YM00-6039 | 14-5305-6056 | 14-5305-6054 | 14-5300-6200 | 14-5300-6300 |              |
| Yale® LFIC 1-3/4" Door       | 14-YM00-6028 | 14-5305-0014 | 14-5305-0010 | 14-5305-6205 | 14-5305-6305 |              |
| Yale® LFIC 2-1/4" Door       | 14-YM00-6028 | 14-5305-6059 | 14-5305-6051 | 14-5305-6205 | 14-5305-6305 |              |
| SFIC 1-3/4" Door             | 14-YM00-6030 | 14-5305-0016 | 14-5305-0012 | 14-5305-6206 | 14-5305-6306 |              |
| SFIC 2-1/4" Door             | 14-YM00-6030 | 14-5305-6057 | 14-5305-6053 | 14-5305-6206 | 14-5305-6306 | \$104.00     |
| Schlage® LFIC 1-3/4" Door    | 14-5305-6069 |              | 14-5305-0013 | N/A          | N/A          |              |
| Schlage® LFIC 2-1/4" Door    | 14-5305-6069 | N/A          | 14-5305-6070 | N/A          | N/A          |              |
| ASSA/Medeco LFIC 1-3/4" Door | 14-YM00-6031 |              | N/A          | N/A          | N/A          |              |

### Electrified 4700LN Series Cylindrical Lever Locks



**DESIGNS:** Augusta - AU Monroe - MO Pacific Beach - PB Reflections® - TB, UB

| MODEL#     | PRODUCT DESCRIPTION   | 613E 626<br>BSP WSP | 605 606<br>612 619 625 |  |  |
|------------|-----------------------|---------------------|------------------------|--|--|
| CYLINDER O | VERRIDE:              |                     |                        |  |  |
| 4790LN     | Fail Safe             | \$00F.00            | ¢0/1.00                |  |  |
| 4791LN     | Fail Secure           | \$925.00            | \$941.00               |  |  |
| NO CYLINDE | NO CYLINDER OVERRIDE: |                     |                        |  |  |
| 4780LN     | Fail Safe             | 607F 00             | \$851.00               |  |  |
| 4781LN     | Fail Secure           | \$835.00            | \$851.00               |  |  |
| LOCKBODIES | S:                    |                     |                        |  |  |
| 4780LN     | Fail Safe             |                     |                        |  |  |
| 4781LN     | Fail Secure           | \$641.00            | \$657.00               |  |  |
| 4790LN     | Fail Safe             | \$041.00            | 00.1coç                |  |  |
| 4791LN     | Fail Secure           |                     |                        |  |  |

CASE LOT: 10

SHIPPING WEIGHT: 4.8 Lbs. per lock

Note: See page 218 for power supplies and electrified accessories.

SFIC Core Prep: prefix "B" to trim designation. Accepts all SFIC cores, 6- or 7-Pin.

**Example:** B-AU4707LN x Less Core.

Medeco\*/ASSA\* IC Core Prep: prefix "M" to trim designation. Not Available with MO or PB Levers. 6-Pin only.

**Example:** M-AU4707LN x Less Core.

**Schlage® IC Core Prep:** prefix "SI" to trim designation. Not Available with MO Levers. 6-Pin only.

**Example:** SI-AU4707LN  $\times$  Less Core.

Schlage\* Cylinder Prep: prefix "S" to trim designation. 6-Pin only.

**Example:** S-AU4707LN x Less Cylinder.

**Lockset with** Sargent® "LA" Keyway Cylinder. 6-Pin only.

**Example:** AU4707LN  $\times$  3803-47L  $\times$  LA.

 $\textbf{Lockset with} \ \textbf{Schlage} \text{``C''} \ \textbf{Keyway Cylinder}. \ \textbf{6-Pin only}.$ 

**Example:** AU4707LN x 2803-47L.

## 4700LN Series Grade 1 Cylindrical Locks



| MODEL#     | PRODUCT DESCRIPTION                              | ORDERED<br>SEPARATELY | ORDERED WITH LOCKSET |
|------------|--|-----------------------|----------------------|
| PLAIN LATC | HBOLTS:  |                       |                      |
| 693        | Beveled, 2-3/4" Backset, 1/2" Throw              | \$104.00              | STD                  |
| F693       | Flat, 2-3/4" Backset, 1/2" Throw                 | \$104.00              | N/C                  |
| 3693       | Beveled, 3-3/4" Backset, 1/2" Throw              | \$111.00              | \$7.00               |
| DEADLOCK   | NG LATCHBOLTS:                                   | ·                     |                      |
| E694       | Beveled, 2-3/4" Backset, 1/2" Throw              | 6170.00               | STD                  |
| F694       | Flat, 2-3/4" Backset, 1/2" Throw                 | \$132.00              | N/C                  |
| 3694       | Beveled, 3-3/4" Backset, 1/2" Throw              | \$148.00              | \$16.00              |
| 480B       | Beveled, 2-3/4" Backset, 3/4" Throw              | \$252.00              | \$120.00             |
| F480B      | Flat, 2-3/4" Backset, 3/4" Throw                 | \$252.00              |                      |
| 3480B      | Beveled, 3-3/4" Backset, 3/4" Throw              | \$266.00              | \$134.00             |
| BACKSET LI | NKS:   | ·                     |                      |
| 481        | Extension Link                                   | \$40.00               | 0,000                |
| 481DL      | Extension Link (use with deadlocking latchbolts) | \$69.00               | \$69.00              |
| 482        | Extension Link                                   | \$93.00               | \$93.00              |
| 484        | Extension Link                                   | \$204.00              | \$204.00             |
| STRIKES:   |  |                       |                      |
| 202        | Strike Box (Not Plated)                          | \$2.00                | \$2.00               |
| 371        | Strike 1-1/4" Lip with Box                       | \$11.00               | N/C                  |
| 371        | Strike 1", 1-1/2", 1-3/4" or 2" Lip with Box     | \$22.00               | \$2.00               |
| 497        | ANSI Strike Lip 1-1/4"                           | \$54.00               | STD                  |
| 497        | ANSI Strike 1-1/8", 1-1/2" or 1-3/4" Lip         | \$61.00               | \$18.00              |

| MODEL#       | PRODUCT DESCRIPTION   | ORDERED<br>SEPARATELY | ORDERED WITH LOCKSET |
|--------------|---|-----------------------|----------------------|
| CYLINDERS:   |   |                       |                      |
| 1803-47L     | Standard Cylinder 6-Pin   | \$90.00               | N/C                  |
| 5803-47L     | Security Cylinder 6-Pin   | \$359.00              | \$269.00             |
| 1210         | Large Format Interchangeable Core Only 6-Pin                                    | \$83.00               | \$83.00              |
| 5210         | Security Large Format Interchangeable Core Only 6-Pin                           | \$330.00              | \$330.00             |
| K402         | Yale® KeyMark® Cylinder 6-Pin   | \$113.00              | \$113.00             |
| K800         | Yale® KeyMark® Large Format Interchangeable Core Only 6-Pin                     | \$121.00              | \$121.00             |
| K600         | Yale® KeyMark® Small Format Interchangeable Core Only 6-or 7-Pin                | \$115.00              | \$115.00             |
| 2803-47L     | Schlage® "C" Keyway Cylinder 6-Pin 0-bitted or Keyed Random                     | \$90.00               | N/C                  |
| 3803-47L     | Other Manuf. Keyway Cylinder 6-Pin - Keyed Random, Specify Keyway               | \$113.00              | \$23.00              |
| A600         | Best® Keyway Small Format Interchangeable Core Only 6- or 7-Pin, Specify Keyway | \$73.00               | \$73.00              |
| 108S         | Schlage® Cylinder Adapter Kit   | \$27.00               | \$27.00              |
| 9053         | Cylinder Sleeve for K402 Cylinder   | \$11.10               | \$11.10              |
| 14-1803-9001 | Cylinder Sleeve for 1803-47L/5803-47L Cylinders                                 | \$11.10               | N/C                  |

## 4600LN & 4600YC Grade 2 Cylindrical Locks Variations



#### **STANDARD FINISHES:** Products will be furnished only in the following finishes.

| LEVER          |   |  |
|----------------|---|--|
| ANSI/BHMA CODE | FINISH DESCRIPTION                      |  |
| BRASS:         |   |  |
| 605            | Bright Brass, Clear Coated              |  |
| 606            | Satin Brass, Clear Coated               |  |
| BRONZE:        |   |  |
| 613E           | Dark Oxidized Satin Bronze - equivalent |  |
| CHROME:        |   |  |
| 625            | Bright Chrome Plated                    |  |
| 626            | Satin Chrome Plated                     |  |
| PAINTED:       |   |  |
| BSP            | Black Suede Powder Coat                 |  |

| KNOB             |   |  |
|------------------|---|--|
| ANSI/BHMA CODE   | FINISH DESCRIPTION                      |  |
| BRASS:           |   |  |
| 605              | Bright Brass, Clear Coated              |  |
| 606              | Satin Brass, Clear Coated               |  |
| BRONZE:          |   |  |
| 613E             | Dark Oxidized Satin Bronze - equivalent |  |
| STAINLESS STEEL: |   |  |
| 629              | Bright Stainless Steel                  |  |
| 630              | Satin Stainless Steel                   |  |

| PRODUCT OPTIONS  | DEDUCT | ADD      |
|--|--------|----------|
| CYLINDERS: 6-pin Only  |        |          |
| LESS CYLINDER OR LESS CORE:  |        |          |
| Standard cylinder prep only. Specify "x LC"  | \$0.00 | _        |
| Small format interchangeable core prep less core, prefix "B" to trim and specify "Less Core"   | _      | \$0.00   |
| Ordering Example: B-AU-4607LN x Less Core  | _      | _        |
| CYLINDER OPTIONS:  |        |          |
| Lockset with Corbin Russwin "L4", Corbin "60", Russwin "D1", Sargent <sup>®</sup> "LA" or Schlage <sup>®</sup> "E"<br>Keyway Cylinder. (specify cylinder model number 3806 x keyway) | _      | \$23.00  |
| Lockset with Schlage® "C" Keyway Cylinder  | \$0.00 | \$0.00   |
| Lockset with A600 Best® Keyway Small Format Interchangeable Core   | _      | \$73.00  |
| SPECIAL STRIKES:   |        |          |
| 371 Strike with 1", 1-1/2", 1-3/4" or 2" lip with box  | _      | \$2.00   |
| ANSI Strike 497 with 1 -1/8", 1-1/2" or 1-3/4" lip   | _      | \$18.00  |
| DOORS 1-3/4" THICK: Adjustable to 1-3/8" thick   | _      | STD      |
| KNURLING: Not Available  |        |          |
| ABRASIVE COATING: (4600LN levers only)   |        |          |
| Outside (ABCO) or Inside (ABCI) Only   |        | \$67.00  |
| Both Sides (ABCB)  |        | \$134.00 |

## 4600LN & 4600YC Series Grade 2 Cylindrical Locks



**LEVER DESIGN:** Augusta-AU Pacific Beach - PB Monroe - MO Reflections® - TB, UB

| MODEL#     | PRODUCT DESCRIPTION      | 613E 626 BSP | 605 606 625 |
|------------|--------------------------|--------------|-------------|
| SINGLE CYL | INDER:                   |              |             |
| 4604LN     | Entry                    |              |             |
| 4605LN     | Storeroom or Closet      | \$167.00     | \$183.00    |
| 4607LN     | Entry                    | \$167.00     | \$103.00    |
| 4608LN     | Classroom                |              |             |
| NON-KEY LA | ATCHSETS:                |              |             |
| 4601LN     | Passage or Closet        | \$146.00     | \$162.00    |
| 4602LN     | Privacy, Bedroom or Bath | \$148.00     | \$164.00    |
| 4628LN     | Communicating Passage    | \$146.00     | \$104.00    |
| DUMMY TRI  | M:                       |              |             |
| 4655LN     | Single Dummy Trim        | \$56.00      | \$64.00     |

CASE LOT: 10

SHIPPING WEIGHT: 4 Lbs. per lock

#### KNOB DESIGN: Carolina-CA

| MODEL#     | PRODUCT DESCRIPTION      | 613E 630 | 605 606 629 |
|------------|--------------------------|----------|-------------|
| SINGLE CYL | INDER:                   |          |             |
| 4605YC     | Storeroom or Closet      |          |             |
| 4607YC     | Entry                    | \$115.00 | \$131.00    |
| 4608YC     | Classroom                |          |             |
| NON-KEY L  | ATCHSETS:                |          |             |
| 4601YC     | Passage or Closet        | \$77.00  | \$93.00     |
| 4602YC     | Privacy, Bedroom or Bath | \$80.00  | \$96.00     |
| DUMMY TRI  | M:                       |          |             |
| 4655YC     | Single Dummy Trim        | \$48.00  | \$56.00     |

CASE LOT: 10

SHIPPING WEIGHT: 2 Lbs. per lock

| MODEL#       | PRODUCT DESCRIPTION                          | ORDERED<br>SEPARATELY | ORDERED<br>WITH<br>LOCKSET |
|--------------|--|-----------------------|----------------------------|
| STRIKES:     |  |                       |                            |
| 70S          | Full Lip Strike (Optional)                   | \$7.00                | NI/C                       |
| 71S          | 1/4" Radius Full Lip Strike (Optional)       | \$1.00                | N/C                        |
| 202          | Strike Box (Not Plated)                      | \$2.00                | \$2.00                     |
| 371          | Strike 1-1/4" Lip with Box                   | \$11.00               | N/C                        |
| 371          | Strike 1", 1-1/2", 1-3/4" or 2" Lip with Box | \$22.00               | \$2.00                     |
| 497          | ANSI Strike Lip 1-1/4"                       | \$54.00               | N/C                        |
| 497          | ANSI Strike 1-1/8", 1-1/2" or 1-3/4" Lip     | \$61.00               | \$18.00                    |
| *PLAIN LATCH | HBOLTS:                                      |                       |                            |
| MCP234       | 2-3/4" Backset, 2-1/4" x 1-1/8" Square Front |                       | STD                        |
| MCP238       | 2-3/8" Backset, 2-1/4" x 1" Square Front     | \$44.00               | NI/C                       |
| MCP238R      | 2-3/8" Backset, 2-1/4" x 1" Round Front      |                       | N/C                        |
| *DEADLOCKII  | NG LATCHBOLTS:                               |                       |                            |
| MCD234       | 2-3/4" Backset, 2-1/4" x 1-1/8" Square Front |                       | STD                        |
| MCD238       | 2-3/8" Backset, 2-1/4" x 1" Square Front     | \$52.00               | NI/C                       |
| MCD238R      | 2-3/8" Backset, 2-1/4" x 1" Round Front      |                       | N/C                        |

<sup>\*</sup>All latches have universal fronts for both flat and beveled door edges.

| MODEL#     | PRODUCT DESCRIPTION  | ORDERED<br>SEPARATELY | ORDERED WITH LOCKSET |
|------------|--|-----------------------|----------------------|
| CYLINDERS: |  |                       |                      |
| 1805       | Standard Cylinder 6-Pin for Knob Designs   |                       |                      |
| 1806       | Standard Cylinder 6-Pin for Lever Designs  | \$77.00               | N/C                  |
| 2805       | Schlage® "C" Keyway Cylinder 6-Pin 0-bitted or Keyed Random for Knob Designs             | \$11.00               | N/C                  |
| 2806       | Schlage® "C" Keyway Cylinder 6-Pin 0-bitted or Keyed Random for Lever Designs            |                       |                      |
| 3806       | Other Manuf. Keyway Cylinder 6-Pin - Keyed Random, Specify Keyway for Knob/Lever Designs | \$100.00              | \$23.00              |
| A600       | Best® Keyway Small Format Interchangeable Core Only 6- or 7-Pin, Specify Keyway          | \$73.00               | \$73.00              |

When Ordering: Specify design, function, hand and finish.

### 4300LN Series Grade 2 Lever Locks Variations



#### **STANDARD FINISHES:** Product will be furnished only in the finishes in which it is priced.

| FINISH DESCRIPTIONS                    |  | 1  |
|--|--|--|
|  |  |  |
| Bright Brass, Clear Coated             |  | Г  |
| Satin Brass, Clear Coated              |  |  |
|  |  | Г  |
| Dark Oxidized Satin Bronze, Oil Rubbed | N  |  |
|  | Bright Brass, Clear Coated Satin Brass, Clear Coated | Bright Brass, Clear Coated Satin Brass, Clear Coated |

| ANSI/BHMA CODE | FINISH DESCRIPTIONS               |
|----------------|-----------------------------------|
| CHROME:        |                                   |
| 625            | Bright Chrome Plated              |
| 626            | Satin Chrome, Plated              |
| NICKEL:        |                                   |
| 619            | Satin Nickel Plated, Clear Coated |

| 613   | Dark Oxidized Satin Bronze, Oil Rubbed <sup>1</sup> 619   | Satin Nickel Plated, | Clear Coated |
|---|---|----------------------|--------------|
| Simulated painted finish     These finishes will be p | n meeting ANSI/BHMA standards for wear and durability. provided per factory standard. To assure color match, please provide a sample.   | SERVIC<br>ITY        | E            |
| COI   | PRODUCT OPTIONS   | DEDUCT               | ADD          |
| LESS CYLINDER:  | EORA  |                      |              |
|   | r prep less cylinder, specify "x LC"<br>xample: AU4307LN x LC   | \$0.00               | _            |
| CYLINDERS:  |   |                      |              |
| 6-Pin only  |   | _                    | STD          |
| INTERCHANGEABLE                                       | CORE:   |                      |              |
| Large/Small Forn                                      | nat - Not Available   | _                    | _            |
| CYLINDER OPTION:                                      | See Page 104 for Ordering Example   |                      |              |
| Lockset with Sch                                      | lage® "C" Keyway Cylinder (specify cylinder model number 2812)  | \$0.00               | \$0.00       |
| STRIKES:  |   | ,                    |              |
| ANSI Strike 497                                       |   | _                    | \$4.00       |
| DOOR THICKNESS:                                       |   |                      |              |
| Adjustable 1-3/8                                      | " to 1-3/4"   | _                    | STD          |
| with different tr                                     | ailable only with 4302LN Privacy Function. When privacy sets<br>rim finishes on each side are required, specify outside finish first.<br>s and strike finish to match inside trim unless otherwise specified. | \$0.00               | \$0.00       |

Note: Yale\* KeyMark\* Cylinders: see page 105 for pricing. These cylinders are priced and discounted separately.

## 4300LN Series Light/Medium Duty Lever Locks



**DESIGNS:** Augusta - AU \*Madrid - MA Pacific Beach - PB Monroe - MO

| MODEL#       | PRODUCT DESCRIPTION                   | 605 606<br>613 619<br>625 626 |
|--------------|---------------------------------------|-------------------------------|
| SINGLE CYLIN | DER:                                  |                               |
| 4305LN       | Storeroom or Closet                   |                               |
| 4307LN       | Entry                                 | \$345.00                      |
| 4308LN       | Classroom                             | AICE                          |
| NON-KEYED LA | ATCHSETS:                             |                               |
| 4301LN       | Passage or Closet                     | \$254.00                      |
| 4302LN       | Privacy, Bedroom or Bath <sup>1</sup> | \$262.00                      |
| 4328LN       | Communicating Passage                 | \$262.00                      |
| 4355LN       | Single Dummy Trim                     | \$236.00                      |

CASE LOT: 12 each

SHIPPING WEIGHT: 2.5 Lbs. per lock

Locksets supplied with Schlage® "C" keyway cylinder. 6-Pin only.

Same List Price as Lockset with Standard Cylinder.

**EXAMPLE:** AU4307LN x 2812 x 605

#### 1. SPLIT FINISHES (4302LN only)

| 605 x 625 | Bright Brass x Bright Chrome |
|-----------|------------------------------|
| 605 x 626 | Bright Brass x Satin Chrome  |
| 606 x 625 | Satin Brass x Bright Chrome  |
| 606 x 626 | Satin Brass x Satin Chrome   |

NOTE: For AU, PB and MO designs, handing is field reversible for Entrance, Passage and Privacy functions.

**When Ordering:** Specify function and finish. Specify hand for Madrid.

<sup>\*</sup> Specify Hand for Madrid Lever Sets.

## 4300LN Series Light/Medium Duty Lever Locks



| MODEL#                  | PRODUCT DESCRIPTION                                 | ORDERED<br>SEPARATELY | ORDERED<br>WITH LOCKSET |
|-------------------------|---|-----------------------|-------------------------|
| DEADLOCKING LATCHBOLTS: |   |                       |                         |
| 280N                    | Square Corner Front x 2-3/8" B.S. (2-1/4" x 1")     |                       | NI/C                    |
| 280RN                   | Round Corner Front x 2-3/8" B.S. (2-1/4" x 1")      | \$35.00               | N/C                     |
| 280DN                   | Square Corner Front x 2-3/4" B.S. (2-1/4" x 1-1/8") |                       | STD                     |

| MODEL#     | PRODUCT DESCRIPTION   | ORDERED<br>SEPARATELY | ORDERED<br>WITH LOCKSET |
|------------|---|-----------------------|-------------------------|
| CYLINDERS: |   |                       |                         |
| 1812       | Standard Cylinder 6-Pin                                       | \$90.00               | N/C                     |
| 2812       | Schlage® "C" Keyway Cylinder 6-Pin - 0-bitted or Keyed Random | \$90.00               | N/C                     |

Yale\* KeyMark\* products are priced separately. Yale KeyMark cylinders are not discounted the same as the locksets.

| MODEL#         | PRODUCT DESCRIPTION                               | ORDERED<br>SEPARATELY | ORDERED<br>WITH LOCKSET |
|----------------|---|-----------------------|-------------------------|
| STRIKES:       |   |                       |                         |
| 271            | Strike 1-1/4" Lip                                 | \$10.70               | STD                     |
| 20S            | Full Lip Strike Square Corner                     | \$11.40               | N/C                     |
| 21S            | Full Lip Strike Round Corner                      | \$11.40               |                         |
| 497            | ANSI Strike                                       | \$54.00               | \$4.00                  |
| 202            | Strike Box (not plated)                           |                       |                         |
| 301            | 2-3/4" Dust Box for 271 Strike (not plated)       | \$2.00                | \$2.00                  |
| 302            | 2-1/4" Dust Box for 20S & 21S Strike (not plated) |                       |                         |
| MISCELLANEOUS: |   |                       |                         |
| *10C           | Fire Cup for UL Rating                            | \$10.70               |                         |
| SP100          | Screw Pack (specify finish)                       | \$7.50<br>\$1.06      | STD                     |
| 43LS           | 1" Latch Sleeve                                   |                       |                         |

<sup>\*</sup> Failure to use fire cup voids UL rating.



### RL Series Tubular Locks Variations



#### **STANDARD FINISHES:** Product will be furnished only in the finishes in which it is priced.

| ANSI/BHMA CODE | FINISH DESCRIPTION                      |  |
|----------------|---|--|
| BRASS:         |   |  |
| 605            | Bright Brass, Clear Coated              |  |
| 606            | Satin Brass, Clear Coated               |  |
| BRONZE:        |   |  |
| 611            | Bright Bronze, Clear Coated             |  |
| 612            | Satin Bronze, Clear Coated              |  |
| 613E           | Dark Oxidized Satin Bronze - equivalent |  |
| CHROME:        |   |  |
| 625            | Bright Chrome Plated                    |  |
| 626            | Satin Chrome Plated                     |  |

| ANSI/BHMA CODE   | FINISH DESCRIPTION                 |  |  |
|------------------|------------------------------------|--|--|
| NICKEL:          |                                    |  |  |
| 618              | Bright Nickel Plated, Clear Coated |  |  |
| 619              | Satin Nickel Plated, Clear Coated  |  |  |
| STAINLESS STEEL: |                                    |  |  |
| 629              | Bright Stainless Steel             |  |  |
| 630              | Satin Stainless Steel              |  |  |
| PAINTED:         |                                    |  |  |
| BSP              | Black Suede Powder Coat            |  |  |
| WSP              | White Suede Powder Coat            |  |  |

| PRODUCT OPTIONS  | DEDUCT | ADD     |
|--|--------|---------|
| UL 3-Hour Fire Rating - Suffix 'F' to model number. Available for RL201, RL202, RL228  | _      | \$10.00 |
| STRIKES:   |        | ,       |
| ANSI Strike 497  | _      | \$4.00  |
| DOOR THICKNESS:  |        | ,       |
| Adjustable 1-3/8" to 1-3/4"  | _      | STD     |
| 1-7/8" to 2" (latchbolt centered in total door thickness)  | _      | \$0.00  |
| KNURLING: Not available.   | _      | STD     |
| MICROSHIELD*: Antimicrobial coating. Specify option "YMS".   | _      | \$95.00 |
| <b>REFLECTION LEVERS:</b> The following levers are no longer available in 629 and 630 finishes, TT, TU, TV, TW, TX, TY, UW, UX, TZ, TG, TJ, TK, TO, TE, TI and TD. | _      | _       |

### RL Series Tubular Locks



**LEVER DESIGNS:** All Reflections® Designs **ROSE DESIGNS:** R3, R4, R5, R9

| MODEL# | PRODUCT DESCRIPTION                 | 613E 626<br>BSP WSP | 605 606 611 612 618<br>619 625 629¹ 630¹ |  |
|--------|-------------------------------------|---------------------|--|--|
| RL201  | Passage or Closet                   | \$307.00            | \$317.00                                 |  |
| RL228  | Communicating Passage Exit Latch    | \$307.00            |  |  |
| RL202  | Privacy, Bedroom or Bath            | \$318.00            | \$328.00                                 |  |
| RL255  | Single Dummy Trim - Through-Bolted  | \$171.50            | \$176.50                                 |  |
| RL255D | Double Dummy Trim                   | \$279.00            | \$289.00                                 |  |
| RL255S | Single Dummy Trim - Surface Mounted | \$139.50            | \$144.50                                 |  |

#### **PARTS:**

| MODEL#      | PRODUCT DESCRIPTION  | ORDERED<br>SEPARATELY | ORDERED<br>WITH LOCKSET |
|-------------|--|-----------------------|-------------------------|
| STRIKES:    |  |                       |                         |
| 202         | Strike Box (Not Plated)  | \$2.00                | \$2.00                  |
| 20S         | Full Lip Strike Square Corner  | \$11.40               | N/C                     |
| 21S         | Full Lip Strike Round Corner   | \$11.40               |                         |
| 371         | Strike 1-1/4" Lip with Box   | \$11.00               | N/C                     |
| 371         | Strike 1", 1-1/2", 1-3/4" or 2" Lip with Box                           | \$22.00               | \$2.00                  |
| 497         | ANSI Strike Lip 1-1/4"   | \$54.00               | \$4.00                  |
| 497         | ANSI Strike with 1-1/8", 1-1/2" or 1-3/4" Lip                          | \$61.00               | \$18.00                 |
| LATCHBOLTS: |  |                       |                         |
| RLP34       | Square Corner Front 2-1/4" x 1-1/8" Faceplate, used with RL202         |                       | STD                     |
| RLP34A      | Square Corner Front 2-1/4" x 1-1/8" Faceplate, used with RL201 & RL228 |                       |                         |
| RLP38       | Square Corner Front 2-1/4" x 1" Faceplate, used with RL202             |                       | N/C                     |
| RLP38A      | Square Corner Front 2-1/4" x 1" Faceplate, used with RL201 & RL228     | ΔE1.00                |                         |
| RLPR34      | Round Corner Front 2-1/4" x 1-1/8" Faceplate, used with RL202          | \$51.00               |                         |
| RLPR34A     | Round Corner Front 2-1/4" x 1-1/8" Faceplate, used with RL201 & RL228  |                       |                         |
| RLPR38      | Round Corner Front 2-1/4" x 1" Faceplate, used with RL202              |                       |                         |
| RLPR38A     | Round Corner Front 2-1/4" x 1" Faceplate, used with RL201 & RL228      |                       |                         |

<sup>1.</sup> See the Variations page for details.

### 6400LN Series Lever Monolocks Variations

Note: Product discontinued effective May 1, 2024.



**STANDARD FINISHES:** Product will be furnished only in the finishes in which it is priced.

| ANSI/BHMA<br>CODE | FINISH DESCRIPTION  |  |
|-------------------|---------------------|--|
| CHROME:           |                     |  |
| 626               | Satin Chrome Plated |  |

| PRODUCT OPTIONS   | DEDUCT  | ADD      |
|---|---------|----------|
| LESS CYLINDER OR LESS CORE:   |         | ,        |
| Standard cylinder prep less cylinder, specify "x LC" Ordering Example: AU6407LN x LC  | \$90.00 | _        |
| Large format interchangeable core prep less core, for 6-pin, specify "x ICLC"<br>Ordering Example: AU6407LN x ICLC  | \$0.00  | \$0.00   |
| 7-PIN CYLINDERS AND LFIC CORE:  |         |          |
| Add to 6-Pin cylinder/core  | _       | \$2.00   |
| INTERCHANGEABLE CORES:  |         |          |
| 1210 - LFIC 6-Pin (includes MK or GMK)<br>Ordering Example: AU6407LN x 1210 x 626   | _       | \$83.00  |
| A600 Best® Keyway SFIC 6-or 7-Pin (includes MK or GMK)<br>Ordering Example: B-AU6407LN x A600   | _       | \$73.00  |
| CYLINDER OPTIONS: See Page 110 for Ordering Examples  |         |          |
| Lockset with SFIC Core Prep (less core)   | 40.00   | 40.00    |
| Lockset with Schlage® IC Core Prep (less core)  | \$0.00  | \$0.00   |
| Lockset with Medeco*/ASSA* IC Core Prep (less core)   | \$0.00  | \$0.00   |
| Lockset with Schlage® Cylinder Prep (less cylinder)   | \$36.00 | _        |
| Lockset with Schlage $^{\circ}$ C" Keyway Cylinder (specify cylinder model number 2802)   | \$0.00  | \$0.00   |
| Lockset with Corbin Russwin "L4", Corbin "60", Russwin "D1", Sargent* "LA" or Schlage* "E" Keyway Cylinder. (specify cylinder model number 3804 x keyway) | \$0.00  | \$23.00  |
| SPECIAL STRIKES:  |         |          |
| ANSI Strike 497 with 11/8", 11/2" or 13/4" lip  | _       | \$18.00  |
| SPLIT FINISHES: Higher List Price Applies   |         |          |
| KNURLING: Available for all levers in 626 finish only   |         |          |
| Outside (KNO) or Inside (KNI) Only  |         | \$109.00 |
| Both Sides (KNB)  |         | \$218.00 |
| ABRASIVE COATING:   |         | 1        |
| Outside (ABCO) or Inside (ABCI) Only  |         | \$67.00  |
| Both Sides (ABCB)   |         | \$134.00 |
| MICROSHIELD*: Antimicrobial coating. Specify option "YMS".  | _       | \$95.00  |

**NOTE:** Fits doors 1-3/4" thick only.

**NOTE:** Security and Yale\* KeyMark\* Cylinders: see page 111 for pricing. These cylinders are priced and discounted separately.

### 6400LN Series Heavy-Duty Monolocks



**DESIGNS:** Augusta - AU Monroe - MO Pacific Beach - PB

| MODEL#         | PRODUCT DESCRIPTION              | 626        |  |
|----------------|----------------------------------|------------|--|
| SINGLE CYLINDE | R:                               | '          |  |
| 6404LN         | Entry                            |            |  |
| 6405LN         | Storeroom or Closet              |            |  |
| 6406LN         | Service Station                  |            |  |
| 6407LN         | Entry                            | \$1,676.00 |  |
| 6408LN         | Classroom                        |            |  |
| 6422LN         | Corridor                         |            |  |
| 6429LN         | Communicating Classroom          |            |  |
| DOUBLE CYLIND  | ER:                              |            |  |
| 6417LN         | Apartment, Exit or Public Toilet |            |  |
| 6418LN         | Intruder Classroom Security      |            |  |
| 6421LN         | Communicating \$1,766.0          |            |  |
| 6430LN         | Utility, Asylum or Institutional |            |  |
| NON-KEYED LAT  | CHSETS:                          |            |  |
| 6401LN         | Passage or Closet                | 61 555 00  |  |
| 6428LN         | Communicating Passage            | \$1,555.00 |  |
| 6402LN         | Privacy, Bedroom or Bath         |            |  |
| 6403LN         | Patio or Privacy                 | 61/0/00    |  |
| 6409LN         | Exit Latch \$1,606.00            |            |  |
| 6425LN         | Privacy                          |            |  |

CASE LOT: 10

SHIPPING WEIGHT: 6 Lbs. per lock

**SFIC Core Prep:** prefix "B" to trim designation. Accepts all SFIC cores. Specify 6- or 7-Pin.

**Example:** B-AU6407LN x Less Core.

**Medeco\*/ASSA\* IC Core Prep:** prefix "M" to trim designation. Not Available with MO or PB Levers. 6-Pin only.

**Example:** M-AU6407LN x Less Core.

Schlage® IC Core Prep: prefix "SI" to trim designation number. 6-Pin only.

**Example:** SI-AU6407LN x Less Core.

Schlage® Standard Cylinder Prep: prefix "S" to trim designation. 6-Pin only.

 $\textbf{Example:} \ \, \text{S-AU6407LN} \, \, \text{x Less Cylinder}.$ 

Lockset with Sargent® "LA" Keyway Cylinder. 6-Pin only.

**Example:** AU6407LN x 3804.

Lockset with Schlage® "C" Keyway Cylinder. 6-Pin only.

**Example:** AU6407LN x 2802.

### 6400LN Series Heavy-Duty Monolock Parts



| MODEL#     | PRODUCT DESCRIPTION   | ORDERED<br>SEPARATELY | ORDERED<br>WITH LOCK |
|------------|---|-----------------------|----------------------|
| CYLINDERS: |   |                       |                      |
| 1802       | Standard Cylinder 6-Pin   | \$90.00               | NIC                  |
| 1802S      | Standard Cylinder 6-Pin for 6417LN inside lever                   | \$90.00               | N/C                  |
| 1802A      | Standard Cylinder 7-Pin   | \$92.00               | \$2.00               |
| 5802       | Security Cylinder 6-Pin   | \$359.00              | \$269.00             |
| 5802A      | Security Cylinder 7-Pin   | \$363.00              | \$273.00             |
| 1210       | Large Format Interchangeable Core Only 6-Pin                      | \$83.00               | \$83.00              |
| 1220       | Large Format Interchangeable Core Only 7-Pin                      | \$85.00               | \$85.00              |
| 5210       | Security Large Format Interchangeable Core Only 6-Pin             | \$330.00              | \$330.00             |
| 5220       | Security Large Format Interchangeable Core Only 7-Pin             | \$334.00              | \$334.00             |
| K402       | Yale® KeyMark® Cylinder   | \$113.00              | \$113.00             |
| K800       | Yale® KeyMark® Large Format Interchangeable Core Only 6-or 7-Pin  | \$121.00              | \$121.00             |
| K600       | Yale® KeyMark® Small Format Interchangeable Core Only 6-or 7-Pin  | \$115.00              | \$115.00             |
| A600       | Best® Keyway Small Format Interchangeable Core Only 6-or 7-Pin    | \$73.00               | \$73.00              |
| 2802       | Schlage® "C" Keyway Cylinder 6-Pin - 0-bitted or Keyed Random     | \$90.00               | N/C                  |
| 3804       | Other Manuf. Keyway Cylinder 6-Pin - Keyed Random, Specify Keyway | \$113.00              | \$23.00              |
| 107S       | Schlage <sup>®</sup> Cylinder Adapter Kit                         | \$27.00               | \$27.00              |

| MODEL#   | PRODUCT DESCRIPTION                          | ORDERED<br>SEPARATELY | ORDERED<br>WITH LOCK |
|----------|--|-----------------------|----------------------|
| STRIKES: |  |                       |                      |
| 371      | Strike 1-1/4" Lip with Box                   | \$11.00               | N/C                  |
| 371      | Strike 1", 1-1/2", 1-3/4" or 2" Lip with Box | \$22.00               | \$2.00               |
| 497      | ANSI Strike 1-1/4" Lip                       | \$54.00               | STD                  |
| 497      | ANSI Strike 1-1/8", 1-1/2" or 1-3/4" Lip     | \$61.00               | \$18.00              |
| 497B     | Blank ANSI Strike 1-1/8" Lip                 | \$54.00               |                      |
| 202      | Strike Box (not plated)                      | \$2.00                | \$2.00               |

| PRODUCT DESCRIPTION                     | PART NUMBER   | LIST PRICE |
|---|---|------------|
| MISCELLANEOUS PARTS:                    |   |            |
| Rose Scalp                              | 14-5401-2711-(specify finish)                       | \$36.30    |
| Lever Spring                            | 14-5401-1641-999                                    | \$11.80    |
| Inside Rose Assembly                    | 14-5401-0655-048                                    | \$54.00    |
| Outside Rose and Shank Assembly         | 14-5407-0108-048                                    | \$62.30    |
| Through-Bolts (price each - 2 required) | 81-0011-0588-036                                    | \$4.10     |
| Retainer Spring Pad                     | 14-5407-9034-999                                    |            |
| Inside Handle Set Screw                 | 81-6419-2979-999                                    | \$3.50     |
| Screw Pack for ANSI Strike and Latch    | ANSI Strike and Latch 81-9400-0038-(specify finish) |            |
| Screw Pack for "T" Strike and Latch     | 81-9400-0009-(specify finish)                       |            |

When Ordering: Specify finish.

### 6400LN Series Heavy-Duty Monolocks



| DESCRIPTION             | FUNCTIONS                                     | AU           | МО           | РВ           |  |
|-------------------------|---|--------------|--------------|--------------|--|
| LEVERS ONLY:            | LEVERS ONLY:                                  |              |              |              |  |
| Plain Inside            | 01, 05, 08, 09,<br>28, 455LN                  | 14-5401-6063 | 14-5401-6064 | 14-5401-6062 |  |
| Plain Outside           | 01  | 14-5401-6063 | 14-5401-6064 | 14-5401-6062 |  |
| Privacy Outside         | 02  | 14-5402-6025 | 14-5402-6024 | 14-5402-6023 |  |
| Cylinder std 6 or 7 pin | 04, 05, 06, 07, 08, 17, 18, 21,<br>22, 29, 30 | 14-5407-6038 | 14-5407-6042 | 14-5407-6062 |  |
| Button                  | 02, 03, 06, 07, 22, 25                        | 14-5407-6038 | 14-5407-6042 | 14-5407-6062 |  |
| I/S Yale® LFIC 6-Pin    | 17, 18  | 14-5417-6021 | 14-5417-6030 | 14-5417-6040 |  |
| I/S Yale® LFIC 7-Pin    | 17, 18  | 14-5417-6022 | 14-5417-6031 | 14-5417-6041 |  |
| I/S SFIC 6- or 7-Pin    | 17, 18  | 14-5417-6029 | 14-5417-6032 | 14-5417-6042 |  |
| I/S Schlage® LFIC 6-Pin | 17, 18  | 14-5417-6059 | 14-5417-6061 | 14-5417-6060 |  |
| I/S Medeco®/ASSA® LFIC  | 17, 18  | 14-5417-6023 | N/A          | N/A          |  |

| PRODUCT DESCRIPTION | ALL FINISHES |
|---------------------|--------------|
| ALL LEVERS          | \$158.00     |

| DESCRIPTION                  | FUNCTIONS                         | AU           | МО           | РВ           |
|------------------------------|-----------------------------------|--------------|--------------|--------------|
| LEVERS ASSEMBLIES:           |                                   |              |              |              |
| Plain O/S Security           | 03, 09                            | 14-5403-0051 | 14-5403-0052 | 14-5403-0053 |
| O/S Yale® LFIC 6-Pin         | 04, 05, 06, 07,<br>08, 17, 18, 22 | 14-5407-0076 | 14-5407-0019 | 14-5407-0030 |
| O/S Yale® LFIC 7-Pin         | 04, 05, 06, 07,<br>08, 17, 18, 22 | 14-5407-0077 | 14-5407-0021 | 14-5407-0031 |
| O/S SFIC 6 or 7-Pin          | 04, 05, 06, 07,<br>08, 17, 18, 22 | 14-5407-0040 | 14-5407-0041 | 14-5407-0042 |
| O/S Schlage® LFIC 6-Pin      | 04, 05, 06, 07,<br>08, 17, 18, 22 | 14-5407-0904 | 14-5407-6209 | 14-5407-0905 |
| O/S Medeco®/ASSA® LFIC 6-Pin | 04, 05, 06, 07,<br>08, 17, 18, 22 | 14-5407-0078 | N/A          | N/A          |

| PRODUCT DESCRIPTION  | ALL FINISHES |
|----------------------|--------------|
| ALL LEVER ASSEMBLIES | \$196.00     |

## D100/D200 Series Cylindrical Deadbolts Variations



**STANDARD FINISHES:** Product will be furnished only in the finishes in which it is priced. Finishes do not apply to Padlocks, Auxiliary Locks or Cabinet Locks.

| ANSI/BHMA CODE | FINISH DESCRIPTION                      |  |
|----------------|---|--|
| BRASS:         |   |  |
| 605            | Bright Brass, Clear Coated              |  |
| 606            | Satin Brass, Clear Coated               |  |
| BRONZE:        |   |  |
| 612            | Satin Bronze, Clear Coated              |  |
| 613E           | Dark Oxidized Satin Bronze - equivalent |  |

| ANSI/BHMA CODE | FINISH DESCRIPTION                |  |
|----------------|-----------------------------------|--|
| CHROME:        |                                   |  |
| 625            | Bright Chrome Plated              |  |
| 626            | Satin Chrome Plated               |  |
| NICKEL:        |                                   |  |
| 619            | Satin Nickel Plated, Clear Coated |  |
| PAINTED:       |                                   |  |
| BSP            | Black Suede Powder Coat           |  |

#### **D100 AND D200 SERIES DEADBOLTS**

| PRODUCT OPTIONS  | DEDUCT | ADD     |
|--|--------|---------|
| CYLINDERS: 6-pin Only  |        |         |
| LESS CYLINDER OR LESS CORE:  |        |         |
| Standard cylinder prep less cylinder, specify "x LC"   | \$0.00 | \$0.00  |
| Large format interchangeable core prep less core, for 6-pin, specify "x ICLC"  Ordering Example: D112 x 1210 Prep x Less Core (available for D100 or D200 series)                | \$0.00 | \$0.00  |
| Small format interchangeable core prep less core, for 6-or 7-pin, specify with "B" prefix "x Less Core" Ordering Example: B-D112 x Less Core (available for D100 or D200 series) | \$0.00 | \$0.00  |
| 7-PIN (available for SFIC and LFIC - for LFIC, specify "x 1220"):  |        |         |
| Add to 6-Pin core  | _      | \$2.00  |
| INTERCHANGEABLE CORES:   |        |         |
| 1210 - LFIC 6-Pin (available for D100 series - includes MK or GMK)<br>Ordering Example: D112 x 1210 x 626  | _      | \$83.00 |
| 1210 - LFIC 6-Pin (available for D200 series - includes MK or GMK) Ordering Example: D212 x 1210 x 626   | _      | \$83.00 |
| A600 Best® Keyway SFIC 6-or 7-Pin (available for D100 or D200 series - includes MK or GMK) Ordering Example: B-D112 x A600 x 626   | _      | \$73.00 |
| CYLINDER OPTIONS:  |        |         |
| Deadbolt with Schlage® "C" Keyway Cylinder   | \$0.00 | \$0.00  |
| Deadbolt with Corbin Russwin "L4", Corbin "60", Russwin "D1", Sargent "LA" or Schlage "E"  | _      | \$23.00 |
| DOORS 1-3/4" THICK: Adjustable to 1-3/8" thick   | _      | STD     |
| INDICATOR OPTIONS:   |        |         |
| V01 - Indicator inside only "Unlocked/Locked" in green/red   | _      |         |
| V04 - Indicator inside only "Unlocked/Locked" in white/red   | _      | \$36.00 |
| V01F - Indicator inside only, French "Ouvert/Fermé" in green/red   |        |         |
| V21- Indicator both sides "Unlocked/Locked" x "Vacant/Occupied" in green/red (Std for D291/D292)   | _      |         |
| V54 - Indicator both sides "Unlocked/Locked" x "Vacant/Occupied" in white/red  | _      | \$0.00  |
| V21F - Indicator both sides, French "Ouvert/Fermé" x "Libre/Occupée" in green/red  | _      |         |

### D100 And D200 Series Deadbolts



#### **D100 GRADE 1 DEADBOLTS**

| MODEL#               | BACKSET      | FRONT       | 613E 626<br>BSP | 605 606 612<br>619 625 | APPROX. SHIPPING<br>WT. LBS. |  |
|----------------------|--------------|-------------|-----------------|------------------------|------------------------------|--|
| CYLINDER x THUMBTU   | RN:          |             |                 | <u>'</u>               |                              |  |
| D111                 | 2-3/8"       | 2-1/4" X 1" |                 |                        |                              |  |
| D112                 | 2-3/4"       | 2-1/4" X 1" | 0007.00         | 6070.00                | 0/                           |  |
| B-D171               | 2-3/8"       | 2-1/4" X 1" | \$226.00        | \$230.00               | 24                           |  |
| B-D172               | 2-3/4"       | 2-1/4" X 1" |                 |                        |                              |  |
| CYLINDER x CYLINDER  | :            |             |                 |                        |                              |  |
| D121                 | 2-3/8"       | 2-1/4" X 1" | 6070.00         | 6007.00                | 0/                           |  |
| D122                 | 2-3/4"       | 2-1/4" X 1" | \$279.00        | \$283.00               | 24                           |  |
| CYLINDER x BLANK RO  | SE:          |             |                 | ·                      |                              |  |
| D131                 | 2-3/8"       | 2-1/4" X 1" | 0007.00         | 0070.00                | 0/                           |  |
| D132                 | 2-3/4"       | 2-1/4" X 1" | \$226.00        | \$230.00               | 24                           |  |
| BLANK PLATE x THUME  | BTURN:       |             |                 | <u>'</u>               |                              |  |
| D141                 | 2-3/8"       | 2-1/4" X 1" | 4104.00         | 4405.00                | 0.4                          |  |
| D142                 | 2-3/4"       | 2-1/4" X 1" | \$181.00        | \$185.00               | 24                           |  |
| BLANK PLATE x CYLINI | DER          |             |                 | <u>'</u>               |                              |  |
| D151                 | 2-3/8"       | 2-1/4" X 1" | 4007.00         | 4070.00                | 0.4                          |  |
| D152                 | 2-3/4"       | 2-1/4" X 1" | \$226.00        | \$230.00               | 24                           |  |
| CYLINDER x CLASSROO  | OM THUMBTURN |             |                 |                        |                              |  |
| D161                 | 2-3/8"       | 2-1/4" X 1" |                 |                        |                              |  |
| D162                 | 2-3/4"       | 2-1/4" X 1" | 4070.00         | 40/0.00                |                              |  |
| B-D181               | 2-3/8"       | 2-1/4" X 1" | \$238.00        | \$242.00               | 24                           |  |
| B-D182               | 2-3/4"       | 2-1/4" X 1" | 1               |                        |                              |  |

#### **D200 GRADE 2 DEADBOLTS**

| MODEL#              | BACKSET       | FRONT       | 613E 626<br>BSP | 605 606 612<br>619 625 | APPROX. SHIPPING<br>WT. LBS. |  |
|---------------------|---------------|-------------|-----------------|------------------------|------------------------------|--|
| CYLINDER x THUMBTU  | URN:          |             |                 |                        |                              |  |
| D211                | 2-3/8"        | 2-1/4" X 1" | 6100.00         | Å127.00                | 24                           |  |
| D212                | 2-3/4"        | 2-1/4" X 1" | \$122.00        | \$126.00               | 24                           |  |
| CYLINDER x CYLINDE  | R:            |             |                 |                        |                              |  |
| D221                | 2-3/8"        | 2-1/4" X 1" | h1/0.00         | 61// 00                | 24                           |  |
| D222                | 2-3/4"        | 2-1/4" X 1" | \$162.00        | \$166.00               | 24                           |  |
| CYLINDER x BLANK RO | OSE:          |             |                 |                        |                              |  |
| D231                | 2-3/8"        | 2-1/4" X 1" | 6100.00         | 6107.00                | 2/                           |  |
| D232                | 2-3/4"        | 2-1/4" X 1" | \$122.00        | \$126.00               | 24                           |  |
| BLANK PLATE x THUM  | IBTURN:       |             |                 |                        |                              |  |
| D241                | 2-3/8"        | 2-1/4" X 1" | \$69.00         | \$73.00                | 24                           |  |
| D242                | 2-3/4"        | 2-1/4" X 1" | \$69.00         |                        | 24                           |  |
| BLANK PLATE x CYLIN | IDER          |             |                 |                        |                              |  |
| D251                | 2-3/8"        | 2-1/4" X 1" | 6100.00         | 0/                     |                              |  |
| D252                | 2-3/4"        | 2-1/4" X 1" | \$122.00        | \$126.00               | 24                           |  |
| CYLINDER x CLASSRO  | OOM THUMBTURN |             |                 |                        |                              |  |
| D261                | 2-3/8"        | 2-1/4" X 1" | 6177.00         | 6170.00                | 24                           |  |
| D262                | 2-3/4"        | 2-1/4" X 1" | \$134.00        | \$138.00               | 24                           |  |
| THUMBTURN X INDIC   | ATOR*         |             |                 |                        |                              |  |
| D291                | 2-3/8"        | 2-1/4" X 1" | 6107.00         | 6110.00                | 2/                           |  |
| D292                | 2-3/4"        | 2-1/4" X 1" | \$106.00        | \$110.00               | 24                           |  |

**NOTE:** 1-1/8" front filler supplied standard with each deadbolt.

When Ordering: Specify function and finish.

<sup>\*</sup>Indicator option code MUST be specified when ordering D291 or D292. If none specified, V21 will be provided as default. Case Lot: 12

### D100 And D200 Series Parts And Accessories



| MODEL#     | PRODUCT DESCRIPTION   | ORDERED<br>SEPARATELY | ORDERED WITH LOCKSET |
|------------|---|-----------------------|----------------------|
| CYLINDERS: |   |                       |                      |
| 1807       | Standard Cylinder 6-pin for use with DX11, DX12, DX31, DX32, DX51, DX52, DX61, DX62                                       |                       |                      |
| 1808       | Standard Cylinder 6-pin for use with DX21, DX22   |                       |                      |
| 2807       | Schlage* "C" Keyway Cylinder 6-Pin - 0-bitted or Keyed Random for use with DX11, DX12, DX31, DX32, DX51, DX52, DX61, DX62 | \$77.00               | N/C                  |
| 2808       | Schlage® "C" Keyway Cylinder 6-Pin - 0-bitted or Keyed Random for use with DX21, DX22                                     |                       |                      |
| 3806       | Other Manuf. Keyway Cylinder 6-Pin - Keyed Random, Specify Keyway for D Series  | \$100.00              | \$23.00              |
| 1210       | Large Format Interchangeable Core Only 6-Pin  | \$83.00               | \$83.00              |
| 1220       | Large Format Interchangeable Core Only 7-Pin  | \$85.00               | \$85.00              |
| 5210       | Security Large Format Interchangeable Core Only 6-Pin   | \$330.00              | \$330.00             |
| 5220       | Security Large Format Interchangeable Core Only 7-Pin   | \$334.00              | \$334.00             |
| K800       | Yale® KeyMark® Large Format Interchangeable Core Only 6-or 7-Pin  | \$121.00              | \$121.00             |
| K600       | Yale® KeyMark® Small Format Interchangeable Core Only 6-or 7-Pin  | \$115.00              | \$115.00             |
| A600       | Best® Keyway Small Format Interchangeable Core Only 6- or 7-Pin, Specify Keyway   | \$73.00               | \$73.00              |

**NOTE:** X in model number = '1' for Grade 1 and '2' for Grade 2

| MODEL#         | PRODUCT DESCRIPTION   | ORDERED<br>SEPARATELY | ORDERED WITH LOCKSET |  |  |
|----------------|---|-----------------------|----------------------|--|--|
| DEADBOLT ASSEM | DEADBOLT ASSEMBLIES:  |                       |                      |  |  |
| D38            | 2-3/8" Backset, 2-1/4" x 1" Square Front, includes 1-1/8" Front Filler                                |                       | N/C                  |  |  |
| D34            | 2-3/4" Backset, 2-1/4" x 1" Square Front, includes 1-1/8" Front Filler                                | \$16.00               |                      |  |  |
| D38R           | 2-3/8" Backset, 2-1/4" x 1" Radius Front  |                       |                      |  |  |
| D34R           | 2-3/4" Backset, 2-1/4" x 1" Radius Front  |                       |                      |  |  |
| STRIKES:       | STRIKES:  |                       |                      |  |  |
| D243           | Strike pack which includes 2-3/4" x 1-1/8" both wood and metal frame strikes and corresponding screws | \$4.00                | STD                  |  |  |
| D244           | Strike Reinforcement  | \$3.00                |                      |  |  |

### 350 Series/Padlocks/Auxiliary Locks/ Cabinet Locks Variations



**STANDARD FINISHES:** Product will be furnished only in the finishes in which it is priced. Finishes do not apply to Padlocks, Auxiliary Locks or Cabinet Locks.

| ANSI/BHMA CODE | FINISH DESCRIPTION                      |
|----------------|---|
| BRASS:         |   |
| 605            | Bright Brass, Clear Coated              |
| 606            | Satin Brass, Clear Coated               |
| BRONZE:        |   |
| 611            | Bright Bronze, Clear Coated             |
| 612            | Satin Bronze, Clear Coated              |
| 613E           | Dark Oxidized Satin Bronze - equivalent |
| CHROME:        |   |
| 625            | Bright Chrome Plated                    |
| 626            | Satin Chrome Plated                     |

| ANSI/BHMA CODE   | FINISH DESCRIPTION                 |  |  |
|------------------|------------------------------------|--|--|
| NICKEL:          |                                    |  |  |
| 618              | Bright Nickel Plated, Clear Coated |  |  |
| 619              | Satin Nickel Plated, Clear Coated  |  |  |
| STAINLESS STEEL: | 3                                  |  |  |
| 629              | Bright Stainless Steel             |  |  |
| 630              | Satin Stainless Steel              |  |  |
| PAINTED:         |                                    |  |  |
| 693              | Black Painted                      |  |  |
| BSP              | Black Suede Powder Coat            |  |  |

#### **350 SERIES DEADLOCKS & PADLOCKS**

| PRODUCT OPTIONS  | DEDUCT   | ADD      |
|--|----------|----------|
| CYLINDERS OMITTED 350 SERIES ONLY:   | \$104.00 |          |
| IC Housing ordered with 350 Series   | \$0.00   | \$0.00   |
| <b>DUST GUARD:</b> For cylinders prefix "D" to model number (refer to catalog) | _        | \$69.00  |
| 7-PIN CYLINDERS AND LFIC CORES:  | _        | \$2.00   |
| INTERCHANGEABLE CORE CYLINDERS:  |          |          |
| 2196 - LFIC 6-Pin (includes MK or GMK)<br>Ordering Example: 353 x 2196 x 626   | _        | \$83.00  |
| A620 - SFIC 6-or 7-Pin (Includes MK or GMK) Ordering Example: 353 x A620 x 626 | _        | \$73.00  |
| SECURITY SCREWS 300 SERIES: Standard sizes only (each screw)                   | _        | \$1.00   |
| SPLIT FINISHES: Higher List Price Applies                                      |          |          |
| LEAD LINED 350 SERIES:   | _        | \$264.00 |
| MICROSHIELD®: Antimicrobial coating. Specify "YMS".                            | _        | _        |
| Mortise Deadlocks  | _        | \$95.00  |
| SPECIAL STRIKES: (For Use with YSSL10)   |          |          |
| 371 Strike with 1", 1-1/2", 1-3/4" or 2" lip with box                          | _        | \$2.00   |

### 350 Series Mortise Deadlocks



| MODEL#       | PRODUCT DESCRIPTION                        | 613E 626<br>BSP | 605 606 611 612 618<br>619 625 629 630 693 |  |  |
|--------------|--|-----------------|--|--|--|
| 350 SERIES D | 350 SERIES DEADLOCKS:                      |                 |  |  |  |
| 351          | Double Cylinder                            | \$521.00        | \$526.00                                   |  |  |
| 352          | Single Cylinder Outside x Thumbturn Inside | \$465.00        | \$470.00                                   |  |  |
| 353          | Single Cylinder Outside                    | \$417.00        | \$422.00                                   |  |  |
| 354          | Exit (Thumbturn Inside Only)               | \$361.00        | \$366.00                                   |  |  |
| 356          | Double Cylinder with Thumbturn Inside      | \$569.00        | \$574.00                                   |  |  |
| 357          | Single Cylinder Outside x Thumbturn Inside | \$465.00        | \$470.00                                   |  |  |

| MODEL#    | PRODUCT DESCRIPTION                | ORDERED WITH<br>LOCKSET | ORDERED SEPARTELY |
|-----------|------------------------------------|-------------------------|-------------------|
| THUMBTURN | IS AND STRIKES:                    |                         |                   |
| 1827      | Thumbturn for 352, 354, 356 & 357  | N/C                     | \$81.00           |
| 30S       | Strike 3-1/2" x 1-1/8" (standard)  | STD                     | \$48.00           |
| 545N      | Strike 4-7/8" x 1-1/4" (optional)  | N/C                     | \$33.00           |
| 31S       | Strike Box - not plated (optional) | \$2.00                  | \$2.00            |

### Auxiliary Latch

| MODEL# PRODUCT DESCRIPTION |                                   | 605 606 612 625 626 |  |  |  |
|----------------------------|-----------------------------------|---------------------|--|--|--|
| AUXILIARY L                | AUXILIARY LATCH:                  |                     |  |  |  |
| YSSL10                     | Security SideLite Auxiliary Latch | \$203.00            |  |  |  |

### **Auxiliary Locks**



| MODEL#       | PRODUCT DESCRIPTION            | PRICE<br>EACH | CASE LOT | APPROX.<br>SHIPPING WT. |  |  |
|--------------|--------------------------------|---------------|----------|-------------------------|--|--|
| AUXILIARY RI | AUXILIARY RIM LOCKS:           |               |          |                         |  |  |
| 88           | Auxiliary Security Latchlock   | 600.00        | 30       | 35                      |  |  |
| 80           | Auxiliary Security Latchlock   | \$99.00       | 30       | 49                      |  |  |
| *112         | Auxiliary Heavy-Duty Deadbolt  | \$164.00      | 6        | 12-1/2                  |  |  |
| *112 1/4     | Auxiliary Heavy-Duty Deadbolt  | \$192.00      | 6        | 14                      |  |  |
| *197         | Auxiliary Jimmy-Proof Deadlock | \$164.00      | 6        | 12-1/2                  |  |  |
| *197 1/4     | Auxiliary Jimmy-Proof Deadlock | \$192.00      | 6        | 14                      |  |  |

<sup>\*</sup>Add suffix "F" for doors opening outward.

#### **SHELF BOX: 1**

NOTE: Standard cylinders included with auxiliary locks are supplied PARA Keyed Different. No deduct for omitting cylinder.

| MODEL#   | PRODUCT DESCRIPTION                        | PRICE EACH |
|----------|--|------------|
| STRIKES: |  |            |
| 8RB      | Reverse Bevel Strike (for use with 80, 88) | \$60.00    |
| 112FS    | Strike (for use with 112)                  | \$25.80    |
| 197FS    | Flat Strike (for use with 197, 197 1/4)    | \$44.00    |

### Visual Pack Auxiliary Locks

| MODEL#               | PRODUCT DESCRIPTION             | PRICE<br>EACH | CASE LOT | APPROX.<br>SHIPPING WT. |
|----------------------|---------------------------------|---------------|----------|-------------------------|
| AUXILIARY RIM LOCKS: |                                 |               |          |                         |
| V80                  | Auxiliary Security Latchlock    | \$99.00       | 5        | 17                      |
| V197                 | Auxiliary Jimmy-Proof Deadlock  | \$164.00      | 5        | 12                      |
| V197 1/4             | Auxiliary Jimmy-Proof Deadlock* | \$192.00      | 5        | 12                      |

**NOTE:** Standard cylinders included with auxiliary locks are supplied PARA Keyed Different. No deduct for omitting cylinder. \*Product discontinued effective May 1, 2024.

### Padlocks PD400 Series



| MODEL#      | DESCRIPTION                                 | KEYED ALIKE / KEYED DIFFERENT |
|-------------|---|-------------------------------|
| FIXED CORE: |   |                               |
| PD416       | 6-Pin, 5/16" Diameter Shackle               | \$103.00                      |
| PD2416      | 6-Pin, 5/16" Diameter & 2" Extended Shackle | \$108.00                      |
| PD3416      | 6-Pin, 5/16" Diameter & 3" Extended Shackle | \$110.00                      |

| OPTIONS   |     |         |
|---|-----|---------|
| Chain attached to shackle                       |     |         |
| Steel (Suffix "S42S" to model number)           | ADD | \$6.50  |
| Brass (Suffix "S42A" to model number) ADD \$7.6 |     | \$7.60  |
| Brass Shackles (Suffix "B" to model number)     | ADD | \$6.50  |
| Master Keyed                                    | ADD | \$16.00 |

**NOTE:** Padlocks operated by two (2) or more different keys same price as master keying. Furnished standard keyed different with 1801 cylinder. See pages 32, 37 and 44 for optional 2801, 5801 or K400 cylinder pricing.

### Padlocks PD500 Series



#### **INTERCHANGEABLE CORE:**

| MODEL#        | DESCRIPTION                                       | LESS CORE | CASE LOT | SHIPPING<br>WT. LBS. |
|---------------|---|-----------|----------|----------------------|
| LFIC PADLOCKS | <b>,</b>  |           |          |                      |
| PD514         | 6-Pin, 5/16" Diameter Shackle                     | \$162.00  |          |                      |
| PD524         | 6-Pin, 3/8" Diameter Shackle                      | \$102.00  | 20       | 19                   |
| PD534         | 7-Pin, 3/8" Diameter Shackle                      |           |          |                      |
| PD2514        | 6-Pin, 5/16" Diameter & 2" Extended Shackle       | \$164.00  |          |                      |
| PD2524        | 6-Pin, 3/8" Diameter & 2" Extended Shackle        |           |          | 17                   |
| PD2534        | 7-Pin, 3/8" Diameter & 2" Extended Shackle        |           | 18       |                      |
| PD3514        | 6-Pin, 5/16" Diameter & 3" Extended Shackle       | \$166.00  | 10       |                      |
| PD3524        | 6-Pin, 3/8" Diameter & 3" Extended Shackle        | ' '       |          | 19                   |
| PD3534        | 7-Pin, 3/8" Diameter & 3" Extended Shackle        |           |          |                      |
| SFIC PADLOCKS | S:  |           |          |                      |
| PD515         | 6- or 7-Pin, 5/16" Diameter Shackle               | \$76.00   |          |                      |
| PD525         | 6- or 7-Pin, 3/8" Diameter Shackle                | \$10.00   | 20       |                      |
| PD2515        | 6- or 7-Pin, 5/16" Diameter & 2" Extended Shackle | 670.00    | 20       | 19                   |
| PD2525        | 6- or 7-Pin, 3/8" Diameter & 2" Extended Shackle  | \$78.00   |          | 19                   |
| PD3515        | 6- or 7-Pin, 5/16" Diameter & 3" Extended Shackle | 00000     |          |                      |
| PD3525        | 6- or 7-Pin, 3/8" Diameter & 3" Extended Shackle  | \$80.00   | 18       |                      |

**NOTE:** LFIC and SFIC Padlocks furnished standard less core. Add master keyed core price when ordered with core. See pages 35 and 44 for available core pricing.

#### **FIXED CORE:**

| MODEL#        | DESCRIPTION                                 | KEYED ALIKE /<br>KEYED DIFFERENT | CASE LOT | SHIPPING<br>WT. LBS. |
|---------------|---|----------------------------------|----------|----------------------|
| FIXED CORE PA | DLOCKS                                      |                                  |          |                      |
| PD516         | 6-Pin, 5/16" Diameter Shackle               | \$14E.00                         | 20       |                      |
| PD526         | 6-Pin, 3/8" Diameter Shackle                | \$165.00 20                      |          |                      |
| PD2516        | 6-Pin, 5/16" Diameter & 2" Extended Shackle | \$169.00                         |          | 19                   |
| PD2526        | 6-Pin, 3/8" Diameter & 2" Extended Shackle  | \$169.00                         | 18       | 19                   |
| PD3516        | 6-Pin, 5/16" Diameter & 3" Extended Shackle | 6170.00                          | 18       |                      |
| PD3526        | 6-Pin, 3/8" Diameter & 3" Extended Shackle  | \$172.00                         |          |                      |

**NOTE:** Fixed core padlocks are 6-pin and furnished standard keyed different with 1801 cylinder. See pages 32, 37 and 44 for optional 2801, 5801 or K400 cylinder pricing.

| OPTIONS  |        |         |
|--|--------|---------|
| Chain attached to shackle                        |        |         |
| Steel (Suffix "S42S" to model number)            | ADD    | \$6.50  |
| Brass (Suffix "S42A" to model number)            | ADD    | \$7.60  |
| Chain attached to case                           |        |         |
| Steel (Suffix "C42S" to model number)            | ADD    | \$6.50  |
| Brass (Suffix "C42A" to model number) ADD \$7.60 |        | \$7.60  |
| Brass Shackles (Suffix "B" to model number)      | ADD    | \$6.50  |
| PD516 or PD526 x Less Cylinder                   | DEDUCT | \$90.00 |
| PD516 or PD526 x MK                              | ADD    | \$16.00 |

NOTE: Padlocks operated by two (2) or more different keys same price as master keying.

### Padlocks PD600 Series



| MODEL#      | DESCRIPTION                                 | KEYED ALIKE / KEYED DIFFERENT |
|-------------|---|-------------------------------|
| FIXED CORE: |   |                               |
| PD616       | 6-Pin, 5/16" Diameter Shackle               | \$165.00                      |
| PD2616      | 6-Pin, 5/16" Diameter & 2" Extended Shackle | \$169.00                      |

| OPTIONS                               |     |         |
|---------------------------------------|-----|---------|
| Chain attached to shackle             |     |         |
| Steel (Suffix "S42S" to model number) | ADD | \$6.50  |
| Brass (Suffix "S42A" to model number) | ADD | \$7.60  |
| Chain attached to case                |     |         |
| Steel (Suffix "C42S" to model number) | ADD | \$6.50  |
| Brass (Suffix "C42A" to model number) | ADD | \$7.60  |
| Master Keyed                          |     | \$16.00 |

**NOTE:** Padlocks operated by two (2) or more different keys same price as master keying. Furnished standard keyed different with 1801 cylinder. See pages 32, 37 and 44 for optional 2801, 5801 or K400 cylinder pricing.

| MODEL#  | LIST PRICE | CASE LOT | APPROX. SHIPPING WT. |
|---------|------------|----------|----------------------|
| CHAINS: |            |          |                      |
| 42A     | \$7.60     | 12       | 3/4                  |
| 42S     | \$6.50     | 12       | 3/4                  |



### 7000 Series Exit Devices



**VARIATIONS:** Exit Devices and Trims are priced separately. In order to determine the full list price of a 7000 Series Exit Device with trim, it is necessary to add the list price of the device model number and the list price of the trim model number.

#### **STANDARD FINISHES:** Products will be furnished only in the following finishes.

| ANSI/BHMA CODE | FINISH DESCRIPTION                      |  |
|----------------|---|--|
| BRASS:         |   |  |
| 605            | Bright Brass, Clear Coated              |  |
| 606            | Satin Brass, Clear Coated               |  |
| BRONZE:        |   |  |
| 611            | Bright Bronze, Clear Coated             |  |
| 612            | Satin Bronze, Clear Coated              |  |
| 613E           | Dark Oxidized Satin Bronze - equivalent |  |

| ANSI/BHMA CODE   | FINISH DESCRIPTION                           |  |  |
|------------------|--|--|--|
| CHROME:          |  |  |  |
| 625              | Bright Chrome Plated (540F Series Trim Only) |  |  |
| 626              | Satin Chrome Plated (trim only)              |  |  |
| NICKEL:          |  |  |  |
| 619              | Satin Nickel Plated, Clear Coated            |  |  |
| STAINLESS STEEL: |  |  |  |
| 629              | Bright Stainless Steel                       |  |  |
| 630              | Satin Stainless Steel                        |  |  |
| PAINTED:         | PAINTED:                                     |  |  |
| 693              | Black Painted                                |  |  |
| BSP              | Black Suede Powder Coat                      |  |  |
| WSP              | White Suede Powder Coat                      |  |  |

**CYLINDERS:** Standard 6-Pin cylinders included with 540F Series Rose Trim only. All other keyed trim priced less cylinder, the list price of the cylinder must be added if cylinders are required. Specify cylinder and cylinder collar with collar size.

| PRODUCT OPTIONS  | ADD      |
|--|----------|
| DESIGNER LEVER: (HA)   | \$341.00 |
| <b>DUST GUARD:</b> Prefix "D" to model number (refer to Cylinders/Keys catalog for available cylinders)  | \$69.00  |
| DOOR WIDTH:  |          |
| 24" Door Width (Suffix <b>-24</b> ) See note 4 page 124.   | \$0.00   |
| 30"-36" Door Width (Suffix <b>-36</b> )* Refer to the 7000 Series catalog for sizing capabilities.   | STD      |
| 36"-48" Door Width (Suffix <b>-48</b> )* Refer to the 7000 Series catalog for sizing capabilities.   | \$70.00  |
| Door thickness: Doors over 2-1/4"  | \$61.00  |
| SLEEVE NUTS: Factory orders only for exact quantity  |          |
| SN-104 (For interlock bracket on fire-rated mullions)  | \$4.00   |
| SN-134 (4 Pack)  | \$9.20   |
| TORX* SECURITY HEAD SCREWS: Standard size only   |          |
| Rim Exit Device  |          |
| UL Rim Exit Device   | \$54.00  |
| Surface Vertical Rod Exit Device (SVR)   | \$141.00 |
| Concealed Vertical Rod Exit Device (CVR)   | \$54.00  |
| Mortise Exit Device  | \$98.00  |
| 630F, 660F, 670F Series Trim   | \$7.00   |
| 121NL, 350F, 540F, 620F, 650F, 680F, 690F Series Trim  | N/A      |
| ABRASIVE COATING: On Touchbar Pad (ABCI)   | \$108.00 |
| KNURLING:  |          |
| On Touch Pad, available in all finishes (KNI)  | \$208.00 |
| For outside trim (KNO)   | \$109.00 |
| <b>MICROSHIELD*:</b> Antimicrobial coating. Suffix <b>YMS</b> to model number for each exit device or trim that the coating will be applied.                       | \$113.00 |
| <b>REFLECTION LEVERS:</b> The following levers are no longer available in 629 and 630 finishes, TT, TU, TV, TW, TX, TY, UW, UX, TZ, TG, TJ, TK, TO, TE, TI and TD. | _        |

<sup>\*</sup>Delayed Egress "D": Option -48 fits doors 41"-48". Devices cannot be cut less than 41".

### How To Order



| 7 X  | Х   | Х   | Suffix   | Size  | Design                                   | Trim              | Finish               | Other Info.   |
|--|---|---|--|---|--|-------------------|----------------------|---|
| Second Digit:  "1" Standard device, 4-1/2" (114mm) or wider door stile.  "2" Narrow stile door or narrow escutcheon trim (500F, 510F Series) | X Third Digit: "0" Rim Device, Pullman Latch "1" SVR Device up to 8' "2" CVR Device, Metal Doors up to 8' "3" Mortise Device "5" SquareBolt*, Rim Security "6" CVR Device over 8', wood door or LBR "7" SVR Device over 8' or LBR | X Fourth Digit: "0" Standard "5" Cylinder Dogging (Not with suffix "F") | Suffix  Mechanical Feature "F" - Fire Exit Device "M" - Narrow escutcheon Trim in 4-1/2" (114mm) or wider door stile "LBR" - Less Bottom Rod (Note 2) "K5" - Mortise Device, EO or Entry by Key with/ without Rigid Knob. "K8" - Mortise Device, Entry by Knob "L5" - Mortise Device, Entry by Key with/ without Rigid Lever. (Note 1) "L8" - Mortise Device, Entry by Lever "T5" - Mortise Device, Entry by Lever "T5" - Mortise Device, Entry by Lever "T5" - Mortise Device, Active Trim "18" - Mortise Device, Active Thumbpiece Trim "2" - Double Cylinder Device (Note 3) "WS" - Windstorm Certified Products (Note 5, 6, 7) 5CH - 5lb pressure release (Note 8)  ELECTRICAL FEATURE "-A" - Alarm Kit "-B" - Bar Monitor or Signaling "-D" - Delayed Egress "-O" - Outside Trim Monitor or Signaling "MELR" - Motor Latch Retraction "-S" - Bolt Status Monitor or Signaling "-Safe" - Mortise Device Trim Control (Lever Only) "-Secure" - Mortise Device Trim Control (Lever Only) | Size  Size:  DOW - (Door Opening Width)  "24" 24" DOW  "36" 30" to 36" DOW  "48" 36" to 48" DOW  Door Height: -8 = 8' (2.44m) -9 = 9' (2.74m) -10 = 10' (3.05m) | Design  Trim Design (Lever or knob only) | Trim Model Number | Finish  See Page 123 | Other Info.  Other Information:  Door Hand RHR or LHR  Door Thickness Over 1-3/4" (45mm)  Fastener Options TORX* Security Screws SNB (wood, composite, or unreinforced metal doors)  Specialty Cylinders & components |

#### **NOTES:**

- 1. Required for electrical feature, Suffix "-SAFE" or "-SECURE".

- LBR available on 7160(F90) and 7170(F90) devices only.
   For double cylinder devices, suffix "-2" after fourth digit.
   If "-24" device is to be used with a DOW greater than 24", the device will ship without UL label. The 12" touchpad will not cover 50% of the device touchbar length.
- 5. "WS" applies only to 7150(F), 7250M(F) and 7170(F) devices.6. Maximum opening size 8'0" x 8'0".
- 7. Contact Ceco, Curries® or Fleming for detailed frame/door requirements and limitations.
- 8. 5CH applies to 7100 Rim devices only.

| MAX. OPENING             | DOOR TYPE              | FIRE RATING    | MODEL NO. | STYLE  | STRIKE  |
|--------------------------|------------------------|----------------|-----------|--------|---------|
| SURFACE VERTICAL R       | OD (2 point latch):    |                |           |        |         |
| 4' x 10'                 | Metal or Wood          | None           | 7110      | Wide   | Surface |
| 8' x 8'                  | Metal or Wood          | 3 Hour "A"     | 7110F     | Wide   | Surface |
| 4' x 10'                 | Metal or Wood          | None           | 7210M     | Wide   | Surface |
| 8' x 8'                  | Metal or Wood          | 3 Hour "A"     | 7210MF    | Wide   | Surface |
| 4' x 10'                 | Alum/Metal             | None           | 7210      | Narrow | Surface |
| 4' x 10'                 | Metal or Wood          | None           | 7170      | Wide   | Surface |
| 8' x 10'                 | Metal or Wood          | 1-1/2 Hour "B" | 7170F90   | Wide   | Surface |
| <b>CONCEALED VERTICA</b> | L ROD (2 point latch): |                |           |        |         |
| 4' x 10'                 | Metal                  | None           | 7120      | Wide   | Surface |
| 8' x 8'                  | Metal                  | 3 Hour "A"     | 7120F     | Wide   | Surface |
| 4' x 10'                 | Metal or Wood          | None           | 7160      | Wide   | Mortise |
| 8' x 10'                 | Metal or Wood          | 1-1/2 Hour "B" | 7160F90   | Wide   | Mortise |
| 4' x 10'                 | Metal or Wood          | None           | 7220M     | Wide   | Surface |
| 8' x 8'                  | Metal                  | 3 Hour "A"     | 7220MF    | Wide   | Surface |
| 4' x 10'                 | Alum/Metal             | None           | 7220      | Narrow | Surface |

NOTE: Height must be specified when ordering Vertical Rod Exit Devices.

"-7" Openings up to 7' - Standard on 7110(F), 7210, 7210M(F), 7170 SVR.

**"-8"** Openings 7' to 8' - Optional on SVR. Std on 7120(F), 7220, 7220M(F), 7160 **"-9"** Openings 8' to 9' - Optional on 7170(F90), 7160(F90) CVR only. **"-10"** Openings 9' to 10' - Optional on 7170(F90), 7160(F90) CVR only.

When Ordering: Specify design, hand and finish.

### Mechanical Options



| OPTION                     | DESCRIPTION   | LIST PRICE<br>ADD |
|----------------------------|---|-------------------|
| BPL                        | Bottom Pullman Latch. Suffix <b>BPL</b> to 7110, 7120, 7160, 7170, 7210, 7210M, 7220 & 7220M Panic Rated surface vertical rod exits.    | \$45.00           |
| LBR                        | Less Bottom Rod. Suffix <b>LBR</b> to 7160 & 7170 series only.  | \$0.00            |
| LUM                        | Lumi-Lite® Photoluminescence Powder Coat. Suffix <b>LUM</b> to 7000 Series touchpad cover only.   | \$594.00          |
| WS                         | Windstorm certified. Suffix <b>WS</b> to 7150, 7170, 7250M series exits.  | \$158.00          |
| YMS                        | MicroShield® antimicrobial coating. Suffix <b>YMS</b> to model number for each exit device or trim that the coating will be applied.    | \$113.00          |
| Cylinder Dogging           | Inside cylinder dogging for Panic Rated Exits only. Change fourth digit of model number from <b>"0"</b> to <b>"5"</b> . (Less cylinder) | \$131.00          |
| Door Height over 8' to 10' | See catalog   | \$148.00          |
| 5CH                        | 5LB pressure release. Applies to 7100 Rim devices only.   | \$38.00           |

| SURFACE BOLT KIT: |   |           |          |
|-------------------|---|-----------|----------|
| 988Y              | 12" Surface Bolt Kit - For Approved Windstorm Code Application - bring zinc plated finish | Hurricane |          |
| 988Y-1            | 18" Surface Bolt Kit - For Approved Windstorm Code Application - bring zinc plated finish | Hurricane | \$213.00 |
| 988Y-2            | 24" Surface Bolt Kit - For Approved Windstorm Code Application - bring zinc plated finish | Hurricane |          |

### 7100 Series Exit Devices

| MODEL#          | PRODUCT DESCRIPTION                         | 605 606 611 612 613E 619<br>629 630 693 BSP WSP |
|-----------------|---|---|
| RIM:            |   |   |
| 7100            | Panic Rated                                 | \$2,137.00                                      |
| 7100-2^         | Panic Rated Double Cylinder                 | \$2,393.00                                      |
| 7100F           | Fire Rated                                  | \$2,376.00                                      |
| 7100F-2^        | Fire Rated Double Cylinder                  | \$2,632.00                                      |
| SQUAREBOLT°:    |   |   |
| 7150            | Panic Rated                                 | \$2,220.00                                      |
| 7150-2^         | Panic Rated Double Cylinder                 | \$2,476.00                                      |
| 7150WS          | Panic Rated Windstorm Certified             | \$2,378.00                                      |
| 7150F           | Fire Rated                                  | \$2,459.00                                      |
| 7150F-2^        | Fire Rated Double Cylinder                  | \$2,715.00                                      |
| 7150FWS         | Fire Rated Windstorm Certified    Murricane | \$2,617.00                                      |
| SURFACE VERTICA | AL ROD:                                     |   |
| 7110            | Panic Rated                                 | \$2,872.00                                      |
| 7110F           | Fire Rated                                  | \$3,125.00                                      |
| 7170            | Panic Rated                                 | \$2,940.00                                      |
| 7170WS*         | Panic Rated Windstorm Certified             | \$3,098.00                                      |
| 7170F           | Fire Rated                                  | \$3,193.00                                      |
| 7170FWS*        | Fire-Rated Windstorm Certified              | \$3,351.00                                      |
| CONCEALED VERT  | FICAL ROD:                                  |   |
| 7120            | Panic Rated                                 | \$2,959.00                                      |
| 7120F           | Fire Rated                                  | \$3,198.00                                      |
| 7160            | Panic Rated                                 | \$3,079.00                                      |
| 7160F           | Fire Rated                                  | \$3,318.00                                      |

<sup>\*</sup>Not approved for LBR

**When Ordering:** Specify width, hand and finish. Specify height for vertical rods.

<sup>^</sup>Handed unit, handing must be specified

# Trim For 7100 Series Rim, Squarebolt®, SVR, CVR Exits (All Trims Priced Less Cylinder)



| MODEL# | PRODUCT DESCRIPTION | All Finishes |
|--------|---------------------|--------------|
| *121NL | Nightlatch Trim     | \$81.00      |

Not recommended for VR exit devices. See page 135 for cylinder options.

### Rose Trims

For 7100 Series Rim, Squarebolt®, SVR, CVR Exits (Standard Cylinders Included)

| MODEL# | PRODUCT DESCRIPTION                         | 689 691 695       | 605 606 612<br>613E 619 625 626<br>693 BSP WSP |
|--------|---|-------------------|--|
| 541F   | AU-MO-PB Key-In-Lever – Nightlatch          | 6424.00           | \$650.00                                       |
| 546F   | AU-MO-PB Key-In-Lever – Classroom           | \$624.00 \$650.00 |  |
| 548F   | AU-MO-PB Active Lever – Dummy Free Wheeling | \$534.00 \$560.00 |  |
| 549F   | AU-MO-PB Rigid Lever – Dummy Rigid          |                   |  |

Heavy-duty 600F Trim required for 7160 CVR Series escutcheon applications. 540F Rose Trim available.

|     | OPTIONS  |       |        |  |  |
|-----|--|-------|--------|--|--|
| B-  | Prefix for SFIC core prep Key-In-Lever Trim<br>Available with AU, MO, and PB levers.         |       | \$0.00 |  |  |
| M-  | Prefix for Medeco®/ASSA® IC Core Prep Key-In-Lever Trim<br>Available with AU levers.         | ADD.  | \$0.00 |  |  |
| S-  | Prefix for Schlage® cylinder prep Key-In-Lever Trim<br>Available with AU, MO, and PB levers. | - ADD | \$0.00 |  |  |
| SI- | Prefix for Schlage® IC Core Prep Key-In-Lever Trim.<br>Available with AU, MO, and PB levers. |       | \$0.00 |  |  |

**NOTE:** See Page 134 for other cylinder options.

### Heavy-Duty Escutcheon Trims For 7100 Series Rim, Squarebolt®, Svr, Cvr Exits (All Trims Priced Less Cylinder)



| MODEL# | PRODUCT DESCRIPTION  | 605 606 611 <sup>2</sup> 612 613E 619<br>626 <sup>1</sup> 629 <sup>1</sup> 630 <sup>1</sup> 693 BSP WSP |  |
|--------|--|---|--|
| 620F   | Blank Escutcheon – Exit Only-Lever/Knob Prep                                       | \$494.00  |  |
| 626F   | Lever x Escutcheon x Cylinder – Classroom/Storeroom<br>AR-AU-CR-JN-MO-PB-PN-VI-HA* |   |  |
| 627F   | Lever x Escutcheon x Cylinder – Nightlatch<br>AR-AU-CR-JN-MO-PB-PN-VI-HA*          | 6717.00   |  |
| 628F   | Lever x Escutcheon – Passage and Dummy Free Wheeling AR-AU-CR-JN-MO-PB-PN-VI-HA*   | \$713.00  |  |
| 629F   | Lever x Escutcheon – Dummy Rigid<br>AR-AU-CR-JN-MO-PB-PN-VI-HA*                    |   |  |
| 632F   | Pull x Escutcheon x Cylinder – Nightlatch  | \$494.00  |  |
| 633F   | Pull x T.P. x Escutcheon x Cylinder – Classroom/Storeroom                          | \$619.00  |  |
| 634F   | Pull x Escutcheon – Dummy  | \$494.00  |  |
| 635F   | Pull x T.P. x Escutcheon – Dummy/T-Piece   | \$619.00  |  |

<sup>\*</sup>See the Variations page for HA price add.

#### WITH REFLECTIONS® LEVER DESIGNS:

| MODEL# | PRODUCT DESCRIPTION                                  | 605 606 611 612 613E 619<br>626¹ 629¹ 630¹ BSP WSP |  |
|--------|--|--|--|
| 626F   | Lever x Escutcheon x Cylinder – Classroom/Storeroom  |  |  |
| 627F   | Lever x Escutcheon x Cylinder – Nightlatch           | ^717.00  |  |
| 628F   | Lever x Escutcheon – Passage and Dummy Free Wheeling | \$713.00   |  |
| 629F   | Lever x Escutcheon – Dummy Rigid                     |  |  |

<sup>1.</sup> Escutcheon is plated to simulate Stainless Steel.

**NOTE:** Cylinder reference indicates function only, all trims are less cylinder. See Page 135 for cylinders if required.

<sup>2. 611</sup> finish is not available on 630, 660 and 670 Series Trims.

### Heavy-Duty Offset Pull Trims For 7100 Series Rim, Squarebolt®, Svr, Cvr Exits (All Trims Priced Less Cylinder)



| MODEL# | PRODUCT DESCRIPTION                                  | 605 606 611 612 613E 619<br>626¹ 629¹ 630¹ 693 BSP WSP |  |
|--------|--|--|--|
| 680F   | Offset Pull x Escutcheon (7-1/4") – Dummy            | 6709.00  |  |
| 681F   | Offset Pull x Escutcheon x Cyl (7-1/4") – Nightlatch | \$708.00   |  |

### Heavy-Duty Electrified Trim For 7100 Series Rim, Squarebolt®, Svr Exits

(All Trims Priced Less Cylinder)

| MODEL# | PRODUCT DESCRIPTION  | 605 606 611 612 613E 619<br>626¹ 629¹ 630¹ 693 BSP WSP |
|--------|--|--|
| 690F   | Lever x Escutcheon x Cylinder x Fail Safe<br>AR-AU-CR-JN-MO-PB-PN-VI-HA*   | \$1,671.00   |
| 691F   | Lever x Escutcheon x Cylinder x Fail Secure<br>AR-AU-CR-JN-MO-PB-PN-VI-HA* |  |
| SM     | SPDT Lock and Unlock Monitor Switch  | \$431.00   |
| EX     | Trim Gasket for Exterior Applications                                      | \$43.00  |

<sup>\*</sup>See the Variations page for HA price add.

#### WITH REFLECTIONS® LEVER DESIGNS:

| MODEL# | PRODUCT DESCRIPTION                         | 605 606 611 612 613E 619<br>626¹ 629¹ 630¹ BSP WSP |
|--------|---|--|
| 690F   | Lever x Escutcheon x Cylinder x Fail Safe   | \$1,671.00   |
| 691F   | Lever x Escutcheon x Cylinder x Fail Secure |  |

<sup>1.</sup> Escutcheon is plated to simulate Stainless Steel.

**NOTE:** Cylinder reference indicates function only, all trims are **less cylinder**.

See Page 135 for cylinders if required.

NOTE: Heavy-duty 600F Trim required for 7160 CVR Series escutcheon applications. 540F Rose Trim available.

690F and 691F trims are not for use on the 7160 CVR Device.

### 7130 Series Mortise Exit Devices



| MODEL#   | PRODUCT DESCRIPTION         | 605 606 611 612 613E<br>619 629 630 693 BSP WSP |
|----------|-----------------------------|---|
| MORTISE: |                             |   |
| 7130     | Panic Rated                 | \$2,680.00                                      |
| 7130-2   | Panic Rated Double Cylinder | \$2,936.00                                      |
| 7130F    | Fire Rated                  | \$2,919.00                                      |
| 7130F-2  | Fire Rated Double Cylinder  | \$3,175.00                                      |

### Heavy-Duty Escutcheon Trims For 7130 Series Mortise Exit Devices (All Trims Priced Less Cylinder)



| MODEL# | PRODUCT DESCRIPTION   | 605 606 611 <sup>2</sup> 612 613E<br>619 626 <sup>1</sup> 629 <sup>1</sup> 6301 693 BSP WSP |
|--------|---|---|
| 620F   | Blank Escutcheon – Exit Only-Lever/Knob Prep                              | \$494.00  |
| 634F   | Pull x Escutcheon – Dummy   | \$494.00  |
| 656F   | Lever x Escutcheon x Cylinder – Nightlatch<br>AR-AU-CR-JN-MO-PB-PN-VI-HA* | \$713.00  |
| 658F   | Lever x Escutcheon – Dummy Trim<br>AR-AU-CR-JN-MO-PB-PN-VI-HA*            |   |
| 661F   | Escutcheon x Cylinder – Nightlatch  | \$317.00  |
| 662F   | Pull x Escutcheon x Cylinder – Nightlatch                                 | \$494.00  |
| 673F   | Pull x T.P. x Escutcheon x Cylinder – Classroom/Storeroom x TT            | \$619.00  |
| 675F   | Pull x T.P. x Escutcheon – Passage x T-Piece                              |   |

<sup>\*</sup>See the Variations page for HA price add.

#### WITH REFLECTIONS® LEVER DESIGNS:

| MODEL# | PRODUCT DESCRIPTION                        | 605 606 611 612 613E 619<br>626¹ 629¹ 630¹ BSP WSP |
|--------|--|--|
| 656F   | Lever x Escutcheon x Cylinder – Nightlatch | Å747.00  |
| 658F   | Lever x Escutcheon – Dummy                 | \$713.00   |

<sup>1.</sup> Escutcheon is plated to simulate Stainless Steel. See the Variations page for details.

### Heavy-Duty Offset Pull Trim For 7130 Series Mortise Exit Devices (All Trims Priced Less Cylinder)

| MODEL# | PRODUCT DESCRIPTION                                       | 605 606 611 612 613E 619<br>626¹ 629¹ 630¹ 693 BSP WSP |
|--------|---|--|
| 684F   | Offset Pull x Escutcheon x Cylinder (7-1/4") – Nightlatch | \$752.00   |

<sup>1.</sup> Escutcheon is plated to simulate Stainless Steel.

**NOTE:** Cylinder reference indicates function only, all trims are **less cylinder**.

Cylinder rings/collars not furnished with trim if ordered less cylinder.

See Page 135 for cylinders are required.

When Ordering: Specify design and finish.

<sup>2. 611</sup> finish is not available on 630, 660 and 670 Series Trims.

### 7200 Series Narrow Stile Exit Devices



| MODEL#          | PRODUCT DESCRIPTION | 605 606 611 612 613E<br>619 629 630 693 BSP WSP |
|-----------------|---------------------|---|
| PANIC EXIT DEVI | CES:                |   |
| 7200            | Rim Panic Rated     | \$2,775.00                                      |
| 7250            | SquareBolt® Panic   | \$2,858.00                                      |
| 7210            | SVR Panic Rated     | \$3,417.00                                      |
| 7220            | CVR Panic Rated     | \$3,430.00                                      |

### 7200M Series Narrow Design Exit Devices

| MODEL#         | PRODUCT DESCRIPTION             | 605 606 611 612 613E<br>619 629 630 693 BSP WSP |
|----------------|---------------------------------|---|
| RIM:           |                                 |   |
| 7200M          | Panic Rated                     | \$2,775.00                                      |
| 7200MF         | Fire Rated                      | \$3,014.00                                      |
| SQUAREBOLT°:   |                                 |   |
| 7250M          | Panic Rated                     | \$2,858.00                                      |
| 7250MWS        | Panic Rated Windstorm Certified | \$3,016.00                                      |
| 7250MF         | Fire Rated                      | \$3,097.00                                      |
| 7250MFWS       | Fire Rated Windstorm Certified  | \$3,255.00                                      |
| SURFACE VERTIC | AL ROD:                         |   |
| 7210M          | Panic Rated                     | \$3,347.00                                      |
| 7210MF         | Fire Rated                      | \$3,586.00                                      |
| CONCEALED VER  | TICAL ROD:                      |   |
| 7220M          | Panic Rated                     | \$3,430.00                                      |
| 7220MF         | Fire Rated                      | \$3,669.00                                      |

# Trim For 7200 Series Rim, Squarebolt®, SVR, CVR Exits (All Trims Priced Less Cylinder)

| МО | DDEL# | PRODUCT DESCRIPTION | All Finishes |
|----|-------|---------------------|--------------|
| *1 | 121NL | Nightlatch Trim     | \$81.00      |

Not recommended for VR exit devices. See page 135 for cylinder options.

**When Ordering:** Specify width, hand and finish. Specify height for vertical rods.

### Standard Duty Offset Pull Trims For 7200 Series Rim, Squarebolt®, SVR, CVR Exits (All Trims Priced Less Cylinder)



| MODEL# | PRODUCT DESCRIPTION                                  | 605 606 611 612 613E<br>619 626 629 630 693 BSP WSP |
|--------|--|---|
| 480F   | Offset Pull x Escutcheon (7-1/4") – Dummy            |   |
| 481F   | Offset Pull x Escutcheon x Cyl (7-1/4") – Nightlatch | \$623.00  |
| 482F   | Offset Pull x Escutcheon (9", 15" & 18") – Dummy     |   |
| 483F   | Offset Pull x Esc x Cyl (9", 15" & 18") – Nightlatch |   |

### Narrow Escutcheon Trims For 7200 Series Rim, Squarebolt®, SVR, CVR Exits (All Trims Priced Less Cylinder)

| MODEL# | PRODUCT DESCRIPTION  | 605 606 611 612 613E<br>619 626 629 630 693 BSP WSP |
|--------|--|---|
| 500F   | Blank Escutcheon – Exit Only   | \$323.00  |
| 501F   | Escutcheon x Cylinder – Nightlatch   | \$525.00  |
| 503F   | Thumbturn x Escutcheon x Cylinder – Classroom/Storeroom x TT                       | \$634.00  |
| 506F   | Lever x Escutcheon x Cylinder – Classroom/Storeroom<br>AR-AU-CR-JN-MO-PB-PN-VI-HA* | \$837.00  |
| 507F   | Thumbturn x Escutcheon – Passage x TT  | \$634.00  |
| 508F   | Lever x Escutcheon – Passage/Dummy AR-AU-CR-JN-MO-PB-PN-VI-HA*                     | Å077.00   |
| 509F   | Lever x Escutcheon – Dummy AR-AU-CR-JN-MO-PB-PN-VI-HA*                             | \$837.00  |
| 512F   | Pull x Escutcheon x Cylinder – Nightlatch  | \$372.00  |
| 513F   | Pull x Escutcheon x Thumbturn x Cylinder – Classroom/Storeroom x TT                | \$778.00  |
| 514F   | Pull x Escutcheon – Nightlatch – Dummy Trim  | \$372.00  |
| 517F   | Pull x Escutcheon x Thumbturn - Classroom/Storeroom x TT - Passage                 | \$778.00  |
| 518F   | Pull x Escutcheon x Thumbpiece x Cylinder – Classroon/Storeroom x<br>T-Piece       | \$734.00  |
| 519F   | Pull x Escutcheon x Thumbpiece – Passage x T-Piece                                 |   |

<sup>\*</sup>See the Variations page for HA price add.

#### WITH REFLECTIONS® LEVER DESIGNS:

| MODEL# | PRODUCT DESCRIPTION                                 | 605 606 611 612<br>613E 619 626 629¹ 630¹ |
|--------|---|---|
| 506F   | Lever x Escutcheon x Cylinder – Classroom/Storeroom |   |
| 508F   | Lever x Escutcheon – Passage/Dummy                  | \$837.00                                  |
| 509F   | Lever x Escutcheon – Dummy                          |   |

**NOTE:** Cylinder reference indicates function only, all trims are **less cylinder**.

Cylinder rings/collars not furnished with trims ordered less cylinders.

See Page 135 for cylinders if required.

### 7000 Series Electrified Exit Devices



#### **ELECTRIFIED OPTIONS CHART:**

| MODEL#      | EXIT DEVICE DESCRIPTION               | Α | В | D | G | 0 | MELR | S | SAFE | SECURE |
|-------------|---------------------------------------|---|---|---|---|---|------|---|------|--------|
| 7100(F)     | Rim Exit Device (Wide)                | X | X | X | × | Х | X    | X |      |        |
| 7110(F)     | Surface Vertical Rod (Wide)           | X | X | X | X | Х | X    | X |      |        |
| 7120(F)     | Concealed Vertical Rod (Wide)         | X | X | X | X | Х | X    | X |      |        |
| 7130(F)     | Mortise Exit Device (Wide)            | X | X | X | X | Х | X    | X | X    | X      |
| 7150(F)     | Rim SquareBolt® Device (Wide)         | X | X | X | × | Х | X    | X |      |        |
| 7150(F)WS   | Rim SquareBolt® Windstorm (Wide)      | × | X |   |   | X | X    | X |      |        |
| 7160(F90)   | Concealed Vertical Rod (Wide)         | X | X | X | × | Х | X    | X |      |        |
| 7170(F90)   | Surface Vertical Rod (Wide)           | X | X | X | X | Х | X    | X |      |        |
| 7170(F90)WS | Surface Vertical Rod Windstorm (Wide) | X | X |   |   | Х | X    | X |      |        |
| 7200(M)(F)  | Rim Exit Device (Narrow)              | × | X | X | × |   | X    | X |      |        |
| 7210(M)(F)  | Surface Vertical Rod (Narrow)         | × | X | X | × |   | X    | X |      |        |
| 7220(M)(F)  | Concealed Vertical Rod (Narrow)       | X | × | X | × |   | ×    | X |      |        |
| 7250(M)(F)  | Rim SquareBolt® Device (Narrow)       | X | X | X | × |   | X    | X |      |        |

#### **ELECTRIFIED OPTIONS:**

| OPTION | DESCRIPTION  | LIST PRICE ADD |
|--------|--|----------------|
| А      | Alarm Kit (less cylinder)  | \$1,078.00     |
| В      | Touchbar Monitoring or Signaling REX   | \$339.00       |
| D      | Delayed Egress   | \$2,402.00     |
| G      | Electric Dogging   | \$694.00       |
| 0      | Trim Monitoring or Signaling   | \$339.00       |
| MELR   | Motor Latch Retraction   | \$1,228.00     |
| S      | Latchbolt Status Monitoring or Signaling                                       | \$361.00       |
| SAFE   | Mortise Device Lock with Outside Trim Control (Fail Unlock) – Lever Trims Only | \$1,106.00     |
| SECURE | Mortise Device Lock with Outside Trim Control (Fail Lock) – Lever Trims Only   | \$1,100.00     |

**NOTE:** Latchbolt status monitor required for 7110, 7170 and 7210 series surface vertical rod exit devices with alarms. Example:  $7110AS \times Door Width \times Door Height \times RHR \times 630$ 

#### **MELR KITS:**

| MODEL#        | PRODUCT DESCRIPTION   | LIST PRICE |
|---------------|---|------------|
| RMELR-36      | Motor Latch Retraction Kit for the 7100-36 Exits  | \$1,228.00 |
| RMELR-36-0    | Motor Latch Retraction Kit for the 7100-36 Exits w/the O Electrified Option                   | \$1,567.00 |
| RMELR-36-WS   | Motor Latch Retraction Kit for the 7100-36 Exits w/the WS Option                              | \$1,386.00 |
| RMELR-36-0-WS | Motor Latch Retraction Kit for the 7100-36 Exits w/the WS Option and the O Electrified Option | \$1,725.00 |
| RMELR-38      | Motor Latch Retraction Kit for the 7200-36 Exits  | \$1,228.00 |
| RMELR-38-0    | Motor Latch Retraction Kit for the 7200-36 Exits w/the O Electrified Option                   | \$1,567.00 |
| RMELR-48      | Motor Latch Retraction Kit for the 7100-48 Exits  | \$1,228.00 |
| RMELR-48-0    | Motor Latch Retraction Kit for the 7100-48 Exits w/the O Electrified Option                   | \$1,567.00 |
| RMELR-48-WS   | Motor Latch Retraction Kit for the 7100-48 Exits w/the WS Option                              | \$1,386.00 |
| RMELR-48-0-WS | Motor Latch Retraction Kit for the 7100-48 Exits w/the WS Option and the O Electrified Option | \$1,725.00 |

#### **ACCESSORIES:**

| MODEL#       | PRODUCT DESCRIPTION          | LIST PRICE |
|--------------|------------------------------|------------|
| 60-7700-0159 | Motor Control & Housing Assy | \$439.00   |
| 60-7700-0359 | Harness Assy                 | \$32.00    |

#### **ALARM KITS:**

| MODEL#  | PRODUCT DESCRIPTION       | LIST PRICE |
|---------|---------------------------|------------|
| 7116-36 | Alarm Kit (Less cylinder) |            |
| 7116-48 | Alarm Kit (Less cylinder) | \$1,078.00 |
| 7216-36 | Alarm Kit (Less cylinder) |            |

**NOTE:** The 7116 alarm kit cannot be retrofitted in the filed to the 7110(F), 7170(F), 7210 or 7210M(F) surface vertical rod exit devices. This option is available as a factory order only.

When Ordering: Specify design and finish.

### 7000 Series Delayed Egress Exit Devices



| SUFFIX      | PRODUCT DESCRIPTION  | LIST PRICE<br>OPTION ADDS |
|-------------|--|---------------------------|
| NFPA 30     | 30-Second Delay Board "NFPA"   |                           |
| BOCA 15     | 15-Second Delay Board "BOCA"   | N/C                       |
| BOCA 30     | 30-Second Delay Board "BOCA"   |                           |
| OPTIONS AVA | ILABLE WITH RIM, SQUAREBOLT <sup>®</sup> EXITS:                                  |                           |
| D           | Delayed Exit Only or with Outside Trim Entry                                     | \$2,402.00                |
| DxS         | Delayed Exit Only or Outside Trim Entry with Bolt Monitor                        | \$2,763.00                |
| DxO         | Delayed Exit with Outside Trim Entry with DPS by Others                          | \$2,741.00                |
| DxOxS       | Delayed Exit with Outside Trim Entry with Bolt Monitor and DPS by Others         | \$3,102.00                |
| OPTIONS AVA | ILABLE WITH CONCEALED VERTICAL ROD EXITS:  |                           |
| D           | Delayed Exit Only or Outside Trim Entry  | \$2,402.00                |
| DxS         | Delayed Exit Only or Outside Trim Entry with Vertical Rod Monitor                | \$2,763.00                |
| DxO         | Delayed Exit with Outside Trim Entry with DPS by others                          | \$2,741.00                |
| DxOxS       | Delayed Exit with Outside Trim Entry with Vertical Rod Monitor and DPS by others | \$3,102.00                |
| OPTIONS AVA | ILABLE WITH MORTISE EXITS:   |                           |
| D           | Delayed Exit Only or Outside Trim Entry  | \$2,402.00                |
| DxO         | Delayed Exit with Outside Trim Entry with DPS by others                          | \$2,741.00                |
| D×SAFE      | Delayed Exit with Electric Trim Control Fail Safe                                | ¢7 F00 00                 |
| DxSECURE    | Delayed Exit with Electric Trim Control Fail Secure                              | \$3,508.00                |

**NOTES:** Suffix options required to product model number. See page 218 for power supplies and electrified accessories.

**When Ordering:** Specify finish. Specify cylinder ring/collar size where required.

### Cylinders



| MODEL#        | PRODUCT DESCRIPTION  | *ALL<br>FINISHES |
|---------------|--|------------------|
| RIM CYLINDERS | FOR 480F, 500F, 510F, 620F, 630F, 680F, 690F SERIES AND 121NL NIGHTLATCH TRIM: |                  |
| 1109          | Standard Cylinder 6-Pin  | \$104.00         |
| 1109          | Standard Cylinder 7-Pin  | \$106.00         |
| 1709          | CMK Cylinder 6-Pin   | \$120.00         |
| 1709          | CMK Cylinder 7-Pin   | \$122.00         |
| 1193          | Large Format Interchangeable Core Cylinder 6-Pin                               | \$187.00         |
| 1193          | Large Format Interchangeable Core Cylinder 7-Pin                               | \$189.00         |
| 5109          | Security Cylinder 6-Pin  | \$409.00         |
| 5109          | Security Cylinder 7-Pin  | \$413.00         |
| U5109         | High Security Cylinder 6-Pin   | \$547.00         |
| U5109         | High Security Cylinder 7-Pin   | \$551.00         |
| 5193          | Security Large Format Interchangeable Core Cylinder 6-Pin                      | \$506.00         |
| 5193          | Security Large Format Interchangeable Core Cylinder 7-Pin                      | \$510.00         |
| K300          | Yale® KeyMark® Cylinder 6- or 7-Pin  | \$131.00         |
| K840          | Yale KeyMark Large Format Interchangeable Core Cylinder 6-Pin or 7-Pin         | \$225.00         |
| K640          | Yale KeyMark Small Format Interchangeable Core Cylinder 6- or 7-Pin            | \$219.00         |
| A640          | Best® Keyway Small Format Interchangeable Core Cylinder 6- or 7-Pin            | \$177.00         |
| 2109          | Schlage® "C" Keyway Cylinder 6-Pin - 0-bitted or Keyed Random                  | \$104.00         |
| ORTISE CYLIN  | DERS FOR 650F, 660F, 670F, 680F SERIES TRIM & CYLINDER DOGGING:                |                  |
| 2153          | Standard Cylinder 6-Pin  | \$104.00         |
| 2153          | Standard Cylinder 7-Pin  | \$106.00         |
| 2196          | Large Format Interchangeable Core Cylinder 6-Pin                               | \$187.00         |
| 2197          | Large Format Interchangeable Core Cylinder 7-Pin                               | \$189.00         |
| 5153          | Security Cylinder 6-Pin  | \$409.00         |
| 5153          | Security Cylinder 7-Pin  | \$413.00         |
| U5153         | High Security Cylinder 6-Pin   | \$547.00         |
| U5153         | High Security Cylinder 7-Pin   | \$551.00         |
| 5196          | Security Large Format Interchangeable Core Cylinder 6-Pin                      | \$506.00         |
| 5197          | Security Large Format Interchangeable Core Cylinder 7-Pin                      | \$510.00         |
| K100          | Yale® KeyMark® Cylinder 6- or 7-Pin  | \$121.00         |
| K820          | Yale KeyMark Large Format Interchangeable Core Cylinder 6-Pin or 7-Pin         | \$225.00         |
| K620          | Yale KeyMark Small Format Interchangeable Core Cylinder 6-Pin or 7-Pin         | \$219.00         |
| A620          | Best® Keyway Small Format Interchangeable Core Cylinder 6- or 7-Pin            | \$177.00         |

**NOTE:** Cylinder rings/collars furnished at no charge when ordered with cylinder. Specify ring/collar size when ordering.

**When Ordering:** Specify finish. Specify cylinder ring/collar size where required.

<sup>\*</sup>Rim cylinders not available in 629 or 630 finishes.

### Cylinders



| MODEL#    | PRODUCT DESCRIPTION   | ADD TO<br>TRIM | ORDERED<br>SEPARATELY |  |  |
|-----------|---|----------------|-----------------------|--|--|
| COMPONENT | COMPONENT CYLINDERS FOR 540F SERIES TRIM:                         |                |                       |  |  |
| 1802      | Standard Cylinder 6-Pin   | STD            | \$90.00               |  |  |
| 1802A     | Standard Cylinder 7-Pin   | \$2.00         | \$92.00               |  |  |
| 5802      | Security Cylinder 6-Pin   | \$269.00       | \$359.00              |  |  |
| 5802A     | Security Cylinder 7-Pin   | \$273.00       | \$363.00              |  |  |
| 1210      | Large Format Interchangeable Core Only 6-Pin                      | \$83.00        | \$83.00               |  |  |
| 1220      | Large Format Interchangeable Core Only 7-Pin                      | \$85.00        | \$85.00               |  |  |
| 5210      | Security Large Format Interchangeable Core Only 6-Pin             | \$330.00       | \$330.00              |  |  |
| 5220      | Security Large Format Interchangeable Core Only 7-Pin             | \$334.00       | \$334.00              |  |  |
| K402      | Yale® KeyMark® Cylinder   | \$113.00       | \$113.00              |  |  |
| K800      | Yale® KeyMark® Large Format Interchangeable Core Only 6-or 7-Pin  | \$121.00       | \$121.00              |  |  |
| K600      | Yale® KeyMark® Small Format Interchangeable Core Only 6-or 7-Pin  | \$115.00       | \$115.00              |  |  |
| A600      | Best® Keyway Small Format Interchangeable Core Only 6-or 7-Pin    | \$73.00        | \$73.00               |  |  |
| 2802      | Schlage® "C" Keyway Cylinder 6-Pin - 0-bitted or Keyed Random     | \$0.00         | \$90.00               |  |  |
| 3804      | Other Manuf. Keyway Cylinder 6-Pin - Keyed Random, Specify Keyway | \$23.00        | \$113.00              |  |  |

Yale° KeyMark° and Security products are priced separately. The cylinders are not discounted the same as the trim.

### Miscellaneous

| MODEL#            | MODEL# PRODUCT DESCRIPTION                                   |          |  |
|-------------------|--|----------|--|
| LONG SPINDLE KIT: |  |          |  |
| 81-9500-1665-000  | 2" – 2-1/2" door thickness for 620F and 630F series trim     | \$54.00  |  |
| 81-9500-1635-000  | 2-1/2" – 3-1/2" door thickness for 620F and 630F series trim | \$113.00 |  |
| 81-9500-1636-000  | 3-1/2" – 4-1/2" door thickness for 620F and 630F series trim |          |  |

### Miscellaneous



| MODEL#      | MODEL # PRODUCT DESCRIPTION          |          |  |  |  |
|-------------|--------------------------------------|----------|--|--|--|
| CYLINDER DO | CYLINDER DOGGING KIT:                |          |  |  |  |
| 715-48      | Cylinder Dogging Kit (less cylinder) | \$242.00 |  |  |  |

| MODEL#          | PRODUCT DESCRIPTION | 605 606 611 612 613E 619<br>629 630 693 BSP WSP |  |  |
|-----------------|---------------------|---|--|--|
| DUMMY PUSH BAR: |                     |   |  |  |
| 720 DB          | Dummy Push Bar      | \$959.00  |  |  |

| MODEL#  | PRODUCT DESCRIPTION  | ORDERED W/<br>DEVICE ADD | ORDERED<br>SEPARATELY |
|---|--|--------------------------|-----------------------|
| TOUCH PAD COVERS: (INDICATE LENGTH, 36" OR 48") |  |                          |                       |
| 730 BN  | Black Nylon Finish   | \$102.00                 | \$198.00              |
| 730 SS  | Stainless Steel  | N/C                      | \$176.00              |
| 730 (FIN)                                       | Specify Finish   |                          | \$201.00!             |
| 730 LUM   | Lumi-Lite® Photoluminescence Powder Coat (Indicate "LUM" option with device) | \$594.00                 | \$731.00              |

| MODEL#       | PRODUCT DESCRIPTION                                    | ORDERED W/<br>DEVICE ADD | ORDERED<br>SEPARATELY |  |  |  |
|--------------|--|--------------------------|-----------------------|--|--|--|
| STRIKES (BLA | STRIKES (BLACK):                                       |                          |                       |  |  |  |
| 702          | Floor Strike (optional)                                |                          | ¢50.00                |  |  |  |
| 712          | Strike for Overlapping Astragal (optional for 7130)    |                          | \$50.00               |  |  |  |
| 718          | Open Back Strike (optional)                            | \$171.00                 | \$221.00              |  |  |  |
| 726          | Strike and Angle Bracket                               |                          | \$98.00               |  |  |  |
| 757F         | Rim Strike 7100(F), 7200M(F)                           |                          | \$92.00               |  |  |  |
| 757FWS       | Rim Strike for Windstorm Devices 7150(F)WS, 7250M(F)WS |                          | \$130.00              |  |  |  |
| 759          | Rim Strike, 7200                                       |                          | \$67.00               |  |  |  |
| 761          | Top Strike Recessed 7160(F)                            |                          | \$98.00               |  |  |  |
| 790          | Floor Strike   |                          | \$50.00               |  |  |  |
| 791          | Top Strike   |                          | \$98.00               |  |  |  |
| 793          | Rim Strike (optional)                                  |                          | \$81.00               |  |  |  |
| 794          | Bottom Flush Strike (optional)                         |                          | \$50.00               |  |  |  |
| 797          | Top Strike Bracket (SVR optional)                      |                          | \$7.00                |  |  |  |
| 798          | Mortise Strike   |                          | \$50.00               |  |  |  |
| 202          | Strike Box (not finished, optional)                    | \$2.00                   | \$2.00                |  |  |  |

When Ordering: Specify finish.

### Miscellaneous



| MODEL#                 | PRODUCT DESCRIPTION  | ALL<br>FINISHES |
|------------------------|--|-----------------|
| END CAP KITS AND MISC: |  |                 |
| ECK1                   | Flush End Cap Kit (81-9500-0620-FIN) No charge when ordered with device. | \$115.00        |
| ECK7                   | Standard End Cap Kit No charge when ordered with device.                 |                 |
| 60-7000-0815           | Schlage* cam and housing assembly  |                 |
| 1145VD                 | Tailpiece for 1109 cylinders to operate Von Duprin®                      | \$6.10          |

| MODEL#          | PRODUCT DESCRIPTION  | ALL<br>FINISHES |  |
|-----------------|--|-----------------|--|
| MORTISE LOCKS ( | LOCK BODY ONLY):   |                 |  |
| 35LF            | Mortise Lock Storeroom - Lever Trim (60-7030-0391 x Hand)      |                 |  |
| 35KF            | Mortise Lock Storeroom - Knob Trim (60-7030-0387 x Hand)       | \$855.00        |  |
| 35TF            | Mortise Lock Storeroom - Thumbpiece Trim                       |                 |  |
| 38LF            | Mortise Lock Classroom - Lever Trim (60-7030-0393 x Hand)      |                 |  |
| 38KF            | Mortise Lock Classroom - Knob Trim (60-7030-0389 x Hand)       |                 |  |
| 38TF            | Mortise Lock Classroom - Thumbpiece Trim 60-07030-0385 x Hand) |                 |  |

| PRODUCT#                                     | PRODUCT DESCRIPTION          | ALL<br>FINISHES |
|--|------------------------------|-----------------|
| EXTENSIONS FO                                | R 7000 SERIES VERTICAL RODS: |                 |
| 7010-2                                       | 2" Extension                 | \$104.00        |
| 7010-6                                       | 6" Extension                 | \$119.00        |
| 7010-12                                      | 12" Extension                | \$134.00        |
| 7010-24                                      | 24" Extension                | \$158.00        |
| <b>DOGGING KEY:</b> (size 5/16" - no finish) |                              |                 |
| DRILL JIG: (throw                            | w away - no finish)          |                 |

| PRODUCT#   | PRODUCT DESCRIPTION             | BLACK    |  |
|--|---------------------------------|----------|--|
| SHIM KITS TO CLEAR GLASS MOLDING:                  |                                 |          |  |
| 723  | 7100 Series Rim, Mortise & CVR  |          |  |
| 723NS  | 7200 Series Rim & CVR           | \$150.00 |  |
| 724  | 7110, 7170 Series SVR           |          |  |
| 724NS  | 7210 Series SVR                 | \$205.00 |  |
| 723WS  | 7150(F)WS Windstorm 6 Hurricane |          |  |
| 723NSWS  | 7250M(F)WS Windstorm            | \$223.00 |  |
| 724WS  | NS 7170(F)WS Windstorm          |          |  |
| ANTI-PRY:  |                                 |          |  |
| 725 7100 Rim and 7150 SquareBolt® Anti-pry Bracket |                                 | \$77.00  |  |

| PART#            | PRODUCT DESCRIPTION  | LIST PRICE |
|------------------|--|------------|
| 60-7000-9100-999 | Plastic Installation Template used for installation of all 7100 and 7200 Devices | \$4.80     |

When Ordering: Specify finish where required.

### Removable Mullions



| MODEL#      | PRODUCT DESCRIPTION  | 600        | 628 695    |  |  |
|-------------|--|------------|------------|--|--|
| REMOVABLE M | REMOVABLE MULLIONS:  |            |            |  |  |
| M200        | Steel Mullion - Panic Rated x 7'2"   | \$910.00   |            |  |  |
| M200F       | Steel Mullion – 3 Hour Fire Rated x 7'2"                                   | \$1,266.00 |            |  |  |
| M200F       | Steel Mullion – 3 Hour Fire Rated x 10'                                    | \$1,288.00 | _          |  |  |
| M200FWS     | Steel Mullion – 3 Hour Fire Rated, Windstorm Certified x 7'2"*             | \$1,738.00 |            |  |  |
| M200FWS     | Steel Mullion – 3 Hour Fire Rated, Windstorm Certified x 81*               | \$1,764.00 |            |  |  |
| M200SM      | 200SM Split Mullion - Steel Panic Rated x 8'                               |            |            |  |  |
| M300        | Aluminum Mullion - Specify 8' or 10' (For 9' specify 10' and cut in field) | _          | \$1,515.00 |  |  |
| KEYED REMOV | ABLE MULLIONS:   |            |            |  |  |
| KRM200      | Steel Mullion - Panic Rated x 7'2"   | \$1,513.00 |            |  |  |
| KRM200F     | Steel Mullion – 1-1/2 Hour Fire Rated x 7'2"                               | \$1,828.00 |            |  |  |
| KRM200F     | Steel Mullion – 1-1/2 Hour Fire Rated x 10'                                | \$1,851.00 | _          |  |  |
| KRM200FWS   | Steel Mullion – 3 Hour Fire Rated, Windstorm Certified x 7'2"              | \$2,269.00 |            |  |  |
| KRM200FWS   | Steel Mullion – 3 Hour Fire Rated, Windstorm Certified x 8'                | \$2,289.00 |            |  |  |
| KRM200SM    | Split Mullion - Steel Panic Rated x 8'                                     | \$1,706.00 |            |  |  |

 $<sup>\</sup>star$ For use with UL Listed door assemblies that comply to FEMA 361 and ICC 500.

#### NOTES:

Cylinders ordered separately, not included with KRM mullions.

Mullions longer than 8' must be ordered as fire rated option x 10' length. Fire rating is valid only up to 96".

| MODEL  | PRODUCT DESCRIPTION   | CYLINDER<br>LENGTH | COLLA    |          | ALL<br>FINISHES |
|--|---|--------------------|----------|----------|-----------------|
| MORTISE CYLINDERS FOR KRM SERIES: (CYLINDERS ARE NOT INCLUDED WITH MULLIONS, MUST BE ORDERED SEPARATELY) |   |                    |          |          |                 |
| 2153   | Standard Cylinder 6-Pin   | 1-1/8"             | 1765.312 | 1765.156 | \$104.00        |
| 2153   | Standard Cylinder 7-Pin   | 1-1/4"             | 1765.500 | 1765.250 | \$106.00        |
| 2196   | Large Format Interchangeable Core Cylinder 6-Pin                      | 1-1/2"             | 1765.750 | 1765.500 | \$187.00        |
| 2197   | Large Format Interchangeable Core Cylinder 7-Pin                      | 1-11/16"           | 1765.844 | 1765.719 | \$189.00        |
| 5153   | Security Cylinder 6-Pin   | 1-1/8"             | 1765.312 | 1765.156 | \$409.00        |
| 5153   | Security Cylinder 7-Pin   | 1-1/4"             | 1765.500 | 1765.250 | \$413.00        |
| 5196   | Security Large Format Interchangeable Core Cylinder 6-Pin             | 1-1/2"             | 1765.750 | 1765.500 | \$506.00        |
| 5197   | Security Large Format Interchangeable Core Cylinder 7-Pin             | 1-11/16"           | 1765.844 | 1765.719 | \$510.00        |
| K100   | Yale® KeyMark® Cylinder 6- or 7-Pin                                   | 1-1/8"             | 1765.312 | 1765.156 | 6101.00         |
| K100   | Yale° KeyMark° Cylinder 6- or 7-Pin                                   | 1-1/4"             | 1765.500 | 1765.250 | \$121.00        |
| K100   | Yale° KeyMark° Cylinder 6- or 7-Pin                                   | 1-1/2"             | 1765.750 | 1765.500 | \$257.00        |
| K820   | Yale® KeyMark® Large Format Interchangeable Core Cylinder 6-Pin       | 1-1/2"             | 1765.750 | 1765.500 | 6225.00         |
| K820   | Yale® KeyMark® Large Format Interchangeable Core Cylinder 7-Pin       | 1-11/16"           | 1765.844 | 1765.719 | \$225.00        |
| K620   | Yale® KeyMark® Small Format Interchangeable Core Cylinder 6-Pin       | 1-1/4"             | 1765.500 | 1765.250 |                 |
| K620   | Yale® KeyMark® Small Format Interchangeable Core Cylinder 6- or 7-Pin | 1-3-8"             | 1765.563 | 1765.500 | \$219.00        |
| A620   | Best® Keyway Small Format Interchangeable Core Cylinder 6-Pin         | 1-1/4"             | 1765.500 | 1765.250 | 6177.00         |
| A620   | Best® Keyway Small Format Interchangeable Core Cylinder 6- or 7-Pin   | 1-3-8"             | 1765.563 | 1765.500 | \$177.00        |
| 2553*  | Schlage® "C" Keyway Cylinder 6-Pin - 0-bitted or Keyed Random         | 1-1/8"             | 1765.312 | 1765.156 | \$104.00        |

**NOTE:** Cylinder collars are furnished at no charge when ordered with cylinder. Specify collar size when ordering. \*2553 only available in 606, 612, 613 and 626 finishes.

### Parts And Accessories



| MODEL/PART#  | PRODUCT DESCRIPTION                         | LIST PRICE |
|--------------|---|------------|
| M102S        | Mullion Stabilizer Kit (for M300)           | \$121.00   |
| M203         | Door Frame Spacer Block                     | \$40.00    |
| M204         | Door Frame Angle Bracket                    | \$68.00    |
| 60-7000-0750 | Locking Mechanism for KRM200(F)             | \$652.00   |
| 60-7000-0752 | Locking Mechanism for KRM200FWS             | \$681.00   |
| 60-7000-0755 | Top Retainer Pack for KRM200(F)             | \$284.00   |
| 60-7000-0757 | Top Retainer Pack for KRM200FWS             | 6707.00    |
| 60-7000-0758 | Top Retainer Pack for M200FWS x 7' or 8'    | \$303.00   |
| 60-7000-0759 | Top Retainer Pack for M200(F) x 7' or 8'    | \$284.00   |
| 60-7000-0760 | Bottom Retainer Pack for KRM200(F)          | \$189.00   |
| 60-7000-0761 | Bottom Retainer Pack for KRM200FWS          | 6707.00    |
| 60-7000-0762 | Bottom Retainer Pack for M200FWS x 7' or 8' | \$303.00   |
| 60-7000-0763 | Bottom Retainer Pack for M200(F) x 7' or 8' | \$189.00   |

### 6000 Series Exit Devices



**VARIATIONS:** Exit Devices and Trims are priced separately. In order to determine the full list price of a 6000 Series Exit Device with trim, it is necessary to add the list price of the device model number and the list price of the trim model number.

**STANDARD FINISHES:** Exit devices will have an anodized aluminum rail assembly in a complimentary finish. Touchpad scalp and exit device head cover are available in the following finishes.

| ANSI/BHMA CODE                                       | FINISH DESCRIPTION                    |  |
|--|---------------------------------------|--|
| BRASS:   |                                       |  |
| 605 Bright Brass, Clear Coated (Trim Only)           |                                       |  |
| 606  | Satin Brass, Clear Coated (Trim Only) |  |
| BRONZE: 613E Dark Oxidized Satin Bronze - equivalent |                                       |  |

| ANSI/BHMA CODE FINISH I |                             | FINISH DESCRIPTION      |  |
|-------------------------|-----------------------------|-------------------------|--|
|                         | STAINLESS STEEL:            |                         |  |
|                         | 629 Bright Stainless Steel  |                         |  |
|                         | 630                         | Satin Stainless Steel   |  |
|                         | PAINTED:                    |                         |  |
|                         | BSP Black Suede Powder Coat |                         |  |
|                         | WSP                         | White Suede Powder Coat |  |

**CYLINDERS:** Standard 6-Pin cylinders included with 540F Series Rose Trim only. All other keyed trim priced less cylinder, the list price of the cylinder must be added if cylinders are required. Specify cylinder and cylinder collar with collar size.

| PRODUCT OPTIONS  | ADD      |
|--|----------|
| DESIGNER LEVER: (HA)   | \$341.00 |
| <b>DUST GUARD:</b> Prefix "D" to model number (refer to Cylinders/Keys catalog for available cylinders)  | \$69.00  |
| DOOR WIDTH:  |          |
| 30"-36" Door Width (Suffix <b>-36</b> )  | STD      |
| 36"-48" Door Width (Suffix <b>-48</b> )  | \$70.00  |
| Door thickness: Doors over 2-1/4"  | \$61.00  |
| SLEEVE NUTS: Factory orders only for exact quantity  |          |
| SN-104 (For interlock bracket on fire-rated mullions)  | \$4.00   |
| SN-134 (4 Pack)  | \$9.20   |
| TORX* SECURITY HEAD SCREWS: Standard size only   |          |
| Rim Exit Device  | \$54.00  |
| UL Rim Exit Device   | \$54.00  |
| Surface Vertical Rod Exit Device (SVR)   | \$141.00 |
| Concealed Vertical Rod Exit Device (CVR)   | \$54.00  |
| Mortise Exit Device  | \$98.00  |
| 630F, 660F, 670F Series Trim   | \$7.00   |
| 121NL, 350F, 540F, 620F, 650F, 680F, 690F Series Trim  | N/A      |
| ABRASIVE COATING: On Touchbar Pad (ABCI)   | \$108.00 |
| KNURLING:  |          |
| On Touch Pad, available in all finishes (KNI)  | \$208.00 |
| For outside trim (KNO)   | \$109.00 |
| <b>MICROSHIELD*:</b> Antimicrobial coating. Suffix <b>YMS</b> to model number for each exit device or trim that the coating will be applied. Coating applied to exit device touchpad & cover only. | \$113.00 |
| <b>REFLECTION LEVERS:</b> The following levers are no longer available in 629 and 630 finishes, TT, TU, TV, TW, TX, TY, UW, UX, TZ, TG, TJ, TK, TO, TE, TI and TD.                                 | _        |

### How To Order



| 6 | Х  | Х  | XED   | Suffix  | Size  | Design                                 | Trim                 | Finish          | Other Info.   |
|---|--|--|---|---|---|--|----------------------|-----------------|---|
|   | Second Digit:  "1" Standard device, 4-1/2" (114mm) or wider door stile.  "2" Narrow stile door or narrow escutcheon trim (500F, 510F Series) | Third Digit:  "O" Rim Device, Pullman Latch  "1" SVR Device up to 8' (Narrow Stile Only)  "2" CVR Device, Metal Doors up to 8'  "3" Mortise Device  "5" SquareBolt*, Rim Security  "6" CVR Device over 8', wood door or LBR  "7" SVR Device over 8' or LBR (Wide Stile Only) | Fourth Digit: "O" Standard "S" Cylinder Dogging (Not with suffix "F") | Mechanical Feature "F" - Fire Exit Device "LBR" - Less Bottom Rod (Note 2) "K5" - Mortise Device, EO or Entry by Key with/ without Rigid Knob. "K8" - Mortise Device, Entry by Knob "L5" - Mortise Device, Entry by Key with/ without Rigid Lever. (Note 1) "L8" - Mortise Device, Entry by Lever "T5" - Mortise Device with Thumbpiece Trim "T8" - Mortise Device with Thumbpiece Trim "2" - Double Cylinder Device (Note 3)  ELECTRICAL FEATURE "-A" - Alarm Kit "A-ALR" - Alarm Kit (less cylinder) with red screen printed touchpad "-B" - Bar Monitor or Signaling "-O" - Outside Trim Monitor or Signaling "-S" - Bolt Status Monitor or Signaling "-S" - Bolt Status Monitor or Signaling "-Safe" - Mortise Device Trim Control (Lever Only) "-Secure" - Mortise Device Trim Control (Lever Only) "-P" - Electric Latch Retraction | Size:  DOW = Door Opening Width)  "24" - 24" DOW  "36" - 30" to 36" DOW  "42" - 36"-42" DOW  "48" - 42" to 48" DOW  Door Height: -7 = 7' standard -8 = 8' (2.44m) -9 = 9' (2.74m) -10 = 10' (3.05m) | Trim Design<br>(Lever or<br>knob only) | Trim Model<br>Number | See Page<br>141 | Other Information:  Door Hand RHR or LHR  Door Thickness Over 1-3/4" (45mm)  Fastener Options  TORX* Security Screws SNB (wood, composite, or unreinforced metal doors)  Specialty Cylinders & components |

#### **NOTES:**

- Required for electrical feature, Suffix "-SAFE" or "-SECURE".
   LBR available on 6160ED(F90) and 6170ED(F90) devices only.
   For double cylinder devices, suffix "-2" after fourth digit.
   Maximum opening size 8'0" x 8'0".
   Contact Ceco, Curries\* or Fleming for detailed frame/door requirements and limitations.

| MAX. OPENING                            | DOOR TYPE     | FIRE RATING    | MODEL NO. | STYLE  | STRIKE  |  |  |
|---|---------------|----------------|-----------|--------|---------|--|--|
| SURFACE VERTICAL ROD (2 point latch):   |               |                |           |        |         |  |  |
| 4' x 10'                                | Alum/Metal    | None           | 6210      | Narrow | Surface |  |  |
| 4' x 10'                                | Metal or Wood | None           | 6170      | Wide   | Surface |  |  |
| 8' x 10'                                | Metal or Wood | 1-1/2 Hour "B" | 6170F     | Wide   | Surface |  |  |
| CONCEALED VERTICAL ROD (2 point latch): |               |                |           |        |         |  |  |
| 4' x 10'                                | Metal or Wood | None           | 6160      | Wide   | Mortise |  |  |
| 8' x 10'                                | Metal or Wood | 1-1/2 Hour "B" | 6160F     | Wide   | Mortise |  |  |
| 4' x 10'                                | Alum/Metal    | None           | 6220      | Narrow | Surface |  |  |

NOTE:

Height must be specified when ordering Vertical Rod Exit Devices. **"-7"** Openings up to 7' - Standard on 6170ED(F), 6210, 6170ED SVR.

**<sup>&</sup>quot;-8"** Openings 7' to 8' - Optional on SVR. Std on 6160(F)ED, 6220, 6160ED.

**<sup>&</sup>quot;-9"** Openings 8' to 9' - Optional on 6170ED (F90), 6160ED (F90) CVR only. **"-10"** Openings 9' to 10' - Optional on 6170ED (F90), 6160ED (F90) CVR only.

### Mechanical Options



| OPTION                     | DESCRIPTION   | LIST PRICE<br>ADD |
|----------------------------|---|-------------------|
| BPL                        | Bottom Pullman Latch. Suffix <b>BPL</b> to 6210 & 6220 Panic Rated surface vertical rod exits.  | \$45.00           |
| LBR                        | Less Bottom Rod. Suffix <b>LBR</b> to 6160 & 6170 series only.  | \$0.00            |
| YMS                        | MicroShield® antimicrobial coating. Suffix <b>YMS</b> to model number for each exit device or trim that the coating will be applied.    | \$113.00          |
| Cylinder Dogging           | Inside cylinder dogging for Panic Rated Exits only. Change fourth digit of model number from <b>"0"</b> to <b>"5"</b> . (Less cylinder) | \$131.00          |
| Door Height over 8' to 10' | See catalog   | \$148.00          |

### 6100ED Series Exit Devices

| MODEL#           | PRODUCT DESCRIPTION         | 613E 629 630 BSP WSP |
|------------------|-----------------------------|----------------------|
| RIM:             |                             |                      |
| 6100ED           | Panic Rated                 | \$1,310.00           |
| 6100-2ED^        | Panic Rated Double Cylinder | \$1,524.00           |
| 6100FED          | Fire Rated                  | \$1,549.00           |
| 6100F-2ED^       | Fire Rated Double Cylinder  | \$1,763.00           |
| SQUAREBOLT°:     |                             |                      |
| 6150ED           | Panic Rated                 | \$1,393.00           |
| 6150-2ED^        | Panic Rated Double Cylinder | \$1,607.00           |
| 6150FED          | Fire Rated                  | \$1,632.00           |
| 6150F-2ED^       | Fire Rated Double Cylinder  | \$1,846.00           |
| SURFACE VERTICAL | ROD:                        |                      |
| 6170ED           | Panic Rated                 | \$1,699.00           |
| 6170FED          | Fire Rated                  | \$1,938.00           |
| CONCEALED VERTIC | CAL ROD:                    |                      |
| 6160ED           | Panic Rated                 | \$1,791.00           |
| 6160FED          | Fire Rated                  | \$2,030.00           |

<sup>\*</sup>Not approved for LBR

<sup>^</sup>Handed unit, handing must be specified

#### Trim

## For 6100ED Series Rim, Squarebolt®, SVR, CVR Exits (All Trims Priced Less Cylinder)



| MODEL# | PRODUCT DESCRIPTION | All Finishes |  |
|--------|---------------------|--------------|--|
| *121NL | Nightlatch Trim     | \$81.00      |  |

Not recommended for VR exit devices. See page 153 for cylinder options.

### Rose Trims

For 6100ED Series Rim, Squarebolt®, SVR, CVR Exits (Standard Cylinders Included)

| MODEL# | PRODUCT DESCRIPTION                         | 605 606 613E<br>626 BSP WSP |  |
|--------|---|-----------------------------|--|
| 541F   | AU-MO-PB Key-In-Lever – Nightlatch          | \$650.00                    |  |
| 546F   | 546F AU-MO-PB Key-In-Lever – Classroom      |                             |  |
| 548F   | AU-MO-PB Active Lever – Dummy Free Wheeling | ¢E/0.00                     |  |
| 549F   | AU-MO-PB Rigid Lever – Dummy Rigid          | \$560.00                    |  |

Heavy-duty 600F Trim required for 6160 CVR Series escutcheon applications. 540F Rose Trim available.

| TRIM OPTION PREFIXES |  |     |        |  |
|----------------------|--|-----|--------|--|
| B-                   | Prefix for SFIC core prep Key-In-Lever Trim<br>Available with AU, MO, and PB levers.         |     | \$0.00 |  |
| M-                   | Prefix for Medeco®/ASSA® IC Core Prep Key-In-Lever Trim<br>Available with AU levers.         | 100 | \$0.00 |  |
| S-                   | Prefix for Schlage® cylinder prep Key-In-Lever Trim<br>Available with AU, MO, and PB levers. | ADD | \$0.00 |  |
| SI-                  | Prefix for Schlage® IC Core Prep Key-In-Lever Trim.<br>Available with AU, MO, and PB levers. |     |        |  |

**NOTE:** See Page 153 for other cylinder options.

## Heavy-Duty Escutcheon Trims For 6100ED Series Rim, Squarebolt®, SVR, CVR Exits (All Trims Priced Less Cylinder)



| MODEL# | PRODUCT DESCRIPTION                    | 630      |
|--------|--|----------|
| 420F   | Blank Escutcheon Plate                 | 6204.00  |
| 421F   | Escutcheon x Cylinder                  | \$294.00 |
| 426F   | Lever x Escutcheon x Cylinder AU-MO-PB | \$398.00 |
| 427F   | Lever x Escutcheon x Cylinder AU-MO-PB |          |
| 428F   | Lever x Escutcheon AU-MO-PB            |          |
| 429F   | Lever x Escutcheon AU-MO-PB            |          |

**NOTE:** Cylinder reference indicates function only, all trims are **less cylinder**.

Cylinder rings/collars not furnished with trims ordered less cylinders.

All 420F series and 440F series trims are discounted the same as the 2100 exit.

| MODEL# | PRODUCT DESCRIPTION  | 605 606 613E<br>629¹ 630¹ BSP WSP |
|--------|--|-----------------------------------|
| 626F   | Lever x Escutcheon x Cylinder<br>AR-AU-CR-JN-MO-PB-PN-VI-HA* |                                   |
| 627F   | Lever x Escutcheon x Cylinder<br>AR-AU-CR-JN-MO-PB-PN-VI-HA* | \$713.00                          |
| 628F   | Lever x Escutcheon<br>AR-AU-CR-JN-MO-PB-PN-VI-HA*            |                                   |
| 629F   | Lever x Escutcheon<br>AR-AU-CR-JN-MO-PB-PN-VI-HA*            |                                   |
| 632F   | Pull x Escutcheon x Cylinder                                 | \$494.00                          |
| 633F   | Pull x T.P. x Escutcheon x Cylinder                          | \$619.00                          |
| 634F   | Pull x Escutcheon  | \$494.00                          |
| 635F   | Pull x T.P. x Escutcheon                                     | \$619.00                          |

<sup>\*</sup>See the Variations page for HA price add.

| MODEL#           | PRODUCT DESCRIPTION                       | 626      |  |
|------------------|---|----------|--|
| ROSE TRIMS: (Sta | ROSE TRIMS: (Standard Cylinders Included) |          |  |
| 441F             | AU-MO-PB Key-In-Lever                     | \$241.00 |  |
| 446F             | AU-MO-PB Key-In-Lever                     | \$241.00 |  |
| 448F             | AU-MO-PB Active Lever                     | \$199.00 |  |
| 449F             | AU-MO-PB Rigid Lever                      |          |  |

NOTE: All 420F series and 440F series trims are discounted the same as the 2100 exit.

#### WITH REFLECTIONS® LEVER DESIGNS:

| MODEL# | PRODUCT DESCRIPTION           | 605 606 613E<br>629¹ 630¹ BSP WSP |
|--------|-------------------------------|-----------------------------------|
| 626F   | Lever x Escutcheon x Cylinder |                                   |
| 627F   | Lever x Escutcheon x Cylinder | \$713.00                          |
| 628F   | Lever x Escutcheon            | \$715.00                          |
| 629F   | Lever x Escutcheon            |                                   |

<sup>1.</sup> Escutcheon is plated to simulate Stainless Steel.

**NOTE:** Cylinder reference indicates function only, all trims are less cylinder. See Page 153 for cylinders if required. See page 169 for 420F and 440F trim pricing.

When Ordering: Specify design, hand and finish.

# Heavy-Duty Electrified Trim For 6100ED Series Rim, Squarebolt®, SVR Exits (All Trims Priced Less Cylinder)



| MODEL# | PRODUCT DESCRIPTION  | 605 606 613E<br>629¹ 630¹ BSP WSP |
|--------|--|-----------------------------------|
| 690F   | Lever x Escutcheon x Cylinder x Fail Safe<br>AR-AU-CR-JN-MO-PB-PN-VI-HA*   | 61 / 71 00                        |
| 691F   | Lever x Escutcheon x Cylinder x Fail Secure<br>AR-AU-CR-JN-MO-PB-PN-VI-HA* | \$1,671.00                        |
| SM     | SPDT Lock and Unlock Monitor Switch  | \$431.00                          |
| EX     | Trim Gasket for Exterior Applications                                      | \$43.00                           |

<sup>\*</sup>See the Variations page for HA price add.

#### WITH REFLECTIONS® LEVER DESIGNS:

| MODEL# | PRODUCT DESCRIPTION                         | 605 606 613E 629¹ 630¹ BSP WSP |
|--------|---|--------------------------------|
| 690F   | Lever x Escutcheon x Cylinder x Fail Safe   | \$1,671.00                     |
| 691F   | Lever x Escutcheon x Cylinder x Fail Secure |                                |

<sup>1.</sup> Escutcheon is plated to simulate Stainless Steel. See the Variations page for details.

**NOTE:** Cylinder reference indicates function only, all trims are **less cylinder**.

See Page 153 for cylinders if required.

NOTE: Heavy-duty 600F Trim required for 6160ED CVR Series escutcheon applications. 540F Rose Trim available.

690F and 691F trims are not for use on the 7160 CVR Device.

## 6130ED Series Mortise Exit Devices



| MODEL#    | PRODUCT DESCRIPTION         | 613E 629 630 BSP WSP |
|-----------|-----------------------------|----------------------|
| MORTISE:  |                             |                      |
| 6130ED    | Panic Rated                 | \$1,698.00           |
| 6130-2ED  | Panic Rated Double Cylinder | \$1,912.00           |
| 6130FED   | Fire Rated                  | \$1,937.00           |
| 6130F-2ED | Fire Rated Double Cylinder  | \$2,151.00           |

## Heavy-Duty Escutcheon Trims For 6130ED Series Mortise Exit Devices (All Trims Priced Less Cylinder)



| MODEL# | PRODUCT DESCRIPTION   | 605 606 613E 629¹ 630¹ BSP WSP |
|--------|---|--------------------------------|
| 634F   | Pull x Escutcheon – Dummy   | \$494.00                       |
| 651F   | Escutcheon x Cylinder – Nightlatch  | \$494.00                       |
| 656F   | Lever x Escutcheon x Cylinder — Nightlatch<br>AR-AU-CR-JN-MO-PB-PN-VI-HA* | \$713.00                       |
| 658F   | Lever x Escutcheon – Dummy<br>AR-AU-CR-JN-MO-PB-PN-VI-HA*                 |                                |
| 662F   | Pull x Escutcheon x Cylinder – Nightlatch                                 | \$494.00                       |
| 673F   | Pull x T.P. x Escutcheon x Cylinder – Classroom/Storeroom                 | \$619.00                       |
| 675F   | Pull x T.P. x Escutcheon – Dummy/T-Piece                                  |                                |

<sup>\*</sup>See the Variations page for HA price add.

#### WITH REFLECTIONS® LEVER DESIGNS:

| MODEL# | PRODUCT DESCRIPTION                        | 605 606 613E 629¹ 630¹ BSP WSP |
|--------|--|--------------------------------|
| 656F   | Lever x Escutcheon x Cylinder – Nightlatch | - \$713.00                     |
| 658F   | Lever x Escutcheon – Dummy Trim            |                                |

<sup>1.</sup> Escutcheon is plated to simulate Stainless Steel. See the Variations page for details.

**NOTE:** Cylinder reference indicates function only, all trims are **less cylinder**.

Cylinder rings/collars not furnished with trim if ordered less cylinder.

See Page 153 for cylinders are required.

## 6200 Series Narrow Stile Exit Devices



| MODEL#          | PRODUCT DESCRIPTION | 613E 629 630 BSP WSP |
|-----------------|---------------------|----------------------|
| PANIC EXIT DEVI | CES:                |                      |
| 6200            | Rim Panic Rated     | \$1,605.00           |
| 6250            | SquareBolt® Panic   | \$1,688.00           |
| 6210            | SVR Panic Rated     | \$1,930.00           |
| 6220            | CVR Panic Rated     | \$1,966.00           |

### Trim

For 6200 Series Rim, Squarebolt®, SVR, CVR Exits (All Trims Priced Less Cylinder)

| MODEL# | PRODUCT DESCRIPTION | All Finishes |
|--------|---------------------|--------------|
| *121NL | Nightlatch Trim     | \$81.00      |

Not recommended for VR exit devices. See page 153 for cylinder options.

## Standard Duty Offset Pull Trims For 6200 Series Rim, Squarebolt®, SVR, CVR Exits (All Trims Priced Less Cylinder)



| MODEL# | PRODUCT DESCRIPTION                     | 605 606 613E 629 630 BSP WSP |
|--------|---|------------------------------|
| 480F   | Offset Pull x Escutcheon (7-1/4")       |                              |
| 481F   | Offset Pull x Escutcheon x Cyl (7-1/4") | \$623.00                     |
| 482F   | Offset Pull x Escutcheon (9")           |                              |
| 483F   | Offset Pull x Esc x Cyl (9")            |                              |

## Narrow Escutcheon Trims For 6200 Series Rim, Squarebolt®, SVR, CVR Exits (All Trims Priced Less Cylinder)

| MODEL# | PRODUCT DESCRIPTION  | 605 606 611 612 613E<br>619 626 629 630 693 BSP WSP |
|--------|--|---|
| 500F   | Blank Escutcheon   | \$323.00  |
| 501F   | Escutcheon x Cylinder  | \$525.00  |
| 503F   | Thumbturn x Escutcheon x Cylinder                            | \$634.00  |
| 506F   | Lever x Escutcheon x Cylinder<br>AR-AU-CR-JN-MO-PB-PN-VI-HA* | \$837.00  |
| 507F   | Thumbturn x Escutcheon                                       | \$634.00  |
| 508F   | Lever x Escutcheon<br>AR-AU-CR-JN-MO-PB-PN-VI-HA*            | \$837.00  |
| 509F   | Lever x Escutcheon AR-AU-CR-JN-MO-PB-PN-VI-HA*               | \$651.00  |
| 512F   | Pull x Escutcheon x Cylinder                                 | \$372.00  |
| 513F   | Pull x Escutcheon x Thumbturn x Cylinder                     | \$778.00  |
| 514F   | Pull x Escutcheon  | \$372.00  |
| 517F   | Pull x Escutcheon x Thumbturn                                | \$778.00  |
| 518F   | Pull x Escutcheon x Thumbpiece x Cylinder                    | \$734.00  |
| 519F   | Pull x Escutcheon x Thumbpiece                               | \$154.00  |

<sup>\*</sup>See the Variations page for HA price add.

#### WITH REFLECTIONS® LEVER DESIGNS:

| MODEL# | PRODUCT DESCRIPTION           | 605 606 613E 629¹ 630¹ |
|--------|-------------------------------|------------------------|
| 506F   | Lever x Escutcheon x Cylinder |                        |
| 508F   | Lever x Escutcheon            | \$837.00               |
| 509F   | Lever x Escutcheon            |                        |

**NOTE:** Cylinder reference indicates function only, all trims are **less cylinder**.

Cylinder rings/collars not furnished with trims ordered less cylinders.

See Page 153 for cylinders if required.

When Ordering: Specify design and finish.

<sup>1.</sup> See the Variations page for details.

## 6000 Series Electrified Exit Devices



#### **ELECTRIFIED OPTIONS CHART:**

| MODEL#    | EXIT DEVICE DESCRIPTION         | Α | A-ALR | В | D | 0 | Р | S | SAFE | SECURE |
|-----------|---------------------------------|---|-------|---|---|---|---|---|------|--------|
| 6100(F)ED | Rim Exit Device (Wide)          | X | X     | X |   | X | X | X |      |        |
| 6130(F)ED | Mortise Exit Device (Wide)      | × |       | × |   | X | X | X | ×    | Х      |
| 6150(F)ED | Rim SquareBolt® Device (Wide)   | × |       | × |   | X | X | X |      |        |
| 6160(F)ED | Concealed Vertical Rod (Wide)   | X |       | X |   | X | X | X |      |        |
| 6170(F)ED | Surface Vertical Rod (Wide)     | X |       | X |   | X | X | X |      |        |
| 6200      | Rim Exit Device (Narrow)        | × |       | × |   |   | X | X |      |        |
| 6210      | Surface Vertical Rod (Narrow)   | × |       | × |   |   | X | Х |      |        |
| 6220      | Concealed Vertical Rod (Narrow) | Х |       | Х |   |   | X | Х |      |        |
| 6250      | Rim SquareBolt® Device (Narrow) | × |       | × |   |   | X | X |      |        |

#### **ELECTRIFIED OPTIONS:**

| OPTION             | DESCRIPTION  | LIST PRICE ADD          |  |
|--------------------|--|-------------------------|--|
| А                  | Alarm Kit (less cylinder)  | \$1,078.00              |  |
| A-ALR <sup>1</sup> | Alarm Kit (less cylinder) with red screen printed touchpad – only 36" length devices | \$1,078.00              |  |
| В                  | Touchbar Monitoring or Signaling REX   | \$339.00                |  |
| D                  | Delayed Egress   | Currently Not Available |  |
| 0                  | Trim Monitoring or Signaling   | \$339.00                |  |
| Р                  | Latch Retraction   | \$1,228.00              |  |
| S                  | Latchbolt Status Monitoring or Signaling   | \$361.00                |  |
| SAFE               | SAFE Mortise Device Lock with Outside Trim Control (Fail Unlock) – Lever Trims Only  |                         |  |
| SECURE             | Mortise Device Lock with Outside Trim Control (Fail Lock) – Lever Trims Only         | \$1,106.00              |  |

<sup>1</sup> Only available with 6100ED and ED(F) in 36" and in BSP black finish. Order options: 6100ED-A-ALR  $\times$  36"  $\times$  BSP or 6100EDF-A-ALR  $\times$  36"  $\times$  BSP

NOTE: Latchbolt status monitor required for 6170ED and 6210 series surface vertical rod exit devices with alarms. Example:  $6170EDAS \times Door Width \times Door Height \times RHR \times 630$ 

#### **ALARM KITS:**

| MODEL#  | PRODUCT DESCRIPTION       | LIST PRICE |
|---------|---------------------------|------------|
| 6116-36 | Alarm Kit (Less cylinder) |            |
| 6116-48 | Alarm Kit (Less cylinder) | \$1,078.00 |
| 6216-36 | Alarm Kit (Less cylinder) |            |

**NOTE:** The 6116 alarm kit cannot be retrofitted in the field to the 6170(F) or 6210 surface vertical rod exit devices. This option is available as a factory order only.

**When Ordering:** Specify design and finish. Specify cylinder ring/collar size where required.

## Cylinders



| MODEL#        | PRODUCT DESCRIPTION  | *ALL<br>FINISHES |
|---------------|--|------------------|
| RIM CYLINDERS | FOR 480F, 500F, 620F, 630F, 680F, 690F SERIES AND 121NL NIGHTLATCH TRIM: |                  |
| 1109          | Standard Cylinder 6-Pin  | \$104.00         |
| 1109          | Standard Cylinder 7-Pin  | \$106.00         |
| 1709          | CMK Cylinder 6-Pin   | \$120.00         |
| 1709          | CMK Cylinder 7-Pin   | \$122.00         |
| 1193          | Large Format Interchangeable Core Cylinder 6-Pin                         | \$187.00         |
| 1193          | Large Format Interchangeable Core Cylinder 7-Pin                         | \$189.00         |
| 5109          | Security Cylinder 6-Pin  | \$409.00         |
| 5109          | Security Cylinder 7-Pin  | \$413.00         |
| U5109         | High Security Cylinder 6-Pin   | \$547.00         |
| U5109         | High Security Cylinder 7-Pin   | \$551.00         |
| 5193          | Security Large Format Interchangeable Core Cylinder 6-Pin                | \$506.00         |
| 5193          | Security Large Format Interchangeable Core Cylinder 7-Pin                | \$510.00         |
| K300          | Yale® KeyMark® Cylinder 6- or 7-Pin                                      | \$131.00         |
| K840          | Yale KeyMark Large Format Interchangeable Core Cylinder 6-Pin or 7-Pin   | \$225.00         |
| K640          | Yale KeyMark Small Format Interchangeable Core Cylinder 6- or 7-Pin      | \$219.00         |
| A640          | Best® Keyway Small Format Interchangeable Core Cylinder 6- or 7-Pin      | \$177.00         |
| 2109          | Schlage® "C" Keyway Cylinder 6-Pin - 0-bitted or Keyed Random            | \$104.00         |
| ORTISE CYLIN  | DERS FOR 650F, 660F, 670F, 680F SERIES TRIM & CYLINDER DOGGING:          |                  |
| 2153          | Standard Cylinder 6-Pin  | \$104.00         |
| 2153          | Standard Cylinder 7-Pin  | \$106.00         |
| 2196          | Large Format Interchangeable Core Cylinder 6-Pin                         | \$187.00         |
| 2197          | Large Format Interchangeable Core Cylinder 7-Pin                         | \$189.00         |
| 5153          | Security Cylinder 6-Pin  | \$409.00         |
| 5153          | Security Cylinder 7-Pin  | \$413.00         |
| U5153         | High Security Cylinder 6-Pin   | \$547.00         |
| U5153         | High Security Cylinder 7-Pin   | \$551.00         |
| 5196          | Security Large Format Interchangeable Core Cylinder 6-Pin                | \$506.00         |
| 5197          | Security Large Format Interchangeable Core Cylinder 7-Pin                | \$510.00         |
| K100          | Yale® KeyMark® Cylinder 6- or 7-Pin                                      | \$121.00         |
| K820          | Yale KeyMark Large Format Interchangeable Core Cylinder 6-Pin or 7-Pin   | \$225.00         |
| K620          | Yale KeyMark Small Format Interchangeable Core Cylinder 6-Pin or 7-Pin   | \$219.00         |
| A620          | Best® Keyway Small Format Interchangeable Core Cylinder 6- or 7-Pin      | \$177.00         |

**NOTE:** Cylinder rings/collars furnished at no charge when ordered with cylinder. Specify ring/collar size when ordering.

**When Ordering:** Specify finish. Specify cylinder ring/collar size where required.

<sup>\*</sup>Rim cylinders not available in 629 or 630 finishes.

## Cylinders



| MODEL#    | PRODUCT DESCRIPTION   | ADD TO<br>TRIM | ORDERED<br>SEPARATELY |
|-----------|---|----------------|-----------------------|
| COMPONENT | CYLINDERS FOR 540F SERIES TRIM:                                   |                |                       |
| 1802      | Standard Cylinder 6-Pin   | STD            | \$90.00               |
| 1802A     | Standard Cylinder 7-Pin   | \$2.00         | \$92.00               |
| 5802      | Security Cylinder 6-Pin   | \$269.00       | \$359.00              |
| 5802A     | Security Cylinder 7-Pin   | \$273.00       | \$363.00              |
| 1210      | Large Format Interchangeable Core Only 6-Pin                      | \$83.00        | \$83.00               |
| 1220      | Large Format Interchangeable Core Only 7-Pin                      | \$85.00        | \$85.00               |
| 5210      | Security Large Format Interchangeable Core Only 6-Pin             | \$330.00       | \$330.00              |
| 5220      | Security Large Format Interchangeable Core Only 7-Pin             | \$334.00       | \$334.00              |
| K402      | Yale® KeyMark® Cylinder   | \$113.00       | \$113.00              |
| K800      | Yale® KeyMark® Large Format Interchangeable Core Only 6-or 7-Pin  | \$121.00       | \$121.00              |
| K600      | Yale® KeyMark® Small Format Interchangeable Core Only 6-or 7-Pin  | \$115.00       | \$115.00              |
| A600      | Best® Keyway Small Format Interchangeable Core Only 6-or 7-Pin    | \$73.00        | \$73.00               |
| 2802      | Schlage° "C" Keyway Cylinder 6-Pin - 0-bitted or Keyed Random     | \$0.00         | \$90.00               |
| 3804      | Other Manuf. Keyway Cylinder 6-Pin - Keyed Random, Specify Keyway | \$23.00        | \$113.00              |

Yale\* KeyMark\* and Security products are priced separately. The cylinders are not discounted the same as the trim.

## Miscellaneous

| MODEL#            | PRODUCT DESCRIPTION  | LIST PRICE |
|-------------------|--|------------|
| LONG SPINDLE KIT: |  |            |
| 81-9500-1665-000  | 2" – 2-1/2" door thickness for 620F and 630F series trim     | \$54.00    |
| 81-9500-1635-000  | 2-1/2" – 3-1/2" door thickness for 620F and 630F series trim | ¢117.00    |
| 81-9500-1636-000  | 3-1/2" – 4-1/2" door thickness for 620F and 630F series trim | \$113.00   |

**When Ordering:** Specify finish. Specify cylinder ring/collar size where required.

## Miscellaneous



| MODEL#      | PRODUCT DESCRIPTION   | ALL<br>FINISHES |  |
|-------------|---|-----------------|--|
| CYLINDER DO | CYLINDER DOGGING KIT:   |                 |  |
| 615-L       | Cylinder Dogging Kit (less cylinder) - 24", 36", 36" NS, 42", 42" NS, 48", 48" NS | \$242.00        |  |

| MODEL#     | PRODUCT DESCRIPTION | 605 606 613E 629 630 BSP |
|------------|---------------------|--------------------------|
| DUMMY PUSH | BAR:                |                          |
| 620 DB     | Dummy Push Bar      | \$959.00                 |

| MODEL#           | PRODUCT DESCRIPTION                                   | ORDERED W/<br>DEVICE ADD | ORDERED<br>SEPARATELY |  |
|------------------|---|--------------------------|-----------------------|--|
| STRIKES (BLACK): |   |                          |                       |  |
| 702              | Floor Strike (optional)                               |                          | ¢50.00                |  |
| 712              | Strike for Overlapping Astragal (optional for 6130ED) |                          | \$50.00               |  |
| 718              | Open Back Strike (optional)                           | \$171.00                 | \$221.00              |  |
| 726              | Strike and Angle Bracket                              |                          | \$98.00               |  |
| 757F             | Rim Strike 6100(F)ED                                  |                          | \$92.00               |  |
| 759              | Rim Strike, 6200                                      |                          | \$67.00               |  |
| 761              | Top Strike Recessed 6160(F)ED                         |                          | \$98.00               |  |
| 790              | Floor Strike  | \$50                     |                       |  |
| 791              | Top Strike  |                          | \$98.00               |  |
| 793              | Rim Strike (optional)                                 |                          | \$81.00               |  |
| 794              | Bottom Flush Strike (optional)                        |                          | \$50.00               |  |
| 797              | Top Strike Bracket (SVR optional)                     |                          | \$7.00                |  |
| 798              | Mortise Strike  |                          | \$50.00               |  |
| 202              | Strike Box (not finished, optional)                   | \$2.00                   | \$2.00                |  |

Note: "NS" = Narrow Stile

## Miscellaneous



| MODEL#       | PRODUCT DESCRIPTION                                 | ALL<br>FINISHES |  |  |
|--------------|---|-----------------|--|--|
| MISC:        |   |                 |  |  |
| 60-7000-0815 | Schlage® cam and housing assembly                   | \$30.00         |  |  |
| 1145VD       | Tailpiece for 1109 cylinders to operate Von Duprin® | \$6.10          |  |  |

| MODEL#         | PRODUCT DESCRIPTION                      |          |  |  |
|----------------|--|----------|--|--|
| MORTISE LOCKS: |  |          |  |  |
| 35LF           | Mortise Lock Storeroom - Lever Trim      |          |  |  |
| 35KF           | Mortise Lock Storeroom - Knob Trim       |          |  |  |
| 35TF           | Mortise Lock Storeroom - Thumbpiece Trim | \$855.00 |  |  |
| 38LF           | Mortise Lock Classroom - Lever Trim      | \$855.00 |  |  |
| 38KF           | Mortise Lock Classroom - Knob Trim       |          |  |  |
| 38TF           | Mortise Lock Classroom - Thumbpiece Trim |          |  |  |

| PRODUCT#                                     | PRODUCT DESCRIPTION                 | ALL<br>FINISHES |  |  |
|--|-------------------------------------|-----------------|--|--|
| EXTENSIONS FOR                               | 6000 SERIES VERTICAL RODS:          |                 |  |  |
| 7010-2                                       | 2" Extension                        | \$104.00        |  |  |
| 7010-6                                       | 6" Extension                        | \$119.00        |  |  |
| 7010-12                                      | 12" Extension                       | \$134.00        |  |  |
| 7010-24                                      | 24" Extension                       | \$158.00        |  |  |
| <b>DOGGING KEY:</b> (size 5/16" - no finish) |                                     |                 |  |  |
| DRILL JIG: (throw                            | DRILL JIG: (throw away - no finish) |                 |  |  |

| PRODUCT#         | PRODUCT DESCRIPTION                                | BLACK    |
|------------------|--|----------|
| SHIM KITS TO CLE | AR GLASS MOLDING:                                  |          |
| 623SK            | 6100ED Series Rim, Mortise & CVR                   | \$150.00 |
| 623NS            | 6200 Series Rim & CVR                              | \$150.00 |
| 624SK            | 6110ED, 6170ED Series SVR                          | \$20F.00 |
| 624NS            | 6210 Series SVR                                    | \$205.00 |
| ANTI-PRY:        |  |          |
| 625AP            | 6100ED Rim and 6150ED SquareBolt® Anti-pry Bracket | \$77.00  |

| PART # PRODUCT DESCRIPTION |  | LIST PRICE |
|----------------------------|--|------------|
| 60-7000-9100-999           | Plastic Installation Template used for installation of all 6100ED and 6200 Devices | \$4.80     |

When Ordering: Specify finish where required.

## Removable Mullions



| MODEL#      | PRODUCT DESCRIPTION  | 600        | 628 695    |  |  |  |  |  |
|-------------|--|------------|------------|--|--|--|--|--|
| REMOVABLE N | REMOVABLE MULLIONS:  |            |            |  |  |  |  |  |
| M200        | M200 Steel Mullion - Panic Rated x 7'2" \$910.00                           |            |            |  |  |  |  |  |
| M200F       | Steel Mullion – 3 Hour Fire Rated x 7'2                                    | \$1,266.00 | _          |  |  |  |  |  |
| M200F       | Steel Mullion – 3 Hour Fire Rated x 10'                                    | \$1,288.00 |            |  |  |  |  |  |
| M200SM      | Split Mullion - Steel Panic Rated x 8'                                     | \$1,155.00 |            |  |  |  |  |  |
| M300        | Aluminum Mullion - Specify 8' or 10' (For 9' specify 10' and cut in field) | _          | \$1,515.00 |  |  |  |  |  |
| KEYED REMOV | /ABLE MULLIONS:  |            |            |  |  |  |  |  |
| KRM200      | Steel Mullion - Panic Rated x 7'2"   | \$1,513.00 |            |  |  |  |  |  |
| KRM200F     | Steel Mullion – 1-1/2 Hour Fire Rated x 7'2"                               | \$1,828.00 | _          |  |  |  |  |  |
| KRM200F     | Steel Mullion – 1-1/2 Hour Fire Rated x 10'                                | \$1,851.00 |            |  |  |  |  |  |
| KRM200SM    | Split Mullion - Steel Panic Rated x 8'                                     | \$1,706.00 |            |  |  |  |  |  |

#### NOTES:

Cylinders ordered separately, not included with KRM mullions.

Mullions longer than 8' must be ordered as fire rated option x 10' length. Fire rating is valid only up to 96".

|                    |   | CYLINDER CYLINDER |                | RSIZE                | ALL      |
|--------------------|---|-------------------|----------------|----------------------|----------|
| MODEL              | PRODUCT DESCRIPTION   | LENGTH            | STD. MULLION   | MULLION / WS MULLION |          |
| MORTISE<br>SEPARAT | CYLINDERS FOR KRM SERIES: (CYLINDERS ARE NOT INCLUDED WITH<br>TELY)   | I MULLIONS, I     | MUST BE ORDERE | D                    |          |
| 2153               | Standard Cylinder 6-Pin   | 1-1/8"            | 1765.312       | 1765.156             | \$104.00 |
| 2153               | Standard Cylinder 7-Pin   | 1-1/4"            | 1765.500       | 1765.250             | \$106.00 |
| 2196               | Large Format Interchangeable Core Cylinder 6-Pin                      | 1-1/2"            | 1765.750       | 1765.500             | \$187.00 |
| 2197               | Large Format Interchangeable Core Cylinder 7-Pin                      | 1-11/16"          | 1765.844       | 1765.719             | \$189.00 |
| 5153               | Security Cylinder 6-Pin   | 1-1/8"            | 1765.312       | 1765.156             | \$409.00 |
| 5153               | Security Cylinder 7-Pin   | 1-1/4"            | 1765.500       | 1765.250             | \$413.00 |
| 5196               | Security Large Format Interchangeable Core Cylinder 6-Pin             | 1-1/2"            | 1765.750       | 1765.500             | \$506.00 |
| 5197               | Security Large Format Interchangeable Core Cylinder 7-Pin             | 1-11/16"          | 1765.844       | 1765.719             | \$510.00 |
| K100               | Yale® KeyMark® Cylinder 6- or 7-Pin                                   | 1-1/8"            | 1765.312       | 1765.156             | \$121.00 |
| K100               | Yale® KeyMark® Cylinder 6- or 7-Pin                                   | 1-1/4"            | 1765.500       | 1765.250             | \$121.00 |
| K100               | Yale® KeyMark® Cylinder 6- or 7-Pin                                   | 1-1/2"            | 1765.750       | 1765.500             | \$257.00 |
| K820               | Yale® KeyMark® Large Format Interchangeable Core Cylinder 6-Pin       | 1-1/2"            | 1765.750       | 1765.500             | \$225.00 |
| K820               | Yale® KeyMark® Large Format Interchangeable Core Cylinder 7-Pin       | 1-11/16"          | 1765.844       | 1765.719             | \$225.00 |
| K620               | Yale® KeyMark® Small Format Interchangeable Core Cylinder 6-Pin       | 1-1/4"            | 1765.500       | 1765.250             |          |
| K620               | Yale® KeyMark® Small Format Interchangeable Core Cylinder 6- or 7-Pin | 1-3-8"            | 1765.563       | 1765.500             | \$219.00 |
| A620               | Best® Keyway Small Format Interchangeable Core Cylinder 6-Pin         | 1-1/4"            | 1765.500       | 1765.250             |          |
| A620               | Best® Keyway Small Format Interchangeable Core Cylinder 6- or 7-Pin   | 1-3-8"            | 1765.563       | 1765.500             | \$177.00 |
| 2553*              | Schlage® "C" Keyway Cylinder 6-Pin - 0-bitted or Keyed Random         | 1-1/8"            | 1765.312       | 1765.156             | \$104.00 |

**NOTE:** Cylinder collars are furnished at no charge when ordered with cylinder. Specify collar size when ordering. \*2553 only available in 606, 612, 613 and 626 finishes.

## Parts And Accessories



| MODEL/PART#  | PRODUCT DESCRIPTION                         | LIST PRICE |
|--------------|---|------------|
| M102S        | Mullion Stabilizer Kit (for M300)           | \$121.00   |
| M203         | Door Frame Spacer Block                     | \$68.00    |
| M204         | Door Frame Angle Bracket                    | \$00.00    |
| 60-7000-0750 | Locking Mechanism for KRM200(F)             | \$652.00   |
| 60-7000-0755 | Top Retainer Pack for KRM200(F)             | \$284.00   |
| 60-7000-0759 | Top Retainer Pack for M200(F) x 7' or 8'    | \$284.00   |
| 60-7000-0760 | Bottom Retainer Pack for KRM200(F)          | \$189.00   |
| 60-7000-0763 | Bottom Retainer Pack for M200(F) x 7' or 8' | \$189.00   |



### 2100 Series Exit Devices



**DOOR WIDTHS:** Prices are for standard sizes only. When ordering, suffix width as follows: 21X0-36, 21X0-42 or 21X0-48. No other sizes available.

**VARIATIONS:** Exit Devices and Trims are priced and ordered separately. In order to determine the full list price of a 2100 Series Exit Device with trim, it is necessary to add the list price of the device model number and the list price of the trim list number.

#### **STANDARD FINISHES:** Products will be furnished only in the following finishes.

| ANSI/BHMA CODE            | CODE FINISH DESCRIPTION                 |  |  |
|---------------------------|---|--|--|
| EXIT DEVICES:             |   |  |  |
| 613E                      | Dark Oxidized Satin Bronze - equivalent |  |  |
| 630 Satin Stainless Steel |   |  |  |
| 689                       | Aluminum Painted                        |  |  |
| 691                       | Light Bronze Painted                    |  |  |
| 693                       | Black Painted                           |  |  |
| 695                       | Dark Bronze Painted                     |  |  |
| BSP                       | Black Suede Powder Coat                 |  |  |

| ANSI/BHMA CODE | FINISH DESCRIPTION                      |
|----------------|---|
| TRIMS:         |   |
| 613E           | Dark Oxidized Satin Bronze - equivalent |
| 626            | Satin Chrome Plated                     |
| 630            | Satin Stainless Steel                   |
| 689            | Aluminum Painted                        |
| 691            | Light Bronze Painted                    |
| 693            | Black Painted                           |
| 695            | Dark Bronze Painted                     |
| BSP            | Black Suede Powder Coat                 |
| WSP            | White Suede Powder Coat                 |

**CYLINDERS:** Standard 6-Pin cylinders included with 440F, 580F Series Rose Trim only. All other keyed trim priced less cylinder, the list price of the cylinder must be added if cylinders are required. Specify cylinder and cylinder collar with collar size.

| PRODUCT OPTIONS  | ADD      |
|--|----------|
| DESIGNER LEVER: (HA)   | \$341.00 |
| <b>DUST GUARD:</b> Prefix "D" to model number (refer to catalog for available cylinders)   | \$69.00  |
| DOOR WIDTH:  |          |
| 36" Door Width - Specify 21 <b>X</b> 0-36  | STD      |
| 42" Door Width - Specify 21 <b>X</b> 0-42  | \$0.00   |
| 48" Door Width - Specify 21 <b>X</b> 0-48  | \$70.00  |
| <b>"X"</b> Specify <b>"0"</b> for Rim or " <b>1</b> " for Vertical Rod or <b>"5"</b> for SquareBolt <sup>®</sup>   |          |
| Door Thickness: Doors over 2-1/4"  | \$61.00  |
| SLEEVE NUTS: Factory orders only for exact quantity  |          |
| SN-104 (For interlock bracket on fire-rated mullions)  | \$4.00   |
| SN-134 (4 Pack)  | \$9.20   |
| TORX* SECURITY HEAD SCREWS: Standard size only   |          |
| Rim Exit Device  | \$54.00  |
| UL Rim Exit Device   | \$54.00  |
| Surface Vertical Rod Exit Device (SVR)   | \$141.00 |
| Concealed Vertical Rod Exit Device (CVR)   | \$54.00  |
| 630F Series Trim   | \$0.00   |
| 121NL, 210F, 440F, 580F, 620F, 690F Series Trim  | N/A      |
| ABRASIVE COATING: On Touchbar Pad (ABCI)   | \$108.00 |
| <b>MICROSHIELD*:</b> Antimicrobial coating. Suffix <b>YMS</b> to model number for each exit device or trim that the coating will be applied.                       | \$113.00 |
| <b>REFLECTION LEVERS:</b> The following levers are no longer available in 629 and 630 finishes, TT, TU, TV, TW, TX, TY, UW, UX, TZ, TG, TJ, TK, TO, TE, TI and TD. | _        |

When Ordering: Specify finish where required.

## 2100 Series How To Order



| 2 | 1 | x   | 0                            | Suffix  | -XX   | Finish   | Other Info   |  |
|---|---|---|------------------------------|---|---|--|--|--|
|   |   | Third Digit:  "0" - Rim Device, Pullman Latch  "1" - SVR Device  "5" - SquareBolt* Rim Security  "7" - SVR Device | Fourth Digit: "0" - Standard | No Suffix - Panic label  "F" - Fire exit device  "WS" - Windstorm Certified Products* | Size: (DOW=Door Opening Width)  "36" - 30" - 36" (0.76m to 0.91m) DOW  "42" - 36" to 42" (0.91m to 1.07m) DOW  "48" - 42" to 48" (1.07m to 1.22m) DOW | 613E<br>630<br>689<br>691<br>693<br>695<br>BSP | Door Hand - RHR or lescutcheon trim only reversible. | LHR (SVR or lever  2). Devices are field  Eve Nuts (pack of 4).  ve Nuts (pack of 4).  r 1-3/4" (45mm).  (quantity) 2010-2 (quantity) 2010-6 (quantity) 2010-12 (quantity) 2010-24 (quantity) 223 (quantity) 223 (quantity) 224  ch (SVR devices)  M200, Panic Exit M200F, Fire Exit |
|   |   |   |                              |   |   |  | Factory Keying                                       |  |

#### NOTE:

- 1. Vertical rod exit devices are 7' standard.
- 2. Panic Rated use rod extensions up to 10'.
- 3. Fire Rated use rod extensions up to 8'.
- 4. "WS" applies only to 2100(F) rim device. Contact Fleming-Baron Door Products for detailed frame/door requirements and limitations.

## 2100 Series Flat Bar Exit Device



| OPTIONS                       |  |     |          |  |  |  |
|-------------------------------|--|-----|----------|--|--|--|
| BPL                           | Bottom Pullman Latch. Suffix BPL to 2110, 2120, 2160 & 2170 Panic Rated surface vertical rod exits.                                  |     | \$45.00  |  |  |  |
| LBR                           | Less Bottom Rod Suffix LBR to 2170 or 2160 only. 1-1/2 hr rating.  |     | \$0.00   |  |  |  |
| WIDE                          | Wide Style Latch Head Cover  | ADD | \$0.00   |  |  |  |
| WS                            | Windstorm certified. Suffix <b>WS</b> to 2100(F) rim device.   |     | \$158.00 |  |  |  |
| YMS                           | MicroShield* antimicrobial coating. Suffix <b>YMS</b> to model number for each exit device or trim that the coating will be applied. |     | \$113.00 |  |  |  |
| Door Height over<br>8' to 10' | See catalog  |     | \$148.00 |  |  |  |

| MODEL#             | PRODUCT DESCRIPTION                          | 689 691<br>693 695 | 613E 630<br>BSP WSP | APPROX.<br>SHIPPING<br>WT. LBS. |
|--------------------|--|--------------------|---------------------|---------------------------------|
| RIM:               |  |                    |                     |                                 |
| 2100               | Panic Rated                                  | \$589.00           | \$895.00            | 11                              |
| 2100WS             | Panic Rated Windstorm Certified    Murricane | \$737.00           | \$1,043.00          | 11                              |
| 2100F              | Fire Rated                                   | \$789.00           | \$1,095.00          | 11                              |
| 2100FWS            | Fire Rated Windstorm Certified    Murricane  | \$937.00           | \$1,243.00          | 11                              |
| SQUAREBOLT*:       |  |                    |                     |                                 |
| 2150               | Panic Rated                                  | \$669.00           | \$975.00            | 12                              |
| 2150F              | Fire Rated                                   | \$869.00           | \$1,175.00          | 12                              |
| SURFACE VERTICAL F | ROD:   |                    |                     |                                 |
| 2110               | Panic Rated                                  | \$904.00           | \$1,210.00          | 16                              |
| 2110F              | Fire Rated                                   | \$1,104.00         | \$1,410.00          | 16                              |
| 2170               | Panic Rated                                  | \$972.00           | \$1,278.00          | 16                              |
| 2170F              | Fire Rated                                   | \$1,172.00         | \$1,478.00          | 16                              |
| CONCEALED VERTICA  | AL ROD:                                      |                    |                     |                                 |
| 2120               | Panic Rated                                  | \$1,214.00         | \$1,520.00          | 16                              |
| 2120F              | Fire Rated                                   | \$1,414.00         | \$1,720.00          | 16                              |
| 2160               | Panic Rated                                  | \$1,334.00         | \$1,640.00          | 16                              |
| 2160F              | Fire Rated                                   | \$1,534.00         | \$1,840.00          | 16                              |

## 2100 Series Trims



#### (ALL TRIMS PRICED LESS CYLINDER)

| MODEL# | PRODUCT DESCRIPTION   | 689 691 695 |
|--------|-----------------------|-------------|
| 213F   | Escutcheon x Cylinder |             |
| 214F   | Pull Plate            | \$97.00     |
| 217F   | Pull Plate x Cylinder |             |

| MODEL#             | PRODUCT DESCRIPTION                                       | 613E 626¹ 630¹<br>693 BSP WSP |
|--------------------|---|-------------------------------|
| 121NL <sup>2</sup> | Nightlatch Trim   | \$81.00                       |
| 603F               | Thumbturn x Escutcheon x Cylinder                         | \$584.00                      |
| 620F               | Blank Escutcheon Plate                                    | 6404.00                       |
| 621F               | Escutcheon x Cylinder                                     | \$494.00                      |
| 626F               | Lever x Escutcheon x Cylinder AR-AU-CR-JN-MO-PB-PN-VI-HA* |                               |
| 627F               | Lever x Escutcheon x Cylinder AR-AU-CR-JN-MO-PB-PN-VI-HA* | \$713.00                      |
| 628F               | Lever x Escutcheon AR-AU-CR-JN-MO-PB-PN-VI-HA*            | \$715.00                      |
| 629F               | Lever x Escutcheon AR-AU-CR-JN-MO-PB-PN-VI-HA*            |                               |
| 630F               | Blank Escutcheon Plate                                    | Δ717.00                       |
| 631F               | Escutcheon x Cylinder                                     | - \$317.00                    |
| 632F               | Pull x Escutcheon x Cylinder                              | \$494.00                      |
| 633F               | Pull x T.P. x Escutcheon x Cylinder                       | \$619.00                      |
| 634F               | Pull x Escutcheon   | \$494.00                      |
| 635F               | Pull x T.P. x Escutcheon                                  | \$619.00                      |

<sup>\*</sup>See the Variations page for HA price add.

#### WITH REFLECTIONS® LEVER DESIGNS:

| MODEL# | PRODUCT DESCRIPTION           | 613E 626¹<br>630¹ BSP WSP |
|--------|-------------------------------|---------------------------|
| 626F   | Lever x Escutcheon x Cylinder |                           |
| 627F   | Lever x Escutcheon x Cylinder | \$713.00                  |
| 628F   | Lever x Escutcheon            | \$715.00                  |
| 629F   | Lever x Escutcheon            |                           |

<sup>1.</sup> Escutcheon is plated to simulate Stainless Steel.

**NOTES:** Cylinder reference indicates function only, all trims are **less cylinder**. Cylinder rings/collars not furnished with trims ordered less cylinders. See page 164 for cylinders if required.

<sup>1.</sup> Escutcheon is plated to simulate Stainless Steel.

<sup>2.</sup> Not recommended for VR exit devices.

## 2100 Series Trims



| MODEL#        | PRODUCT DESCRIPTION                         | 689 691<br>695 | 613E 626<br>693 BSP WSP |
|---------------|---|----------------|-------------------------|
| ROSE TRIMS: ( | (Standard Cylinders Included)               |                |                         |
| 441F          | AU-MO-PB Key-In-Lever – Nightlatch          | \$215.00       | \$241.00                |
| 446F          | AU-MO-PB Key-In-Lever – Classroom           |                |                         |
| 448F          | AU-MO-PB Active Lever – Dummy Free Wheeling | \$173.00       | è100.00                 |
| 449F          | AU-MO-PB Rigid Lever – Dummy Rigid          |                | \$199.00                |

<sup>440</sup>F trim available in 6 pin only. See 540F, page 126, if 7-pin required.

| MODEL#       | PRODUCT DESCRIPTION                         | 689      | 613E 626<br>BSP WSP |
|--------------|---|----------|---------------------|
| ROSE x ESCUT | CHEON TRIMS: (Standard Cylinders Included)  |          |                     |
| 581F         | AU-MO-PB Key-In-Lever – Nightlatch          | \$624.00 | \$650.00            |
| 586F         | AU-MO-PB Key-In-Lever – Classroom           |          |                     |
| 588F         | AU-MO-PB Active Lever – Dummy Free Wheeling | ΔE77, 00 | ¢Ε/Ω ΩΩ             |
| 589F         | AU-MO-PB Rigid Lever – Dummy Rigid          | \$534.00 | \$560.00            |

Note: Specified finish will apply to rose/lever finish only. Escutcheon provided in 689 (Aluminum Painted) finish for all.

| MODEL#          | PRODUCT DESCRIPTION  | 613E 6261 6301 693 BSP WSP |
|-----------------|--|----------------------------|
| ELECTRIFIED TRI | M: (Trims Priced Less Cylinder)  |                            |
| 690F            | Lever x Escutcheon x Cylinder x Fail Safe<br>AR-AU-CR-JN-MO-PB-PN-VI-HA*   | \$1,671.00                 |
| 691F            | Lever x Escutcheon x Cylinder x Fail Secure<br>AR-AU-CR-JN-MO-PB-PN-VI-HA* | \$1,671.00                 |
| SM              | SPDT Lock and Unlock Monitor Switch  | \$431.00                   |
| EX              | Trim Gasket for Exterior Applications                                      | \$43.00                    |

<sup>\*</sup>See the Variations page for HA price add.

#### WITH REFLECTIONS® LEVER DESIGNS:

| MODEL#           | PRODUCT DESCRIPTION 613E 626¹ 630¹ BSP W    |            |
|------------------|---|------------|
| ELECTRIFIED TRIM | : (Trims Priced Less Cylinder)              |            |
| 690F             | Lever x Escutcheon x Cylinder x Fail Safe   | ¢1 (71 00  |
| 691F             | Lever x Escutcheon x Cylinder x Fail Secure | \$1,671.00 |

<sup>1.</sup> Escutcheon is plated to simulate Stainless Steel.

|     | OPTIONS  |     |        |  |
|-----|--|-----|--------|--|
| B-  | Prefix for SFIC core prep Key-In-Lever Trim<br>Available with AU, MO, and PB levers.         |     | \$0.00 |  |
| M-  | Prefix for Medeco*/ASSA* IC Core Prep Key-In-Lever Trim<br>Available with AU levers.         | ADD | \$0.00 |  |
| S-  | Prefix for Schlage* cylinder prep Key-In-Lever Trim<br>Available with AU, MO, and PB levers. |     | \$0.00 |  |
| SI- | Prefix for Schlage® IC Core Prep Key-In-Lever Trim.<br>Available with AU and PB levers.      |     | \$0.00 |  |

See page 164 for cylinders if required.

<sup>1.</sup> Escutcheon is plated to simulate Stainless Steel.

## Cylinders



| MODEL#       | PRODUCT DESCRIPTION   | *ALL<br>FINISHES |
|--------------|---|------------------|
| RIM CYLINDER | S FOR 210F, 620F, 630F, 690F SERIES AND 121NL NIGHTLATCH TRIM:                  | ·                |
| 1109         | Standard Cylinder 6-Pin   | \$104.00         |
| 1109         | Standard Cylinder 7-Pin   | \$106.00         |
| 1709         | CMK Cylinder 6-Pin  | \$120.00         |
| 1709         | CMK Cylinder 7-Pin  | \$122.00         |
| 1193         | Large Format Interchangeable Core Cylinder 6-Pin                                | \$187.00         |
| 1193         | Large Format Interchangeable Core Cylinder 7-Pin                                | \$189.00         |
| 5109         | Security Cylinder 6-Pin   | \$409.00         |
| 5109         | Security Cylinder 7-Pin   | \$413.00         |
| U5109        | High Security Cylinder 6-Pin  | \$547.00         |
| U5109        | High Security Cylinder 7-Pin  | \$551.00         |
| 5193         | Security Large Format Interchangeable Core Cylinder 6-Pin                       | \$506.00         |
| 5193         | Security Large Format Interchangeable Core Cylinder 7-Pin                       | \$510.00         |
| K300         | Yale® KeyMark® Cylinder 6- or 7-Pin   | \$131.00         |
| K840         | Yale KeyMark Large Format Interchangeable Core Cylinder 6-Pin or 7-Pin          | \$225.00         |
| K640         | Yale KeyMark Small Format Interchangeable Core Cylinder 6- or 7-Pin             | \$219.00         |
| A640         | Best <sup>®</sup> Keyway Small Format Interchangeable Core Cylinder 6- or 7-Pin | \$177.00         |
| 2109         | Schlage® "C" Keyway Cylinder 6-Pin - 0-bitted or Keyed Random                   | \$104.00         |

**NOTES:** Cylinder Rings/Collars no charge if ordered with cylinder.

Specify ring/collar and size when ordering.

<sup>\*</sup>Rim cylinders not available in 630 finish.

| MODEL#    | PRODUCT DESCRIPTION   | ADD TO<br>TRIM | ORDERED<br>SEPARATELY |
|-----------|---|----------------|-----------------------|
| COMPONENT | CYLINDERS FOR 440F, 580F SERIES TRIM:   |                |                       |
| 1802      | Standard Cylinder 6-Pin for Lever Designs   | N/C            | \$90.00               |
| 1802A     | Standard Cylinder 7-Pin for Lever Designs   | \$2.00         | \$92.00               |
| 5802      | Security Cylinder 6-Pin for Lever Designs   | \$269.00       | \$359.00              |
| 5802A     | Security Cylinder 7-Pin for Lever Designs   | \$273.00       | \$363.00              |
| 1210      | Large Format Interchangeable Core Only 6-Pin  | \$83.00        | \$83.00               |
| 1220      | Large Format Interchangeable Core Only 7-Pin  | \$85.00        | \$85.00               |
| 5210      | Security Large Format Interchangeable Core Only 6-Pin                               | \$330.00       | \$330.00              |
| 5220      | Security Large Format Interchangeable Core Only 7-Pin                               | \$334.00       | \$334.00              |
| K402      | Yale® KeyMark® Cylinder for Lever Designs   | \$113.00       | \$113.00              |
| K800      | Yale® KeyMark® Large Format Interchangeable Core Only 6-or 7-Pin                    | \$121.00       | \$121.00              |
| K600      | Yale® KeyMark® Small Format Interchangeable Core Only 6-or 7-Pin                    | \$115.00       | \$115.00              |
| A600      | Best® Keyway Small Format Interchangeable Core Only 6-or 7-Pin                      | \$73.00        | \$73.00               |
| 2802      | Schlage® "C" Keyway Cylinder 6-Pin - 0-bitted or Keyed Random for Lever Designs     | N/C            | \$90.00               |
| 3804      | Other Manuf. Keyway Cylinder 6-Pin - Keyed Random, Specify Keyway for Lever Designs | \$23.00        | \$113.00              |

 $<sup>440\</sup>mbox{\,F}$  trim available in 6 pin only. See  $540\mbox{\,F}$  in 7000 series section if 7-pin required.

Yale\* KeyMark\* and Security products are priced separately. The cylinders are not discounted the same as the trim.

## 2100 Series Miscellaneous



| MODEL#       | PRODUCT DESCRIPTION                             | BLACK    |  |  |
|--------------|---|----------|--|--|
| STRIKES:     |   |          |  |  |
| 702          | V.R. Bottom Strike for Pullman Latch (optional) | \$50.00  |  |  |
| 757F         | Rim Strike (Panic and Fire Devices)             | \$92.00  |  |  |
| 757FWS       | Rim Strike for Windstorm Devices 2100(F)WS      | \$130.00 |  |  |
| 790          | V.R. Bottom Strike for Deadbolt                 | \$50.00  |  |  |
| 791          | V.R. Top Roller Strike                          | \$98.00  |  |  |
| 793          | Rim Strike for Doors Pairs (optional)           | \$81.00  |  |  |
| 794          | V.R. Bottom Strike for Deadbolt (optional)      | \$50.00  |  |  |
| 797          | V.R. Top Bracket (optional)                     | \$7.00   |  |  |
| SHIM KITS TO | SHIM KITS TO CLEAR GLASS MOLDINGS:              |          |  |  |
| 223          | 1/4" Shim Kit for Rim Device                    | \$84.00  |  |  |
| 224          | 1/4" Shim Kit for V.R. Device                   | \$127.00 |  |  |

| MODEL#          | PRODUCT DESCRIPTION       | 689 691<br>693 695 | 605 606 612 613E<br>630 BSP WSP |
|-----------------|---------------------------|--------------------|---------------------------------|
| EXTENSION RODS: |                           |                    |                                 |
| 2010-2          | 2" Extension              | \$61.00            | \$89.00                         |
| 2010-6          | 6" Extension              | \$78.00            | \$106.00                        |
| 2010-12         | 12" Extension             | \$95.00            | \$123.00                        |
| 2010-24         | 24" Extension (2170 only) | \$119.00           | \$147.00                        |

| PART#        | DESCRIPTION   | LIST PRICE |
|--------------|---|------------|
| 60-7000-1131 | Dogging Key   | \$2.00     |
| 60-7000-9100 | Plastic Installation Template used for installation of all 2100 Devices | \$4.80     |

**NOTE:** See page 218 for power supplies and electrified accessories.

## Removable Mullions



| MODEL#      | PRODUCT DESCRIPTION                          | 600        |  |  |  |
|-------------|--|------------|--|--|--|
| REMOVABLE M | REMOVABLE MULLIONS:                          |            |  |  |  |
| M200        | Steel Mullion - Panic Rated x 7'2"           | \$910.00   |  |  |  |
| M200F       | Steel Mullion – 3 Hour Fire Rated x 7'2"     | \$1,266.00 |  |  |  |
| M200F       | Steel Mullion – 3 Hour Fire Rated x 10'      | \$1,288.00 |  |  |  |
| M200SM      | Split Mullion - Steel Panic Rated x 8'       | \$1,155.00 |  |  |  |
| KEYED REMOV | ABLE MULLIONS:                               |            |  |  |  |
| KRM200      | Steel Mullion - Panic Rated x 7'2"           | \$1,513.00 |  |  |  |
| KRM200F     | Steel Mullion – 1-1/2 Hour Fire Rated x 7'2" | \$1,828.00 |  |  |  |
| KRM200F     | Steel Mullion – 1-1/2 Hour Fire Rated x 10'  | \$1,851.00 |  |  |  |
| KRM200SM    | Split Mullion - Steel Panic Rated x 8'       | \$1,706.00 |  |  |  |

#### NOTES:

Cylinders ordered separately, not included with KRM mullions.

Mullions longer than 8' must be ordered as fire rated option x 10' length. Fire rating is valid only up to 96".

| MODEL  | PRODUCT DESCRIPTION   | CYLINDER  | COLLAR SIZE  | ALL      |  |  |  |
|--|---|-----------|--------------|----------|--|--|--|
| MODEL  | PRODUCT DESCRIPTION   | LENGTH    | STD. MULLION | FINISHES |  |  |  |
| MORTISE CYLINDERS FOR KRM SERIES: (CYLINDERS ARE NOT INCLUDED WITH MULLIONS, MUST BE ORDERED SEPARATELY) |   |           |              |          |  |  |  |
| 2153   | Standard Cylinder 6-Pin   | 1-1/8"    | 1765.312     | \$104.00 |  |  |  |
| 2153   | Standard Cylinder 7-Pin   | 1-1/4"    | 1765.500     | \$106.00 |  |  |  |
| 2196   | Large Format Interchangeable Core Cylinder 6-Pin                                | 1-1/2"    | 1765.750     | \$187.00 |  |  |  |
| 2197   | Large Format Interchangeable Core Cylinder 7-Pin                                | 1-11/16'' | 1765.844     | \$189.00 |  |  |  |
| 5153   | Security Cylinder 6-Pin   | 1-1/8"    | 1765.312     | \$409.00 |  |  |  |
| 5153   | Security Cylinder 7-Pin   | 1-1/4"    | 1765.500     | \$413.00 |  |  |  |
| 5196   | Security Large Format Interchangeable Core Cylinder 6-Pin                       | 1-1/2"    | 1765.750     | \$506.00 |  |  |  |
| 5197   | Security Large Format Interchangeable Core Cylinder 7-Pin                       | 1-11/16'' | 1765.844     | \$510.00 |  |  |  |
| K100   | Yale® KeyMark® Cylinder 6- or 7-Pin   | 1-1/8"    | 1765.312     | \$121.00 |  |  |  |
| K100   | Yale° KeyMark° Cylinder 6- or 7-Pin   | 1-1/4"    | 1765.500     | \$121.00 |  |  |  |
| K100   | Yale® KeyMark® Cylinder 6- or 7-Pin   | 1-1/2"    | 1765.750     | \$257.00 |  |  |  |
| K820   | Yale° KeyMark° Large Format Interchangeable Core Cylinder 6-Pin                 | 1-1/2"    | 1765.750     | \$225.00 |  |  |  |
| K820   | Yale® KeyMark® Large Format Interchangeable Core Cylinder 7-Pin                 | 1-11/16"  | 1765.844     | \$223.00 |  |  |  |
| K620   | Yale® KeyMark® Small Format Interchangeable Core Cylinder 6-Pin                 | 1-1/4"    | 1765.500     | \$219.00 |  |  |  |
| K620   | Yale® KeyMark® Small Format Interchangeable Core Cylinder 6- or 7-Pin           | 1-3-8"    | 1765.563     | \$219.00 |  |  |  |
| A620   | Best <sup>®</sup> Keyway Small Format Interchangeable Core Cylinder 6-Pin       | 1-1/4"    | 1765.500     | \$177.00 |  |  |  |
| A620   | Best <sup>®</sup> Keyway Small Format Interchangeable Core Cylinder 6- or 7-Pin | 1-3-8"    | 1765.563     | \$117.00 |  |  |  |
| 2553*  | Schlage® "C" Keyway Cylinder 6-Pin - 0-bitted or Keyed Random                   | 1-1/8"    | 1765.312     | \$104.00 |  |  |  |

NOTE: Cylinders ordered separately, not included with KRM mullions

<sup>\*2553</sup> only available in 606, 612, 613 and 626 finishes.

| MODEL/PART#  | PRODUCT DESCRIPTION                         | LIST PRICE |
|--------------|---|------------|
| M203         | Door Frame Spacer Block                     | \$68.00    |
| M204         | Door Frame Angle Bracket                    | \$68.00    |
| 60-7000-0750 | Locking Mechanism for KRM200(F)             | \$652.00   |
| 60-7000-0755 | Top Retainer Pack for KRM200(F)             | \$284.00   |
| 60-7000-0759 | Top Retainer Pack for M200(F) x 7' or 8'    | \$284.00   |
| 60-7000-0760 | Bottom Retainer Pack for KRM200(F)          | \$189.00   |
| 60-7000-0763 | Bottom Retainer Pack for M200(F) x 7' or 8' | \$189.00   |

When Ordering: Specify finish where required.

## 1800 Series Grade 1 Exit Devices



**DOOR WIDTHS:** Prices are for standard sizes only. When ordering, suffix width as follows: 18X0-36, 18X0-42 or 18X0-48. No other sizes available.

**VARIATIONS:** Exit Devices and Trims are priced and ordered separately. In order to determine the full list price of a 1800 Series Exit Device with trim, it is necessary to add the list price of the device model number and the list price of the trim model number.

STANDARD FINISHES: Products will be furnished only in the following finishes.

| ANSI/BHMA CODE | FINISH DESCRIPTION   |
|----------------|----------------------|
| EXIT DEVICES:  |                      |
| 689            | Aluminum Painted     |
| 691            | Light Bronze Painted |
| 693            | Black Painted        |
| 695            | Dark Bronze Painted  |

| ANSI/BHMA CODE | FINISH DESCRIPTION    |
|----------------|-----------------------|
| TRIMS:         |                       |
| 626            | Satin Chrome Plated   |
| 630            | Satin Stainless Steel |
| 689            | Aluminum Painted      |
| 691            | Light Bronze Painted  |
| 693            | Black Painted         |
| 695            | Dark Bronze Painted   |

**CYLINDERS:** Standard 6-Pin cylinders included with 440F Series Rose Trim only. All other keyed trim priced less cylinder, the list price of the cylinder must be added if cylinders are required. Specify cylinder and cylinder collar with collar size.

| PRODUCT DESCRIPTION  | ADD      |
|--|----------|
| DOOR WIDTH:  | ·        |
| 36" Door Width - Specify 18 <b>X</b> 0-36                              | STD      |
| 42" Door Width - Specify 18 <b>X</b> 0-42                              | \$0.00   |
| 48" Door Width - Specify 18 <b>X</b> 0-48                              | \$70.00  |
| <b>"X"</b> Specify <b>"0"</b> for Rim or " <b>1</b> " for Vertical Rod | ·        |
| Door Thickness: Doors over 2-1/4"                                      | \$61.00  |
| SLEEVE NUTS: Factory orders only for exact quantity                    | ·        |
| SN-104 (For interlock bracket on fire-rated mullions)                  | \$4.00   |
| SN-134 (4 Pack)  | \$9.20   |
| TORX® SECURITY HEAD SCREWS: Standard size only                         | ·        |
| Rim Exit Device  | ΔF/ 00   |
| UL Rim Exit Device   | \$54.00  |
| Vertical Rod Exit Device   | Å1/1.00  |
| UL Vertical Rod Exit Device  | \$141.00 |
| 420F Series  | \$7.00   |
| 210F, 440F Series Trim   | N/A      |

## 1800 Series Exit Device How To Order



| 1 | 8 | х  | 0 | Suffix   | -XX  | Finish                   | 0   | ther Info   |
|---|---|--|---|--|--|--------------------------|---|---|
|   |   | Third Digit: "0" - Rim Device "1" - SVR Device |   | No Suffix - Panic label "F" - Fire exit device | Size: (DOW=Door Opening Width)  "36" - 30" - 36" (76cm to 91cm) DOW  "42" - 36" to 42" (91cm to 107cm) DOW  "48" - 42" to 48" (107cm to 122cm) DOW | 689<br>691<br>693<br>695 | <b>Door Hand</b> - RHR or lescutcheon trim only reversible. | LHR (SVR or lever  2). Devices are field  Eve Nuts (pack of 4).  ve Nuts (pack of 4).  r1-3/4" (45mm).  (quantity) 2010-2 (quantity) 2010-6 (quantity) 2010-12 (quantity) 223 (quantity) 224  ch (SVR device)  M200 (Panic) M200F (Fire)  KRM200 (Panic) KRM200F (Fire) |
|   |   |  |   |  |  |                          | Tuotory Koying  |   |

**NOTE:** Vertical rod exit devices are 7' standard.

Panic and Fire Rated use rod extensions up to 8'.

## 1800 Series Grade 1 Flat Bar Exit Device



| MODEL#                                      | PRODUCT DESCRIPTION   | 689 691<br>693 695 | APPROX.<br>SHIPPING<br>WT. LBS. |  |  |
|---|-----------------------|--------------------|---------------------------------|--|--|
| RIM:  |                       |                    |                                 |  |  |
| 1800  | Panic Rated           | \$330.00           | 11                              |  |  |
| 1800F                                       | Fire Rated            | \$425.00           | 11                              |  |  |
| SURFACE VERTICAL ROD:                       | SURFACE VERTICAL ROD: |                    |                                 |  |  |
| 1810*                                       | Panic Rated           | \$460.00           | 16                              |  |  |
| 1810F                                       | Fire Rated            | \$555.00           | 16                              |  |  |
| * Bottom Pullman Latch (Not for Fire Rated) |                       | \$45.00            | _                               |  |  |

## 1800 Series Exit Device Trims

| MODEL# | PRODUCT DESCRIPTION  | 689 691<br>693 695 | 630      |
|--------|--|--------------------|----------|
| 213F   | Escutcheon x Cylinder – Nightlatch                           |                    |          |
| 214F   | Pull Plate – Dummy Trim                                      | \$97.00            | _        |
| 217F   | Pull Plate x Cylinder – Dummy Trim                           |                    |          |
| 420F   | Blank Escutcheon Plate – Exit Only                           | \$268.00           | \$294.00 |
| 421F   | Escutcheon x Cylinder – Nightlatch                           | \$200.00           | \$294.00 |
| 426F   | Lever x Escutcheon x Cylinder AU-MO-PB – Classroom/Storeroom |                    |          |
| 427F   | Lever x Escutcheon x Cylinder AU-MO-PB – Classroom/Storeroom | \$372.00           | \$398.00 |
| 428F   | Lever x Escutcheon AU-MO-PB – Dummy Trim                     | 3312.00            | \$376.00 |
| 429F   | Lever x Escutcheon AU-MO-PB – Dummy Trim                     |                    |          |

**NOTE:** Cylinder reference indicates function only, all trims are **less cylinder**. Cylinder rings/collars not furnished with trims ordered less cylinders.

| MODEL#        | PRODUCT DESCRIPTION          | 689 691 695 | 626 693  |
|---------------|------------------------------|-------------|----------|
| ROSE TRIMS: ( | Standard Cylinders Included) |             |          |
| 441F          | AU-MO-PB Key-In-Lever        | \$215.00    | \$241.00 |
| 446F          | AU-MO-PB Key-In-Lever        | \$215.00    |          |
| 448F          | AU-MO-PB Active Lever        | 6177.00     | ¢100.00  |
| 449F          | AU-MO-PB Rigid Lever         | \$173.00    | \$199.00 |

## Miscellaneous



| MODEL#       | PRODUCT DESCRIPTION   | ALL FINISHES |
|--------------|---|--------------|
| RIM CYLINDER | S FOR 210F, 420F SERIES TRIM:                                       |              |
| 1109         | Standard Cylinder 6-Pin   | \$104.00     |
| 1709         | CMK Cylinder 6-Pin  | \$120.00     |
| A640         | Best® Keyway Small Format Interchangeable Core Cylinder 6- or 7-Pin | \$177.00     |
| 2109         | Schlage° "C" Keyway Cylinder 6-Pin - 0-bitted or Keyed Random       | \$104.00     |

 $\textbf{NOTE:} \quad \text{Cylinder Rings/Collars no charge if ordered with cylinder}.$ 

Specify ring/collar and size when ordering.

| MODEL#    | PRODUCT DESCRIPTION  | ADD TO TRIM | 606 626 |
|-----------|--|-------------|---------|
| COMPONENT | YLINDERS FOR 440F SERIES TRIM:                                 |             |         |
| 1802      | Standard Cylinder 6-Pin  | \$0.00      | \$90.00 |
| A600      | Best® Keyway Small Format Interchangeable Core Only 6-or 7-Pin | \$73.00     | \$73.00 |
| 2802      | Schlage° "C" Keyway Cylinder 6-Pin - 0-bitted or Keyed Random  | \$0.00      | \$90.00 |

|    | OPTION   |     |        |
|----|--|-----|--------|
| B- | Prefix for SFIC Core Prep for Key-in-Lever Trim, Less Core | ADD | \$0.00 |

| MODEL#         | PRODUCT DESCRIPTION                             | BLACK    |
|----------------|---|----------|
| RETROFIT KIT:  |   |          |
| ECK2           | Replacement Metal End Cap                       | \$61.00  |
| STRIKES:       |   |          |
| 702            | V.R. Bottom Strike for Pullman Latch (Optional) | \$50.00  |
| 757F           | Rim Strike (Panic and Fire Devices)             | \$92.00  |
| 790            | V.R. Bottom Strike for Deadbolt                 | \$50.00  |
| 791            | V.R. Top Roller Strike                          | \$98.00  |
| 793            | Rim Strike for Doors Pairs (optional)           | \$81.00  |
| 794            | V.R. Bottom Strike for Deadbolt (optional)      | \$50.00  |
| 797            | V.R. Top Bracket (optional)                     | \$7.00   |
| SHIM KITS TO C | LEAR GLASS MOLDINGS:                            |          |
| 223            | 1/4" Shim Kit for Rim Device                    | \$84.00  |
| 224            | 1/4" Shim Kit for V.R. Device                   | \$127.00 |

| MODEL#              | PRODUCT DESCRIPTION       | 689 691<br>693 695 |
|---------------------|---------------------------|--------------------|
| EXTENSION RODS:     |                           |                    |
| 2010-2              | 2" Extension              | \$61.00            |
| 2010-6              | 6" Extension              | \$78.00            |
| 2010-12             | 12" Extension \$95.00     |                    |
| DOGGING KEY 60-7000 | <b>-1131:</b> (no finish) | \$2.00             |

## Mullions



| MODEL#              | PRODUCT DESCRIPTION                          | 600        |
|---------------------|--|------------|
| REMOVABLE MULLIONS: |  |            |
| M200                | Steel Mullion - Panic Rated x 7'2"           | \$910.00   |
| M200F               | Steel Mullion – 3 Hour Fire Rated x 7'2"     | \$1,266.00 |
| M200F               | Steel Mullion – 3 Hour Fire Rated x 10'      | \$1,288.00 |
| M200SM              | Split Mullion - Steel Panic Rated x 8'       | \$1,155.00 |
| KEYED REMOVABLE MUL | LIONS:                                       |            |
| KRM200              | Steel Mullion - Panic Rated x 7'2"           | \$1,513.00 |
| KRM200F             | Steel Mullion – 1-1/2 Hour Fire Rated x 7'2" | \$1,828.00 |
| KRM200SM            | Split Mullion - Steel Panic Rated x 8'       | \$1,706.00 |

#### NOTES:

Cylinders ordered separately, not included with KRM mullions.

Mullions longer than 8' must be ordered as fire rated option x 10' length. Fire rating is valid only up to 96".

| MODEL                 | PRODUCT DESCRIPTION  | CYLINDER<br>LENGTH | COLLAR<br>SIZE | ALL FINISHES |
|-----------------------|--|--------------------|----------------|--------------|
| MORTISE CYLINDERS FOR | KRM SERIES: (Cylinders are not included with mullions, must be         | ordered separate   | ely)           |              |
| 2153                  | Standard Cylinder 6-Pin  | 1-1/8"             | 1765.312       | \$104.00     |
| A620                  | Best° Keyway Small Format Interchangeable Core Cylinder<br>6-Pin       | 1-1/4"             | 1765.500       | \$177.00     |
| A620                  | Best® Keyway Small Format Interchangeable Core Cylinder<br>6- or 7-Pin | 1-3-8"             | 1765.563       | \$177.00     |
| 2553*                 | Schlage* "C" Keyway Cylinder 6-Pin - 0-bitted or Keyed<br>Random       | 1-1/8"             | 1765.312       | \$104.00     |

**NOTE:** Cylinder collars are furnished at no charge when ordered with cylinder. Specify collar size when ordering. \*2553 only available in 606, 612, 613 and 626 finishes.

| MODEL/PART#  | PRODUCT DESCRIPTION                         | LIST PRICE |
|--------------|---|------------|
| M203         | Door Frame Spacer Block                     | 649.00     |
| M204         | Door Frame Angle Bracket                    | \$68.00    |
| 60-7000-0750 | Locking Mechanism for KRM200(F)             | \$652.00   |
| 60-7000-0755 | Top Retainer Pack for KRM200(F)             | \$284.00   |
| 60-7000-0759 | Top Retainer Pack for M200(F) x 7' or 8'    | \$284.00   |
| 60-7000-0760 | Bottom Retainer Pack for KRM200(F)          | \$189.00   |
| 60-7000-0763 | Bottom Retainer Pack for M200(F) x 7' or 8' | \$189.00   |



## 1500 Series Exit Devices



**VARIATIONS:** Exit devices and Trim are priced and ordered separately. In order to determine the full list price of a 1500 series device with trim, it is necessary to add the list price of the device model number and the list price of the trim model number.

STANDARD FINISHES: Products will be furnished only in the following finishes.

| ANSI/BHMA CODE | FINISH DESCRIPTION                      |  |  |  |
|----------------|---|--|--|--|
| BRASS:         |   |  |  |  |
| 605            | Bright Brass, Clear Coated              |  |  |  |
| 606            | Satin Brass, Clear Coated               |  |  |  |
| BRONZE:        |   |  |  |  |
| 611            | Bright Bronze, Clear Coated             |  |  |  |
| 612            | Satin Bronze, Clear Coated              |  |  |  |
| 613E           | Dark Oxidized Satin Bronze - equivalent |  |  |  |

| ANSI/BHMA CODE   | FINISH DESCRIPTION                |  |
|------------------|-----------------------------------|--|
| CHROME:          |                                   |  |
| 626              | Satin Chrome Plated               |  |
| NICKEL:          |                                   |  |
| 619              | Satin Nickel Plated, Clear Coated |  |
| STAINLESS STEEL: |                                   |  |
| 629              | Bright Stainless Steel            |  |
| 630              | Satin Stainless Steel             |  |
| PAINTED:         |                                   |  |
| 693              | Black Painted                     |  |
| BSP              | Black Suede Powder Coat           |  |
| WSP              | White Suede Powder Coat           |  |

**CYLINDERS:** Keyed trim priced less cylinder, the list price of the cylinder must be added if cylinders are required. Specify cylinder and cylinder collar with collar size.

| PRODUCT DESCRIPTION  | ADD     |
|--|---------|
| <b>DUST GUARD:</b> Prefix "D" to model number (refer to catalog for available cylinders)   | \$69.00 |
| SLEEVE NUTS: Factory orders only for exact quantity  |         |
| Rim, Mortise and CVR   | \$22.00 |
| UL Rim, Mortise and CVR  | \$37.00 |
| Surface Vertical Rod (SVR)   | \$37.00 |
| UL Surface Vertical Rod (SVR)  | \$37.00 |
| REINFORCED CROSSBAR:   | \$73.00 |
| 48" CROSSBAR   | \$83.00 |
| ABRASIVE COATING: On Crossbar (ABC)  | \$73.00 |
| Door Thickness: Doors over 2-1/4"  | \$61.00 |
| <b>REFLECTION LEVERS:</b> The following levers are no longer available in 629 and 630 finishes, TT, TU, TV, TW, TX, TY, UW, UX, TZ, TG, TJ, TK, TO, TE, TI and TD. | _       |

When Ordering: Specify design, hand and finish.

## 1500 Series Exit Devices - How To Order



| 15 | x                       | 0 | Suffix   | Size                        | Finish       | Other Info                                 |
|----|-------------------------|---|--|-----------------------------|--------------|--|
|    | Third Digit:            |   | Mechanical Feature:                                    | Size:                       | See Page 173 | Other Information:                         |
|    | <b>"0"</b> - Rim Device |   | "E"  | (DOW=Door<br>Opening Width) |              | Door Hand                                  |
|    | - 11111 201100          |   | Fire Exit Device                                       |                             |              | All devices and lever                      |
|    | "1" - SVR Device        |   |  | <b>"36"</b>                 |              | handle trim.                               |
|    |                         |   | "K5"   | 30" to 36" DOW              |              |  |
|    | "2" - CVR Device        |   | Mortise Device, EO or Entry by Key with/               |                             |              | Door Thickness                             |
|    |                         |   | without Rigid Knob.                                    | "48"                        |              | over 1-3/4" (45mm).                        |
|    | "3" - Mortise           |   |  | 36" to 48" DOW              |              |  |
|    | Device                  |   | "K8"   |                             |              | Fastener Options                           |
|    |                         |   | Mortise Device, Entry by Knob.                         |                             |              | Torx® security screws,                     |
|    |                         |   | W 5"   |                             |              | SNB (wood, composite or unreinforced metal |
|    |                         |   |  |                             |              | doors).                                    |
|    |                         |   | Mortise Device, Entry by Key with/without Rigid Lever. |                             |              | doors).                                    |
|    |                         |   | Migid Level.   |                             |              | Specialty Cylinders &                      |
|    |                         |   | "L8"   |                             |              | Components                                 |
|    |                         |   | Mortise Device, Entry by Lever.                        |                             |              | Components                                 |
|    |                         |   | ,                |                             |              |  |
|    |                         |   | "T5"   |                             |              |  |
|    |                         |   | Mortise Device with Thumbpiece Trim                    |                             |              |  |
|    |                         |   |  |                             |              |  |
|    |                         |   | "T8"   |                             |              |  |
|    |                         |   | Mortise Device, Active Thumbpiece Trim.                |                             |              |  |
|    |                         |   |  |                             |              |  |
|    |                         |   |  |                             |              |  |

**NOTE:** Vertical rod exit devices are 7' standard.

Panic Rated use rod extensions up to 10'.

Fire Rated use rod extensions up to 8'.

## 1500 Series Exit Devices



| MODEL#  | PRODUCT DESCRIPTION 605 606 611 612 613E 619 626 629 630 693 BSP |            |
|---|--|------------|
| RIM:  |  |            |
| 1500  | Panic Rated  | \$2,542.00 |
| 1500F   | Fire Rated   | \$2,781.00 |
| SURFACE VERT  | FICAL ROD:   |            |
| 1510  | Panic Rated  | \$3,002.00 |
| 1510F   | Fire Rated   | \$3,241.00 |
| CONCEALED V   | ERTICAL ROD:   |            |
| 1520  | Panic Rated  | \$3,196.00 |
| 1520F   | Fire Rated   | \$3,435.00 |
| MORTISE:  |  |            |
| 1530  | Panic Rated  | \$2,875.00 |
| 1530F   | Fire Rated   | \$3,114.00 |
| OPTION:   |  |            |
| Bottom Pullman Latch for 1510 SVR Exit Device ADD \$45.00 |  |            |

**When Ordering:** Specify width, hand and finish. Specify height for vertical rods.

## Escutcheon Trims For 1500 Series Rim, Vertical Rod And Cvr Devices (All Trims Priced Less Cylinder)



| MODEL# | PRODUCT DESCRIPTION  | 605 606 611 <sup>2</sup> 612 613E 619<br>626 <sup>1</sup> 629 <sup>1</sup> 630 <sup>1</sup> 693 BSP WSP |  |
|--------|--|---|--|
| 620F   | Blank Escutcheon   | \$/0/ 00  |  |
| 621F   | Escutcheon x Cylinder  | \$494.00  |  |
| 626F   | Lever x Escutcheon x Cylinder<br>AR-AU-CR-JN-MO-PB-PN-VI-HA* |   |  |
| 627F   | Lever x Escutcheon x Cylinder<br>AR-AU-CR-JN-MO-PB-PN-VI-HA* | \$713.00  |  |
| 628F   | Lever x Escutcheon<br>AR-AU-CR-JN-MO-PB-PN-VI-HA*            | \$715.00  |  |
| 629F   | Lever x Escutcheon<br>AR-AU-CR-JN-MO-PB-PN-VI-HA*            |   |  |
| 630F   | Blank Escutcheon   | 6717.00   |  |
| 631F   | Escutcheon x Cylinder  | \$317.00  |  |
| 632F   | Pull x Escutcheon x Cylinder                                 | \$494.00  |  |
| 633F   | Pull x T.P. x Escut. x Cyl.                                  | \$619.00  |  |
| 634F   | Pull x Escutcheon  | \$494.00  |  |
| 635F   | Pull x T.P. x Escutcheon                                     | \$619.00  |  |

<sup>\*</sup>See the Variations page for HA price add.

#### WITH REFLECTIONS® LEVER DESIGNS:

| MODEL# | PRODUCT DESCRIPTION           | 605 606 611 612 613E<br>619 626¹629¹ 630¹ BSP WSP |
|--------|-------------------------------|---|
| 626F   | Lever x Escutcheon x Cylinder |   |
| 627F   | Lever x Escutcheon x Cylinder | \$713.00  |
| 628F   | Lever x Escutcheon            | \$715.00  |
| 629F   | Lever x Escutcheon            |   |

<sup>1.</sup> Escutcheon is plated to simulate Stainless Steel. See the Variations page for details.

**NOTE:** Cylinder reference indicates function only, all trims are **less cylinder**. See Page 178 if cylinders are required.

<sup>1.</sup> Escutcheon is plated to simulate Stainless Steel.

<sup>2. 611</sup> finish is not available on 630, 660 and 670 Series Trims.

## Escutcheon Trims For 1530 Series Mortise Devices (All Trims Priced Less Cylinder)



| MODEL# | PRODUCT DESCRIPTION   | 605 606 611 <sup>2</sup> 612<br>613E 619 626 <sup>1</sup><br>629 <sup>1</sup> 630 <sup>1</sup> 693 BSP WSP |
|--------|---|--|
| 620F   | Blank Escutcheon – Exit Only - Lever/Knob Prep  | \$494.00   |
| 630F   | Blank Escutcheon – Exit Only - Pull Handle Prep   | \$317.00   |
| 634F   | Pull x Escutcheon – Dummy Trim Pull Plate   | \$404.00   |
| 651F   | Escutcheon x Cylinder – Nightlatch  | \$494.00   |
| 356F   | Lever x Escutcheon x Cylinder – Classroom<br>AR-AU-CR-JN-MO-PB-PN-VI-HA³                      | 6717.00  |
| 358F   | Lever x Escutcheon – Passage and Dummy Rigid Lever<br>AR-AU-CR-JN-MO-PB-PN-VI-HA <sup>3</sup> | \$713.00   |
| 661F   | Escutcheon x Cylinder – Nightlatch  | \$317.00   |
| 662F   | Pull x Escutcheon x Cylinder – Nightlatch x Pull  | \$494.00   |
| 673F   | Pull x T.P. x Escutcheon x Cylinder – Classroom/T-Piece                                       | 6/10.00  |
| 675F   | Pull x T.P. x Escutcheon – Passage/T-Piece  | \$619.00   |

#### WITH REFLECTIONS® LEVER DESIGNS:

| MODEL# | PRODUCT DESCRIPTION                                | 605 606 611 612 613E 619<br>626¹ 629¹ 630¹ BSP WSP |
|--------|--|--|
| 356F   | Lever x Escutcheon x Cylinder – Classroom          | \$713.00   |
| 358F   | Lever x Escutcheon – Passage and Dummy Rigid Lever | \$713.00   |

<sup>1.</sup> Escutcheon is plated to simulate Stainless Steel. See the Variations page for details.

**NOTE:** Cylinder reference indicates function only, all trims are **less cylinder**. See Page 178 for cylinders if cylinders are required.

When Ordering: Specify design, hand and finish.

<sup>2. 611</sup> finish is not available on 630, 660 and 670 Series Trims.

<sup>3.</sup> See page 169 for HA lever add

## Cylinders



| MODEL#        | PRODUCT DESCRIPTION  | *ALL<br>FINISHES |
|---------------|--|------------------|
| IM CYLINDERS  | FOR 620F, 630F SERIES TRIM:  | '                |
| 1109          | Standard Cylinder 6-Pin  | \$104.00         |
| 1109          | Standard Cylinder 7-Pin  | \$106.00         |
| 1709          | CMK Cylinder 6-Pin   | \$120.00         |
| 1709          | CMK Cylinder 7-Pin   | \$122.00         |
| 1193          | Large Format Interchangeable Core Cylinder 6-Pin                       | \$187.00         |
| 1193          | Large Format Interchangeable Core Cylinder 7-Pin                       | \$189.00         |
| 5109          | Security Cylinder 6-Pin  | \$409.00         |
| 5109          | Security Cylinder 7-Pin  | \$413.00         |
| U5109         | High Security Cylinder 6-Pin   | \$547.00         |
| U5109         | High Security Cylinder 7-Pin   | \$551.00         |
| 5193          | Security Large Format Interchangeable Core Cylinder 6-Pin              | \$506.00         |
| 5193          | Security Large Format Interchangeable Core Cylinder 7-Pin              | \$510.00         |
| K300          | Yale° KeyMark° Cylinder 6- or 7-Pin                                    | \$131.00         |
| K840          | Yale KeyMark Large Format Interchangeable Core Cylinder 6-Pin or 7-Pin | \$225.00         |
| K640          | Yale KeyMark Small Format Interchangeable Core Cylinder 6- or 7-Pin    | \$219.00         |
| A640          | Best® Keyway Small Format Interchangeable Core Cylinder 6- or 7-Pin    | \$177.00         |
| 2109          | Schlage® "C" Keyway Cylinder 6-Pin - 0-bitted or Keyed Random          | \$104.00         |
| ORTISE CYLINI | DERS 350F, 650F, 660F, 670F SERIES TRIM:                               | ,                |
| 2153          | Standard Cylinder 6-Pin  | \$104.00         |
| 2153          | Standard Cylinder 7-Pin  | \$106.00         |
| 2196          | Large Format Interchangeable Core Cylinder 6-Pin                       | \$187.00         |
| 2197          | Large Format Interchangeable Core Cylinder 7-Pin                       | \$189.00         |
| 5153          | Security Cylinder 6-Pin  | \$409.00         |
| 5153          | Security Cylinder 7-Pin  | \$413.00         |
| U5153         | High Security Cylinder 6-Pin   | \$547.00         |
| U5153         | High Security Cylinder 7-Pin   | \$551.00         |
| 5196          | Security Large Format Interchangeable Core Cylinder 6-Pin              | \$506.00         |
| 5197          | Security Large Format Interchangeable Core Cylinder 7-Pin              | \$510.00         |
| K100          | Yale® KeyMark® Cylinder 6- or 7-Pin                                    | \$121.00         |
| K820          | Yale KeyMark Large Format Interchangeable Core Cylinder 6-Pin or 7-Pin | \$225.00         |
| K620          | Yale KeyMark Small Format Interchangeable Core Cylinder 6-Pin or 7-Pin | \$219.00         |
| A620          | Best® Keyway Small Format Interchangeable Core Cylinder 6- or 7-Pin    | \$177.00         |

<sup>\*</sup>Rim cylinders not available in 629 or 630 finishes.

**NOTES:** Cylinder rings/collars furnished at no charge when ordered with cylinder.

Specify ring/collar size when ordering.

Yale\* KeyMark\* and Security products are priced separately. The cylinders are not discounted the same as the trim.

## 1500 Series Miscellaneous



| MODEL#        | PRODUCT DESCRIPTION                                 | ALL<br>FINISHES |
|---------------|---|-----------------|
| STRIKES:      |   |                 |
| 702           | Floor Strike (for bottom Pullman Latch, optional)   | \$F0.00         |
| 712           | Strike for overlapping astragal (optional for 1530) | \$50.00         |
| 718           | Open Back Strike (optional)                         | \$221.00        |
| 790           | Bottom Deadbolt Strike                              | \$50.00         |
| 791           | Upper Latch Strike                                  | \$98.00         |
| 793           | Rim Strike (optional)                               | \$81.00         |
| 794           | Bottom Deadbolt Strike (optional)                   | \$50.00         |
| 797           | Bracket for Flush Doors (optional)                  | \$7.00          |
| 798           | ANSI Universal Strike (for 1530)                    | \$50.00         |
| 799           | Rim Strike  | \$104.00        |
| 202           | Strike Box (optional)                               | \$2.00          |
| MORTISE LOCKS | ):  |                 |
| 15KF          | Mortise Lock Knob or Pull Trim, F01-F02-F03         |                 |
| 15LF          | Mortise Lock Lever Trim, F01-F02-F03                |                 |
| 18KF          | Mortise Lock Knob Trim, F08                         | \$1,044.00      |
| 18LF          | Mortise Lock Lever Trim, F08                        |                 |
| 18TF          | Mortise Lock Thumbturn Trim, F05                    |                 |
| EXTENSION ROD | OS:   |                 |
| 7010-2        | 2" Extension  | \$104.00        |
| 7010-6        | 6" Extension  | \$119.00        |
| 7010-12       | 12" Extension                                       | \$134.00        |
| 7010-24       | 24" Extension                                       | \$158.00        |

## Removable Mullions



| MODEL#         | PRODUCT DESCRIPTION                          | 600        |
|----------------|--|------------|
| REMOVABLE MULL | IONS:  |            |
| M200           | Steel Mullion – Panic Rated x 7'2"           | \$910.00   |
| M200F          | Steel Mullion – 3 Hour Fire Rated x 7'2"     | \$1,266.00 |
| M200F          | Steel Mullion – 3 Hour Fire Rated x 10'      | \$1,288.00 |
| M200SM         | Split Mullion - Steel Panic Rated x 8'       | \$1,155.00 |
| KEYED REMOVABL | E MULLIONS:                                  |            |
| KRM200         | Steel Mullion – Panic Rated x 7'2"           | \$1,513.00 |
| KRM200F        | Steel Mullion – 1-1/2 Hour Fire Rated x 7'2" | \$1,828.00 |
| KRM200F        | Steel Mullion – 1-1/2 Hour Fire Rated x 10'  | \$1,851.00 |
| KRM200SM       | Split Mullion - Steel Panic Rated x 8'       | \$1,706.00 |

#### **NOTES:**

Cylinders ordered separately, not included with KRM mullions.

Mullions longer than 8' must be ordered as fire rated option x 10' length. Fire rating is valid only up to 96".

|            |   | CYLINDER      | COLLAR SIZE   | ALL      |
|------------|---|---------------|---------------|----------|
| MODEL      | PRODUCT DESCRIPTION   | LENGTH        | STD. MULLION  | FINISHES |
| MORTISE C' | YLINDERS FOR KRM SERIES: (CYLINDERS ARE NOT INCLUDED WITH MULLIONS, M | UST BE ORDERE | D SEPARATELY) |          |
| 2153       | Standard Cylinder 6-Pin   | 1-1/8''       | 1765.312      | \$104.00 |
| 2153       | Standard Cylinder 7-Pin   | 1-1/4''       | 1765.500      | \$106.00 |
| 2196       | Large Format Interchangeable Core Cylinder 6-Pin                      | 1-1/2"        | 1765.750      | \$187.00 |
| 2197       | Large Format Interchangeable Core Cylinder 7-Pin                      | 1-11/16"      | 1765.844      | \$189.00 |
| 5153       | Security Cylinder 6-Pin   | 1-1/8''       | 1765.312      | \$409.00 |
| 5153       | Security Cylinder 7-Pin   | 1-1/4''       | 1765.500      | \$413.00 |
| 5196       | Security Large Format Interchangeable Core Cylinder 6-Pin             | 1-1/2"        | 1765.750      | \$506.00 |
| 5197       | Security Large Format Interchangeable Core Cylinder 7-Pin             | 1-11/16"      | 1765.844      | \$510.00 |
| K100       | Yale® KeyMark® Cylinder 6- or 7-Pin                                   | 1-1/8''       | 1765.312      | \$121.00 |
| K100       | Yale® KeyMark® Cylinder 6- or 7-Pin                                   | 1-1/4''       | 1765.500      | \$121.00 |
| K100       | Yale® KeyMark® Cylinder 6- or 7-Pin                                   | 1-1/2"        | 1765.750      | \$257.00 |
| K820       | Yale® KeyMark® Large Format Interchangeable Core Cylinder 6-Pin       | 1-1/2"        | 1765.750      | \$225.00 |
| K820       | Yale® KeyMark® Large Format Interchangeable Core Cylinder 7-Pin       | 1-11/16"      | 1765.844      | \$223.00 |
| K620       | Yale® KeyMark® Small Format Interchangeable Core Cylinder 6-Pin       | 1-1/4''       | 1765.500      | \$219.00 |
| K620       | Yale® KeyMark® Small Format Interchangeable Core Cylinder 6- or 7-Pin | 1-3-8"        | 1765.563      | \$219.00 |
| A620       | Best® Keyway Small Format Interchangeable Core Cylinder 6-Pin         | 1-1/4"        | 1765.500      | \$177.00 |
| A620       | Best® Keyway Small Format Interchangeable Core Cylinder 6- or 7-Pin   | 1-3-8"        | 1765.563      | \$177.00 |
| 2553*      | Schlage® "C" Keyway Cylinder 6-Pin - 0-bitted or Keyed Random         | 1-1/8''       | 1765.312      | \$104.00 |

**NOTE:** Cylinders ordered separately, not included with KRM mullions

<sup>\*2553</sup> only available in 606, 612, 613 and 626 finishes.

| MODEL/PART#  | PRODUCT DESCRIPTION                         | LIST PRICE |
|--------------|---|------------|
| M203         | Door Frame Spacer Block                     | \$68.00    |
| M204         | Door Frame Angle Bracket                    | \$68.00    |
| 60-7000-0750 | Locking Mechanism for KRM200(F)             | \$652.00   |
| 60-7000-0755 | Top Retainer Pack for KRM200(F)             | 6007.00    |
| 60-7000-0759 | Top Retainer Pack for M200(F) x 7' or 8'    | \$284.00   |
| 60-7000-0760 | Bottom Retainer Pack for KRM200(F)          | 6100.00    |
| 60-7000-0763 | Bottom Retainer Pack for M200(F) x 7' or 8' | \$189.00   |

# 5800 Series Cast Iron Door Closers



## **STANDARD FINISHES:** Products will be furnished only in the following finishes.

| ANSI/BHMA CODE | FINISH DESCRIPTION      |
|----------------|-------------------------|
| 689            | Aluminum Painted        |
| 690            | Dark Bronze Painted     |
| BSP            | Black Suede Powder Coat |

## Adjustable Sizes 1 thru 6

| MODEL#      | PRODUCT DESCRIPTION  | CASE<br>QUANTITY | APPROX.<br>SHIPPING<br>WT. LBS. EACH | LIST PRICE |
|-------------|--|------------------|--------------------------------------|------------|
| NON-HOLD OP | EN:  |                  |                                      |            |
| 5801        | Regular, Parallel, Top Jamb to 3" Reveal                     | 3                | 12                                   | \$588.00   |
| 5801DL      | Regular, Parallel, Top Jamb to 3" Reveal with Delayed Action | 3                | 12                                   | \$650.00   |
| 5821        | Stop Only  | 3                | 14                                   | \$669.00   |
| 5831        | Stop Only with Spring  | 3                | 14                                   | \$855.00   |
| HOLD OPEN:  | HOLD OPEN:   |                  |                                      |            |
| 5811        | Regular, Parallel, Top Jamb to 2-3/4" Reveal                 | 3                | 12                                   | \$636.00   |
| 5821T       | Holder/Stop Thumbturn  | 3                | 14                                   | \$717.00   |
| 5831T       | Holder/Stop Thumbturn with Spring                            | 3                | 14                                   | \$903.00   |

Note: Sleeve Nuts furnished standard with all models. For heavy-duty parallel rigid arm applications, specify 5821 or 5821T, stop is removable.

## **ACCESSORIES AND PARTS**

| MODEL#      | PRODUCT DESCRIPTION                        | LIST PRICE |
|-------------|--|------------|
| DROP PLATES | :  |            |
| 5800RDP     | Narrow Frame Drop Plate (Regular Arm)      | \$124.00   |
| 5800PDP     | Narrow Top Rail Drop Plate (Parallel Arm)  | \$124.00   |
| COVER:      |  |            |
| 5800COV     | Cover Only                                 | \$41.00    |
| SCREW PACK  | S:   |            |
| 5800SP      | Screw Pack                                 | \$14.00    |
| SN-134      | Sleeve Nuts Only 1-3/4" Door               | \$9.20     |
| TBGN134-47  | Through-Bolts and Grommet Nuts 1-3/4" Door | \$20.90    |

<sup>\*</sup>No charge when ordered with closer.

| MODEL#  | PRODUCT DESCRIPTION    | LIST PRICE |
|---------|------------------------|------------|
| 2730KIT | Door Saver Spring Stop | \$169.00   |
| 293BSS  | Blade Stop Spacer      | \$31.00    |

Specify finish.



## 4400 Series Institutional Door Closers



#### **FINISHES AND FASTENERS**

| ANSI/BHMA CODE | FINISH DESCRIPTION                      |
|----------------|---|
| 600            | Primed for Painting                     |
| 613E           | Dark Oxidized Satin Bronze - equivalent |
| 689            | Aluminum Painted                        |
| 690            | Dark Bronze Painted                     |
| 691            | Light Bronze Painted                    |
| 693            | Black Painted                           |
| 694            | Medium Bronze Painted                   |
| 696            | Satin Brass Painted                     |
| BSP            | Black Suede Powder Coat                 |
| WSP            | White Suede Powder Coat                 |

| ADDITIONAL FINISHING CHARGES 605, 606, 611, 612, 625, 626 |          |
|---|----------|
| Arm   | \$459.00 |
| *Cover - Metal  | \$315.00 |
| Drop Plates   | \$276.00 |
| Sleeve Nuts   | \$43.00  |
| Soffit Plates   | \$149.00 |

<sup>\*</sup>Metal Cover suffix "M" to closer model number. Cost of metal cover included in plating charge.

| ANSI/BHMA CODE | FINISH DESCRIPTION          |
|----------------|-----------------------------|
| 605^           | Bright Brass, Clear Coated  |
| 606^           | Satin Brass, Clear Coated   |
| 611^           | Bright Bronze, Clear Coated |
| 612^           | Satin Bronze, Clear Coated  |
| 625^           | Bright Chrome Plated        |
| 626^           | Satin Chrome Plated         |

Closer bodies and plastic covers are available in waterborne acrylic finishes; arms and metal covers are available in powder coat or plated finishes.

<sup>^</sup> Plated finish; metal cover required

| DOOR CLOSER PAINT (PRICE PER CAN) |   |                                 |               |  |
|-----------------------------------|---|---------------------------------|---------------|--|
| MODEL#                            | PRODUCT DESCRIPTION                     | APPROX.<br>SHIPPING<br>WT. LBS. | LIST<br>PRICE |  |
| 1A                                | Aluminum Spray<br>Paint (689)           | 8                               |               |  |
| 2B                                | Light Bronze Spray<br>Paint (691)       | 8                               | ¢E1.00        |  |
| 5S                                | Dark Bronze Spray (STAT)<br>Paint (690) | 8                               | \$51.00       |  |
| 6SB                               | Gold Spray Paint<br>(696)               | 8                               |               |  |

| PRODUCT OPTIONS  | ADD              |
|--|------------------|
| SPECIAL FINISHES:  |                  |
| Contact factory for availability   | Net add          |
| 50 piece minimum order for non-standard sprayed or powder coat finishes  | \$52.00 per item |
| Additional charge per item (surface closer, stop/holder, pivot, etc ) will be added to net/net charge  |                  |
| <b>6FIN</b> - Sprayed Finish Samples   | \$51.00          |
| <b>600</b> special rust inhibiting prime coat.   | \$51.00          |
| LEAD-LINED METAL COVER: (4400M only)   | \$258.00         |
| *GROMMET NUTS: Suffix "TBGN" to model number (1-3/8", 1-3/4" doors)  |                  |
| Ordered with closer - PKG of 4 each  | N/C              |
| *SLEEVE NUTS: Bolts excluded   |                  |
| Ordered with closer - Steel base material - PKG of 4 each  | \$2.00           |
| Ordered with closer or separately - Stainless Steel - PKG of 4 each (1-3/4" door only)   | \$134.00         |
| *SECURITY TORX" HEAD SCREWS: Standard sizes only - each screw (machine screws only - no self-drilling/self-tapping or wood screws available) | \$1.00           |
| TORX* TOOL KIT #20-0040-0868-005   |                  |
| Includes one handle/driver and six bits; T10, T15, T20, T25, T27 and T30   |                  |
| <b>NOTE:</b> Furnished no charge with first 30 closers.  | \$261.00         |
| Another kit furnished with each additional 50 closers.   |                  |

<sup>\*</sup>See Page 186 for packages.

Refer to Page 186 for Torx® screw packages.

# Series 4400, 4400S Closers



## 4400 SERIES CLOSER - Adjustable Sizes 1 thru 6

## (6 per case)

| MODEL#      | PRODUCT DESCRIPTION                                     | APPROX. SHIPPING<br>WT. LBS. | LIST PRICE |
|-------------|---|------------------------------|------------|
| NON-HOLD OP | EN:   |                              |            |
| 4400        | Tri-packed (regular, parallel or top jamb to 3" reveal) | 13                           |            |
| TJS4400     | Top Jamb Only Reveals 0-3" (Handed)                     | 13                           | \$756.00   |
| TJ4400      | Top Jamb Only Reveals 2-3/4" to 7" (to 150°)            | 13                           |            |
| TJL4400     | Top Jamb Only Reveals 2-3/4" to 7" (to 180°)            | 13                           |            |
| PR4400      | Parallel Rigid Arm                                      | 13                           | \$789.00   |
| 4480        | Regular Low Profile Arm                                 | 13                           | \$756.00   |
| PA4480      | Parallel Low Profile Arm                                | 13                           | \$756.00   |
| 4400ST      | Pull Side Slide Track                                   | 13                           |            |
| P4400ST     | Push Side Slide Track                                   | 13                           | 60/0.00    |
| 4440ST      | Pull Side Low Profile Slide Track                       | 13                           | \$848.00   |
| P4440ST     | Push Side Low Profile Slide Track                       | 13                           |            |
| 4420        | Stop Only   | 14                           | \$846.00   |
| 4430        | Stop Only with Spring                                   | 15                           | \$1,067.00 |
| ^UNI4400    | UNI Stop™ Door Control                                  | 15                           | \$1,127.00 |
| *UNIJ4400   | Top Jamb UNI Stop™ Door Control                         | 15                           | \$1,192.00 |
| HOLD OPEN:  |   |                              |            |
| 4410        | Tri-packed (regular, parallel or top jamb to 3" reveal) | 13                           |            |
| TJ4410      | Top Jamb Only Reveals 2-3/4" to 6-3/4" (to 150°)        | 13                           | \$823.00   |
| TJL4410     | Top Jamb Only Reveals 2-3/4" to 6-3/4" (to 180°)        | 13                           |            |
| PR4410      | Parallel Rigid Arm (Handed)                             | 13                           | \$870.00   |
| 4410ST      | Pull Side Slide Track                                   | 13                           | <u> </u>   |
| P4410ST     | Push Side Slide Track                                   | 13                           | ¢000.00    |
| 4450ST      | Pull Side Low Profile Slide Track                       | 13                           | \$909.00   |
| P4450ST     | Push Side Low Profile Slide Track                       | 13                           |            |
| 4420T       | Holder/Stop Thumbturn                                   | 14                           | \$932.00   |
| 4430T       | Holder/Stop Thumbturn with Spring                       | 15                           | \$1,153.00 |
| ^UNI4410    | UNI Stop™ Door Control                                  | 15                           | \$1,261.00 |
| *UNIJ4410   | Top Jamb UNI Stop™ Door Control                         | 15                           | \$1,345.00 |

**NOTE:** Sleeve Nuts furnished standard with PR, Holder/Stop, Holder/Stop Spring and UNI Stop™ arms.

| OPTIONS   |     |          |  |
|---|-----|----------|--|
| Delayed Action suffix "DL" to model number  | ADD | \$62.00  |  |
| Double Egress suffix "DE" to Slide Track model number (handed)<br>hinge side only (N/A in Stainless Steel)  | ADD | \$116.00 |  |
| Enhanced Backcheck suffix "EBC" to model number   | ADD | \$48.00  |  |
| Metal Cover suffix "M" to model number (N/A in Stainless Steel)   | ADD | \$24.00  |  |
| ABS Cover suffix "G" to model number  | ADD | \$5.00   |  |
| Offset Soffit Plate prefix "PRO" to model number  | ADD | \$38.00  |  |
| Regular rigid heavy-duty arm prefix "R" to model number TORX* screws not included (N/A in stainless steel). See Page 186 for TORX* screw package. | ADD | \$65.00  |  |

#### 4400S SERIES CORROSION RESISTANT CLOSER:

#### (4 per case)

|              |                                      | • P · · · · ·                | •          |
|--------------|--------------------------------------|------------------------------|------------|
| MODEL#       | PRODUCT DESCRIPTION                  | APPROX. SHIPPING<br>WT. LBS. | LIST PRICE |
| NON-HOLD OPI | EN: Not Tri-Packed                   |                              |            |
| 4400S        | Regular Arm or Top Jamb to 3" Reveal | 14                           |            |
| PA4400S      | Parallel Arm                         | 14                           | \$1,578.00 |
| TJ4400S      | Top Jamb 2-3/4" to 7" Reveal         | 14                           |            |

Stainless Steel Closers not discounted beyond 50%. Excluded from Buying Program.

#### **RETROFIT PLATES FOR 4400 SERIES:**

| MODEL#    | PRODUCT DESCRIPTION         | LIST PRICE |
|-----------|-----------------------------|------------|
| RP44-4040 | Retrofit Plate for LCN 4040 | 6107.00    |
| RP44-4010 | Retrofit Plate for LCN 4010 | \$123.00   |

**When Ordering:** Specify finish. Specify hand, reveal and door width where noted.

## Accessories For Series 4400 Closers



#### **BACK PLATES & DROP PLATES FOR 4400 SERIES CLOSERS**

| MODEL# | PRODUCT DESCRIPTION              | LIST PRICE |
|--------|----------------------------------|------------|
| 486    | Narrow Frame Drop Plate          |            |
| 4860H  | Overhead Door Holder Drop Plate  |            |
| 486JP  | Slide Track Back Plate           | \$128.00   |
| 487    | Low Ceiling Clearance Drop Plate |            |
| 488    | Narrow Top Rail Drop Plate       |            |

## **ACCESSORIES FOR 4400 SERIES CLOSERS:**

| MODEL#     | PRODUCT DESCRIPTION                         | LIST PRICE |
|------------|---|------------|
| *289       | Standard Soffit Plate, Non-Hold Open        | \$39.00    |
| 289A-SS    | Stainless Steel Soffit Plate, Non-Hold Open | \$99.00    |
| *588       | Standard Soffit Plate, Hold Open            | \$39.00    |
| *413A      | Soffit Bracket (Mounting Between Doors)     |            |
| *297       | Narrow Frame/Removable Stop Soffit Plate    | 6// 00     |
| *299       | Blade/Applied Stop Soffit Plate             | \$66.80    |
| *290       | Extra-Clearance Offset Soffit Plate         |            |
| *293L      | Flush Rabbeted Transom Angle Bracket        | \$49.50    |
| *293S      | Spacer Block                                | \$15.30    |
| *589L      | Flush Transom Angle Bracket                 |            |
| *291, 291A | Molded/Bull Nose Trim Bracket               | \$66.80    |
| 292        | Molded/Bull Nose Trim Bracket               |            |
| **6190     | UNI Stop™ Soffit Plate Support Bracket      | \$72.70    |
| 6191       | UNI Stop™ Wide Frame Reinforcing Kit        | \$91.30    |
| 890        | Narrow Frame Support Bracket                | 607.50     |
| 891        | Clearance/Support Blade Stop                | \$83.50    |
| 498        | Standard Drop Corner Bracket                | \$327.80   |
| 2498       | Extra Drop Mounting Bracket                 | \$327.80   |
| COVERS:    |   |            |
| 400P       | 4400 Series Plastic Covers - Sprayed        | \$57.00    |
| 400PG      | 4400 ABS Plastic Covers - Sprayed           | \$66.00    |
| 400M       | 4400 Series Metal Covers - Sprayed          | A05.00     |
| TJ400M     | TJ4400 Metal Covers - Sprayed (Handed)      | \$85.00    |
| 400MP      | 4400 Series Metal Covers - Plated           | A400.00    |
| TJ400MP    | TJ4400 Metal Covers - Plated (Handed)       | \$400.00   |

<sup>\*</sup> No charge when ordered with closer.

<sup>\*\*</sup> Furnished regularly with all Parallel Arm UNI Stop™, no extra. When ordering 6191 in place of 6190, no extra.

# Closer Bodies And Screw Packages



## **CLOSER BODIES:**

| MODEL#   | PRODUCT DESCRIPTION                        | LIST PRICE |
|----------|--|------------|
| 4400LAP  | 4400 Door Closer Body                      | \$591.00   |
| 4400SLAP | 4400S Corrosion Resistant Door Closer Body | \$1,177.00 |

| OPTIONS                                    |     |         |
|--|-----|---------|
| Delayed Action suffix "DL" to model number | ADD | \$62.00 |

#### **SCREW PACKS:**

| MODEL#      | PRODUCT DESCRIPTION                                   | LIST PRICE |
|-------------|---|------------|
| SN-134      | Sleeve Nuts Only 1-3/4" Door                          | \$9.20*    |
| SN-214      | Sleeve Nuts Only 2-1/4" Door                          | \$104.00   |
| SNB134-47   | Sleeve Nuts and Bolts 1-3/4" Door                     | \$29.00    |
| SNB200-47   | Sleeve Nuts and Bolts 2" Door                         |            |
| SNB214-47   | Sleeve Nuts and Bolts 2-1/4" Door                     | \$144.00   |
| SN-134SS    | Stainless Steel Sleeve Nuts Only for 1-3/4" Door      | \$137.00   |
| SNB134SS-47 | Stainless Steel Sleeve Nuts and Bolts for 1-3/4" Door | \$144.00   |
| TBGN138-47  | Through-Bolts & Grommet Nuts 1-3/8" Door              | \$20.90    |
| TBGN134-47  | Through-Bolts & Grommet Nuts 1-3/4" Door              |            |

**NOTE:** Sleeve Nuts furnished standard with PR, Holder/Stop, Holder/Stop Spring and UNI Stop™ arms.

## **TORX® SCREW PACKS:**

| MODEL#  | PRODUCT DESCRIPTION   | LIST PRICE |
|---------|---|------------|
| TX47    | TORX® Screw Pack, Standard  | \$77.00    |
| PRTX47  | TORX® Screw Pack, Parallel Rigid, Holder/Stop or Holder/Stop Spring | \$77.00    |
| RTX47   | TORX® Screw Pack, Regular Rigid Heavy-Duty Arm                      | \$77.00    |
| UNITX47 | TORX <sup>®</sup> Screw Pack, UNI Stop™ Arm                         | \$77.00    |

<sup>\*</sup>For PLATED steel sleeve nuts or sleeve nuts and bolts add \$43.00 to list price.



## **REGULAR, TOP JAMB AND PARALLEL ARMS**

| MODEL#            | PRODUCT DESCRIPTION                             | LIST PRICE |
|-------------------|---|------------|
| Y400-1            | Regular Arm Assembly Non-Hold Open              | \$145.00   |
| 400-1M            | Main Arm  | \$79.00    |
| Y400-111          | Secondary Arm Assembly                          | \$84.00    |
| Y400-1W           | Arm Assembly Less Rod & Shoe                    | \$128.00   |
| Y400-11           | Rod & Shoe Assembly                             | \$56.00    |
| Y400-1A           | J Top Jamb Arm Assembly Non-Hold Open           | \$145.00   |
| 400-1M            | Main Arm  | \$79.00    |
| Y400-121          | Secondary Arm Assembly                          | \$84.00    |
| Y400-1W           | Arm Assembly Less Rod & Shoe                    | \$128.00   |
| Y400-11A          | Rod & Shoe Assembly                             | \$56.00    |
| Y400-1B           | JL Top Jamb Arm Assembly Non-Hold Open          | \$145.00   |
| 400-2M            | Main Arm  | \$79.00    |
| Y400-131          | Secondary Arm Assembly                          | \$84.00    |
| Y400-2W           | Arm Assembly Less Rod and Soffit Plate          | \$128.00   |
| Y400-11B          | Rod & Shoe Assembly                             | \$56.00    |
| Y400-5            | Parallel Arm w/ 289 Soffit Plate, Non-Hold Open | \$145.00   |
| 400-1M            | Main Arm  | \$79.00    |
| Y400-115          | Secondary Arm Assembly                          | \$84.00    |
| Y400-1W           | Arm Assembly Less Rod & Soffit Plate            | \$128.00   |
| Y400-15           | Rod & 289 Soffit Plate Assembly                 | \$56.00    |
| *Y400-5A          | Parallel Arm w/ 289 Soffit Plate, Non-Hold Open | \$145.00   |
| 400-1M            | Main Arm  | \$79.00    |
| *Y400-115A        | Secondary Arm Assembly                          | \$84.00    |
| Y400-1W           | Arm Assembly Less Rod & Soffit Plate            | \$128.00   |
| *Y400-15A         | Rod & 289 Soffit Plate Assembly                 | \$56.00    |
| 400-3             | Regular Hold Open Arm Assembly                  | \$211.00   |
| 400-1M            | Main Arm  | \$79.00    |
| 400-113           | Secondary Arm Assembly                          | \$131.00   |
| 400-3W            | Main Arm & Rod Assembly                         | \$128.00   |
| 400-31            | Adjusting Rod                                   | \$27.00    |
| 400-13            | Holder Shoe & Loop Assembly                     | \$83.00    |
| 400-3A            | J Top Jamb Hold Open Arm Assembly               | \$211.00   |
| 400-1M            | Main Arm  | \$79.00    |
| 400-123           | Secondary Arm Assembly                          | \$131.00   |
| 400-3WA           | Main Arm & Rod Assembly                         | \$128.00   |
| 400-31A           | Adjusting Rod                                   | \$27.00    |
| 400-13            | Holder Shoe & Loop Assembly                     | \$83.00    |
| 400-3B            | JL Top Jamb Hold Open Arm Assembly              | \$211.00   |
| 400-2M            | Main Arm  | \$79.00    |
| 400-133           | Secondary Arm Assembly                          | \$131.00   |
| 400-3WB           | Main Arm & Rod Assembly                         | \$128.00   |
| 400-31B           | Adjusting Rod                                   | \$27.00    |
| 400-13            | Holder Shoe & Loop Assembly                     | \$83.00    |
| 400-8             | Parallel Hold Open Arm Assembly                 | \$211.00   |
| 400-1M            | Main Arm  | \$79.00    |
| 400-118           | Secondary Arm Assembly w/ 588 Soffit            | \$131.00   |
| 400-718<br>400-3W | Main Arm & Rod Assembly                         | \$128.00   |
| 400-377           | Holder Shoe & Loop Assembly                     | \$83.00    |
|                   | I IUIUGI OHUG & LUUP ASSEHIUIY                  | 1 700.00   |
| 400-13<br>400-31B | Adjusting Rod                                   | \$27.00    |

 $<sup>^{\</sup>star}180^{\circ}$  door swing using special template for doors hung on 6" to 8" wide throw hinges

When Ordering: Specify finish.



## **RIGID ARMS**

| MODEL#    | PRODUCT DESCRIPTION                             | LIST PRICE |
|-----------|---|------------|
| R400-1    | Regular Rigid Heavy-Duty Arm Non-Hold Open      | \$221.00   |
| PR400-5   | Parallel Rigid Arm Non-Hold Open                | \$188.00   |
| PR400-8R  | Parallel Rigid Arm Hold Open, Right Hand        | \$257.00   |
| PR400-8L  | Parallel Rigid Arm Hold Open, Left Hand         |            |
| PRO400-5  | Parallel Rigid Offset Arm, Non-Hold Open        | \$226.00   |
| PRO400-8R | Parallel Rigid Offset Arm Hold Open, Right Hand | \$263.00   |
| PRO400-8L | Parallel Rigid Offset Arm Hold Open, Left Hand  |            |

## HOLDER/STOP ARMS (4420, 4420T)

| MODEL#  | PRODUCT DESCRIPTION              | LIST PRICE |
|---------|----------------------------------|------------|
| 4020-5  | Stop Arm Assembly, Non-Hold Open | \$253.00   |
| 4020T-8 | Holder/Stop Arm Assembly         | \$348.00   |
| 4020P   | Hole Plug                        | 617 / 0    |
| 4020S   | Removable Stop                   | \$17.40    |

## **HOLDER/STOP SPRING ARMS (4430, 4430T)**

| MODEL#  | PRODUCT DESCRIPTION                          | LIST PRICE |
|---------|--|------------|
| 4030-5  | Stop with Spring Arm Assembly, Non-Hold Open | \$493.00   |
| 4030T-8 | Holder/Stop Spring Arm Assembly Hold Open    | \$590.00   |
| 4020P   | Hole Plug                                    | \$17.40    |
| 4030KIT | Holder/Stop Spring Kit                       | \$206.00   |



## UNI STOP™ ARMS

| MODEL#  | PRODUCT DESCRIPTION                              | LIST PRICE |
|---------|--|------------|
| 6100-11 | Arm Assembly Non-Hold Open Door Width 28" to 32" |            |
| 6100-13 | Arm Assembly Non-Hold Open Door Width 33" to 41" | \$563.00   |
| 6100-14 | Arm Assembly Non-Hold Open Door Width 42" to 48" |            |
| 6100-1  | Arm Assembly Hold Open Door Width 28" to 32"     |            |
| 6100-3  | Arm Assembly Hold Open Door Width 33" to 41"     | \$711.00   |
| 6100-4  | Arm Assembly Hold Open Door Width 42" to 48"     |            |

## TOP JAMB UNI STOP™ ARMS

| MODEL#   | PRODUCT DESCRIPTION                                       | LIST PRICE |
|----------|---|------------|
| J6100-4  | Arm Assembly Non-Hold Open Frame Reveals 2-1/8" to 3-1/4" |            |
| J6200-4  | Arm Assembly Non-Hold Open Frame Reveals 1/2" to 2"       |            |
| J6400-4  | Arm Assembly Non-Hold Open Frame Reveals 3-3/8" to 4-1/4" |            |
| J6500-41 | Arm Assembly Non-Hold Open Frame Reveals 4-3/8" to 5-3/8" | \$626.00   |
| J6500-42 | Arm Assembly Non-Hold Open Frame Reveals 5-1/2" to 6-3/8" |            |
| J6500-43 | Arm Assembly Non-Hold Open Frame Reveals 6-1/2" to 7-3/8" |            |
| J6600-4  | Arm Assembly Non-Hold Open Frame Reveals 0" to 3/8"       |            |
| J6100-7  | Arm Assembly Hold Open Frame Reveals 2-1/8" to 3-1/4"     |            |
| J6200-7  | Arm Assembly Hold Open Frame Reveals 1/2" to 2"           |            |
| J6400-7  | Arm Assembly Hold Open Frame Reveals 3-3/8" to 4-1/4"     |            |
| J6500-71 | Arm Assembly Hold Open Frame Reveals 4-3/8" to 5-3/8"     | \$798.00   |
| J6500-72 | Arm Assembly Hold Open Frame Reveals 5-1/2" to 6-3/8"     |            |
| J6500-73 | Arm Assembly Hold Open Frame Reveals 6-1/2" to 7-3/8"     |            |
| J6600-7  | Arm Assembly Hold Open Frame Reveals 0" to 3/8"           |            |



## **STAINLESS STEEL ARMS (4400S)**

| MODEL#   | PRODUCT DESCRIPTION                      | LIST PRICE |
|----------|--|------------|
| 400S-1   | Regular Arm Assembly Non-Hold Open (SS)  | \$556.00   |
| 400S-1M  | Main Arm (SS) Assembly                   | \$286.00   |
| 400S-11  | Adjusting Rod and Shoe                   | \$136.00   |
| 400S-111 | Secondary Arm Assembly (SS)              | \$286.00   |
| 400S-1A  | J Top Jamb Arm Assembly Non-Hold Open    | \$556.00   |
| 400S-1M  | Main Arm (SS) Assembly                   | \$286.00   |
| 400S-121 | Secondary Arm Assembly (SS)              | \$280.00   |
| 400S-6   | Parallel Arm Assembly Non-Hold Open (SS) | \$556.00   |
| 400S-1M  | Main Arm (SS) Assembly                   | \$286.00   |
| 400S-16  | Adjusting Rod and Soffit Plate           | \$136.00   |
| 400S-116 | Secondary Arm Assembly (SS)              | \$286.00   |
| 400S-AS  | Arm Shoe Assembly                        | \$76.00    |
| 400S-ES  | Elbow Screw and Washer Assembly          | \$14.00    |

## **LOW PROFILE ARMS (4480)**

| MODEL#   | PRODUCT DESCRIPTION                      | LIST PRICE |
|----------|--|------------|
| 2400-1   | Regular Arm, Low Profile, Non-Hold Open  | \$145.00   |
| 2400-1MR | Main Arm & Adjusting Rod Assembly        | \$128.00   |
| 2400-1TS | Tube & Shoe/Soffit Assembly              | \$56.00    |
| 2400-5   | Parallel Arm, Low Profile, Non-Hold Open | \$145.00   |
| 2400-1MR | Main Arm & Adjusting Rod Assembly        | \$128.00   |
| 2400-5TS | Tube & Soffit 289 Assembly               | \$56.00    |
| 2400-25  | Low Profile, Tri-Pkg, Non-Hold Open      | \$145.00   |

## **LOW PROFILE SLIDE TRACK ASSEMBLIES**

| MODEL#    | PRODUCT DESCRIPTION                      | LIST PRICE |  |
|-----------|--|------------|--|
| 440ST-1T  | Pull Side Slide Track Assy Non-Hold Open | 6270.00    |  |
| 440ST-5T  | Push Side Slide Track Assy Non-Hold Open | \$278.00   |  |
| 440ST-3T  | Pull Side Slide Track Assy Hold Open     | ¢/.17.00   |  |
| 440ST-8T  | Push Side Slide Track Assy Hold Open     | \$417.00   |  |
| 440ST-1A  | Arm Assembly                             | \$152.00   |  |
| 440ST-1AR | Adjusting Rod Assembly                   | 601.00     |  |
| 400ST-1AT | Arm Tube Assembly                        | \$81.00    |  |
| 440SLD    | Slider Assembly Non-Hold Open            | \$146.00   |  |
| 440HSLD   | Slider Assembly Hold Open                | \$202.00   |  |

## Track Assemblies And Parts



## STANDARD SLIDE TRACK ASSEMBLIES

| MODEL#      | PRODUCT DESCRIPTION                              | LIST PRICE |
|-------------|--|------------|
| 400ST-1T    | Pull Side Slide Track Assy Non-Hold Open         |            |
| 400ST-5T    | Push Side Slide Track Assy Non-Hold Open         | \$278.00   |
| 400ST-1T180 | Pull Side Slide Track Assy Non-Hold Open 180°    |            |
| 400ST-3T    | Pull Side Slide Track Assy Hold Open             | ¢/17.00    |
| 400ST-8T    | Push Side Slide Track Assy Hold Open             | \$417.00   |
| 400ST-1A    | Arm Assembly (all except STP)                    | ¢1F2.00    |
| 400STP-1A   | Arm Assembly (STP only)                          | \$152.00   |
| 400PT-DE-1R | Double Egress Arm Assembly Right Hand            | \$278.00   |
| 400PT-DE-1L | Double Egress Arm Assembly Left Hand             | \$218.00   |
| 400ST-1ATR  | Double Egress Arm Tube Assy Right Hand           | \$200.00   |
| 400ST-1ATL  | Double Egress Arm Tube Assy Left Hand            | \$202.00   |
| 400ST-1AT   | Arm Tube Assembly (except STP)                   |            |
| 400ST-1AR   | Adjusting Rod Assembly (all units)               | \$81.00    |
| 400STP-1AT  | Arm Tube Assembly (STP only)                     |            |
| 400STEC     | End Cap Non-Hold Open and Hold Open (2 required) | \$10.80    |
| 400SLD      | Slider Assembly                                  | \$146.00   |
| 400ASR      | Retaining Ring                                   | \$5.00     |
| 400AS       | Arm Stud   | \$10.10    |
| 400ASC      | Arm Stud Clip                                    | \$13.10    |

## **MISCELLANEOUS PARTS**

| MODEL#   | PRODUCT DESCRIPTION                           | LIST PRICE |
|----------|---|------------|
| 1543R    | Jackscrew (holder loop to bracket) Right Hand | \$19.60    |
| 1543L    | Jackscrew (holder loop to bracket) Left Hand  | \$19.60    |
| 455      | Locknut (holder loop to bracket)              | \$18.10    |
| 1554     | Friction Disc (holder loop)                   | \$11.00    |
| 400-AS   | Arm Shoe Assembly                             | \$31.50    |
| 400-HS   | Hex Screw                                     | \$1.70     |
| 400-ES   | Elbow Screw & Washer Assembly                 | \$12.70    |
| 400-MAS  | Main Arm Screw                                | \$12.40    |
| 400-ALAS | Arm Length Adjusting Screw                    | \$9.20     |
| 400-HSS  | Holder Set Screw                              | \$12.40    |

When Ordering: Specify finish. Specify ring/collar size when ordering with cylinder.



## 3000 Series Architectural Door Closers



#### **FINISHES AND FASTENERS**

| ANSI/BHMA CODE | FINISH DESCRIPTION                      |
|----------------|---|
| 600            | Primed for Painting                     |
| 613E           | Dark Oxidized Satin Bronze - equivalent |
| 689            | Aluminum Painted                        |
| 690            | Dark Bronze Painted                     |
| 691            | Light Bronze Painted                    |
| 693            | Black Painted                           |
| 694            | Medium Bronze Painted                   |
| 696            | Satin Brass Painted                     |
| BSP            | Black Suede Powder Coat                 |
| WSP            | White Suede Powder Coat                 |

| ANSI/BHMA CODE | FINISH DESCRIPTION          |
|----------------|-----------------------------|
| 605^           | Bright Brass, Clear Coated  |
| 606^           | Satin Brass, Clear Coated   |
| 611^           | Bright Bronze, Clear Coated |
| 612^           | Satin Bronze, Clear Coated  |
| 625^           | Bright Chrome Plated        |
| 626^           | Satin Chrome Plated         |

Closer bodies and plastic covers are available in waterborne acrylic finishes; arms and metal covers are available in powder coat or plated finishes.

<sup>^</sup> Plated finish; metal cover required

| ADDITIONAL FINISHING CHARGES | 605, 606, 611, 612, 625, 626 |
|------------------------------|------------------------------|
| Arm                          | \$459.00                     |
| *Cover - Metal               | \$315.00                     |
| Drop Plates                  | \$276.00                     |
| Sleeve Nuts                  | \$43.00                      |
| Soffit Plates                | \$149.00                     |

<sup>\*</sup>Metal Cover suffix "M" to closer model number. Cost of metal cover included in plating charge.

| DOOR CLOSER PAINT (PRICE PER CAN) |   |                                 |               |  |
|-----------------------------------|---|---------------------------------|---------------|--|
| MODEL#                            | PRODUCT DESCRIPTION                     | APPROX.<br>SHIPPING<br>WT. LBS. | LIST<br>PRICE |  |
| 1A                                | Aluminum Spray<br>Paint (689)           | 8                               |               |  |
| 2B                                | Light Bronze Spray<br>Paint (691)       | 8                               | ¢Γ1.00        |  |
| 5S                                | Dark Bronze Spray (STAT)<br>Paint (690) | 8                               | \$51.00       |  |
| 6SB                               | Gold Spray Paint<br>(696)               | 8                               |               |  |

| PRODUCT OPTIONS   | ADD              |
|---|------------------|
| SPECIAL FINISHES:   |                  |
| Contact factory for availability  | Net add          |
| 50 piece minimum order for non-standard sprayed or powder coat finishes   | \$52.00 per item |
| Additional charge per item (surface closer, stop/holder, pivot, etc.) will be added to net/net charge   |                  |
| <b>6FIN</b> - Sprayed Finish Samples  | \$51.00          |
| <b>600</b> special rust inhibiting prime coat.  | \$51.00          |
| <b>LEAD-LINED METAL COVER:</b> (3500M series only)  | \$258.00         |
| *GROMMET NUTS: Suffix "TBGN" to model number (1-3/8", 1-3/4", 2-1/4" doors)   |                  |
| Ordered with closer - PKG of 4 each   | N/C              |
| *SLEEVE NUTS: Bolts excluded  |                  |
| Ordered with closer - Steel base material - PKG of 4 each   | \$2.00           |
| Ordered with closer or separately - Stainless Steel - PKG of 4 each (1-3/4" doors only)   | \$134.00         |
| *SECURITY TORX* HEAD SCREWS: Standard sizes only - each screw (machine screws only - no self-drilling/self-tapping or wood screws available)  | \$1.00           |
| TORX° TOOL KIT #20-0040-0868-005 Includes one handle/driver and six bits; T10, T15, T20, T25, T27 and T30 NOTE: Furnished no charge with first 30 closers. Another kit furnished with each additional 50 closers. | \$261.00         |

<sup>\*</sup>See Page 197 for packages.

Refer to Page 197 for Torx® screw packages.

**When Ordering:** Specify finish. Specify ring/collar size when ordering with cylinder.

# Series 3101, 3301 Closers



## 3101 SERIES WITHOUT COVER - Adjustable Sizes 1 thru 6

## (4 per case)

| MODEL#     | PRODUCT DESCRIPTION                                     | APPROX. SHIPPING<br>WT. LBS. | LIST PRICE |  |
|------------|---|------------------------------|------------|--|
| NON-HOLD O | PEN:  |                              |            |  |
| 3101       | Tri-packed (regular, parallel or top jamb to 3" reveal) | 8                            | \$506.00   |  |
| TJ3101     | Top Jamb 2-3/4" to 7" Reveal (to 150°)                  | 8                            | \$500.00   |  |
| PR3101     | Parallel Rigid Arm                                      | 8                            | \$539.00   |  |
| 3181       | Regular Low Profile Arm                                 | 8                            | ¢E04.00    |  |
| PA3181     | Parallel Low Profile Arm                                | 8                            | \$506.00   |  |
| HOLD OPEN: |   |                              |            |  |
| 3111       | Tri-packed (regular, parallel or top jamb to 3" reveal) | 8                            | ¢E77.00    |  |
| TJ3111     | Top Jamb 2-3/4" to 6-3/4" Reveal                        | 8                            | \$573.00   |  |
| PR3111     | Parallel Rigid Arm (Handed)                             | 8                            | \$620.00   |  |

## 3301 SERIES WITH SLIM LINE COVER - Adjustable Sizes 1 thru 6

## (4 per case)

| MODEL#     | PRODUCT DESCRIPTION                                     | APPROX. SHIPPING<br>WT. LBS. | LIST PRICE |
|------------|---|------------------------------|------------|
| NON-HOLD O | PEN:  |                              |            |
| 3301       | Tri-packed (regular, parallel or top jamb to 3" reveal) | 8                            | \$547.00   |
| TJ3301     | Top Jamb 2-3/4" to 7" Reveal                            | 8                            | \$547.00   |
| PR3301     | Parallel Rigid Arm                                      | 8                            | \$580.00   |
| 3381       | Regular Low Profile Arm                                 | 8                            | ¢5/700     |
| PA3381     | Parallel Low Profile Arm                                | 8                            | \$547.00   |
| 3321       | Stop Only   | 9                            | \$637.00   |
| 3331       | Stop Only with Spring                                   | 10                           | \$858.00   |
| ^UNI3301   | UNI Stop™ Door Control                                  | 10                           | \$918.00   |
| *UNIJ3301  | Top Jamb UNI Stop™ Door Control                         | 10                           | \$983.00   |
| HOLD OPEN: |   |                              |            |
| 3311       | Tri-packed (regular, parallel or top jamb to 3" reveal) | 8                            | 6/1/ 00    |
| TJ3311     | Top Jamb 2-3/4" to 6-3/4" Reveal                        | 8                            | \$614.00   |
| PR3311     | Parallel Rigid Arm (Handed)                             | 8                            | \$661.00   |
| 3321T      | Holder/Stop Thumbturn                                   | 9                            | \$723.00   |
| 3331T      | Holder/Stop Thumbturn with Spring                       | 10                           | \$944.00   |
| ^UNI3311   | UNI Stop™ Door Control                                  | 10                           | \$1,052.00 |
| *UNIJ3311  | Top Jamb UNI Stop™ Door Control                         | 10                           | \$1,136.00 |

<sup>\*</sup>When Ordering Specify Reveal. ^When Ordering Specify Door Width.

**NOTE:** Sleeve Nuts furnished standard with PR, Holder/Stop, and Holder/Stop Spring UNI Stop™ arms.

| OPTIONS  |     |         |
|--|-----|---------|
| Delayed Action suffix "DL" to model number       | ADD | \$62.00 |
| Offset Soffit Plate prefix "PRO" to model number | ADD | \$38.00 |
| ABS Plastic Cover suffix "G" to model number     | ADD | \$5.00  |



## 3501 SERIES WITH FULL COVER - Adjustable Sizes 1 thru 6

## (4 per case)

| MODEL#       | PRODUCT DESCRIPTION                                     | APPROX. SHIPPING<br>WT. LBS. | LIST PRICE |  |
|--------------|---|------------------------------|------------|--|
| NON-HOLD OPE | EN:   |                              |            |  |
| 3501         | Tri-packed (regular, parallel or top jamb to 3" reveal) | 8                            | \$553.00   |  |
| TJ3501       | Top Jamb 2-3/4" to 7" Reveal                            | 8                            | \$555.00   |  |
| PR3501       | Parallel Rigid Arm                                      | 8                            | \$586.00   |  |
| 3581         | Regular Low Profile Arm                                 | 8                            | ¢557.00    |  |
| PA3581       | Parallel Low Profile Arm                                | 8                            | \$553.00   |  |
| 3521         | Stop Only   | 14                           | \$643.00   |  |
| 3531         | Stop Only with Spring                                   | 9                            | \$864.00   |  |
| ^UNI3501     | UNI Stop™ Door Control                                  | 9                            | \$924.00   |  |
| *UNIJ3501    | Top Jamb UNI Stop™ Door Control                         | 9                            | \$989.00   |  |
| HOLD OPEN:   |   |                              |            |  |
| 3511         | Tri-packed (regular, parallel or top jamb to 3" reveal) | 8                            | 6/20.00    |  |
| TJ3511       | Top Jamb 2-3/4" to 6-3/4" Reveal                        | 8                            | \$620.00   |  |
| PR3511       | Parallel Rigid Arm (Handed)                             | 8                            | \$667.00   |  |
| 3521T        | Holder/Stop Thumbturn                                   | 14                           | \$729.00   |  |
| 3531T        | Holder/Stop Thumbturn with Spring                       | 9                            | \$950.00   |  |
| ^UNI3511     | UNI Stop™ Door Control                                  | 9                            | \$1,058.00 |  |
| *UNIJ3511    | Top Jamb UNI Stop™ Door Control                         | 9                            | \$1,142.00 |  |

<sup>\*</sup>When Ordering Specify Reveal.

**NOTE:** Sleeve Nuts furnished standard with PR, Holder/Stop, Holder/Stop Spring and UNI Stop™ arms.

| OPTIONS  |     |         |  |
|--|-----|---------|--|
| Delayed Action suffix "DL" to model number   | ADD | \$62.00 |  |
| Plastic Architectural Cover suffix "A" to model number (sprayed only)              | ADD | \$5.00  |  |
| Metal Cover suffix "M" to model number   | ADD | \$10.00 |  |
| ABS Plastic Cover suffix "G" to model number                                       | ADD | \$5.00  |  |
| Metal Architectural Cover suffix "MA" to model number (sprayed or plated finishes) | ADD | \$10.00 |  |
| Offset Soffit Plate prefix "PRO" to model number                                   | ADD | \$38.00 |  |

**When Ordering:** Specify finish and size. Specify hand, reveal and door width where noted.

<sup>^</sup>When Ordering Specify Door Width.

# Accessories For Series 3301, 3501 Closers



### **BACK PLATES & DROP PLATES**

| MODEL# | PRODUCT DESCRIPTION                                   | LIST PRICE |
|--------|---|------------|
| 3146   | Narrow Top Rail/Concealed Door Holder Drop Plate      |            |
| 3148   | Low Ceiling Clearance Drop Plate                      | \$75.00    |
| 3158   | Exposed-Back/Narrow Top Rail Drop Plate               | \$13.00    |
| 3445   | Molded Full Cover Decorative Back Plate               |            |
| 3446   | Exposed-Back Drop Plate Kit                           | \$150.00   |
| 3545   | Eveneral Park Park Dista                              | \$75.00    |
| 3545A  | Exposed-Back Back Plate                               | \$89.00    |
| 3546   |   | \$75.00    |
| 3546A  | Concealed Door Holder Drop Plate                      | \$141.00   |
| 3547   | Louis Colling Colonia and Donat Holden David District |            |
| 3547A  | Low Ceiling Clearance/Overhead Door Holder Drop Plate | \$00.00    |
| 3548   |   | \$89.00    |
| 3548A  | Exposed-Back/Narrow Top Rail Drop Plate               |            |
| 3549   |   | \$150.00   |
| 3549A  | Exposed-Back/Narrow Top Rail Drop Plate Kit           | \$164.00   |

#### **ACCESSORIES**

| MODEL#    | PRODUCT DESCRIPTION                        | LIST PRICE |
|-----------|--|------------|
| BRACKETS: |  | '          |
| *289A     | Standard Soffit Plate Non-Hold Open        | 670.00     |
| *588      | Standard Soffit Plate Hold Open            | \$39.00    |
| *413A     | Soffit Bracket (Mounting Between Doors)    |            |
| *297      | Narrow Frame/Removable Stop Soffit Plate   | \$66.80    |
| *299      | Blade/Applied Stop Soffit Plate            | \$00.00    |
| *290      | Extra-Clearance Offset Soffit Plate        |            |
| *293L     | Flush Rabbeted Transom Angle Bracket       | \$49.50    |
| *293S     | Spacer Block                               | \$15.30    |
| *589L     | Flush Transom Angle Bracket                |            |
| *291      |  | 0// 00     |
| *291A     | Molded/Bull Nose Trim Bracket              | \$66.80    |
| 292       |  |            |
| **6190    | UNI Stop™ Soffit Plate Support Bracket     | \$72.70    |
| 6191      | UNI Stop™ Wide Frame Reinforcing Kit       | \$91.30    |
| 890       | Narrow Frame Support Bracket               | 007.50     |
| 891       | Clearance/Support Blade Stop Spacer Block  | \$83.50    |
| COVERS:   |  |            |
| 3200P     | Plastic Slim Line Cover                    | \$41.00    |
| 3200PG    | ABS Plastic Slim Line Cover                | \$47.00    |
| 3400P     | Plastic Full Cover                         | A.7.00     |
| 3400A     | Optional Plastic Architectural Cover       | \$47.00    |
| 3400PG    | ABS Plastic Full Cover                     | \$54.00    |
| 3400M     | Metal Cover                                | \$57.00    |
| 3400M     | When Ordered with Closer in Place of 3400P | \$10.00    |
| 3400MA    | Optional Metal Architectural Cover         | \$57.00    |
| 3400MA    | When Ordered with Closer in Place of 3400P | \$10.00    |

<sup>\*</sup>No charge when ordered with closer.

When Ordering: Specify finish.

<sup>\*\*</sup> Furnished regularly with all Parallel Arm UNI Stop™ no extra. When ordering 6191 in place of 6190, no extra.

# Closer Bodies And Screw Packages



### **CLOSER BODIES:**

| MODEL#  | PRODUCT DESCRIPTION   | LIST PRICE |
|---------|-----------------------|------------|
| 3101LAP | 3301 Door Closer Body | 6/1/ 00    |
| 3101LAP | 3501 Door Closer Body | \$416.00   |

| OPTIONS                                    |     |         |
|--|-----|---------|
| Delayed Action suffix "DL" to model number | ADD | \$62.00 |

#### **SCREW PACKS:**

| MODEL#      | PRODUCT DESCRIPTION                                   | LIST PRICE |
|-------------|---|------------|
| SN-134      | Sleeve Nuts Only 1-3/4" Door                          | \$9.20*    |
| SN-214      | Sleeve Nuts Only 2-1/4" Door                          | \$104.00   |
| SNB134-38   | Sleeve Nuts and Bolts 1-3/4" Door                     | \$29.00    |
| SNB200-38   | Sleeve Nuts and Bolts 2" Door                         |            |
| SNB214-38   | Sleeve Nuts and Bolts 2-1/4" Door                     | \$144.00   |
| SN-134SS    | Stainless Steel Sleeve Nuts Only for 1-3/4" Door      | \$137.00   |
| SNB134SS-38 | Stainless Steel Sleeve Nuts and Bolts for 1-3/4" Door | \$144.00   |
| TBGN138-38  | Through-Bolts & Grommet Nuts 1-3/8" Door              |            |
| TBGN134-38  | Through-Bolts & Grommet Nuts 1-3/4" Door              | \$21.00    |
| TBGN214-38  | Through-Bolts & Grommet Nuts 2-1/4" Door              |            |

**NOTE:** Sleeve Nuts furnished standard with PR, Holder/Stop, Holder/Stop Spring and UNI Stop™ arms.

## **TORX® SCREW PACKS**

| MODEL#  | PRODUCT DESCRIPTION  | LIST PRICE |
|---------|--|------------|
| TX38    | TORX® Screw Pack - Standard  | \$77.00    |
| PRTX38  | TORX® Screw Pack - Parallel Rigid, Holder/Stop or Holder/Stop Spring | \$77.00    |
| UNITX38 | TORX® Screw Pack - UNI Stop™ Arm                                     | \$77.00    |

**When Ordering:** Specify finish. Specify door closer size where noted.

<sup>\*</sup>For PLATED steel sleeve nuts or sleeve nuts and bolts add \$43.00 to list price.



## **REGULAR, TOP JAMB AND PARALLEL ARMS**

| MODEL#     | PRODUCT DESCRIPTION   | LIST PRICE |
|------------|---|------------|
| Y400-1     | Regular Arm Assembly Non-Hold Open                            | \$145.00   |
| 400-1M     | Main Arm  | \$79.00    |
| Y400-111   | Secondary Arm Assembly  | \$84.00    |
| Y400-1W    | Arm Assembly Less Rod & Shoe                                  | \$128.00   |
| Y400-11    | Rod & Shoe Assembly   | \$56.00    |
| Y400-1A    | J Top Jamb Arm Assembly Non-Hold Open                         | \$145.00   |
| 400-1M     | Main Arm  | \$79.00    |
| Y400-121   | Secondary Arm Assembly  | \$84.00    |
| Y400-1W    | Arm Assembly Less Rod & Shoe                                  | \$128.00   |
| Y400-11A   | Rod & Shoe Assembly   | \$56.00    |
| Y400-6     | Parallel Arm w/ 289A Soffit Plate, Non-Hold Open              | \$145.00   |
| 400-1M     | Main Arm  | \$79.00    |
| Y400-116   | Secondary Arm Assembly  | \$84.00    |
| Y400-1W    | Arm Assembly Less Rod & Soffit Plate                          | \$128.00   |
| Y400-16    | Rod & Shoe Assembly   | \$56.00    |
| 400-3      | Regular Hold Open Arm Assembly                                | \$211.00   |
| 400-1M     | Main Arm  | \$79.00    |
| 400-113    | Secondary Arm Assembly  | \$131.00   |
| 400-3W     | Main Arm & Rod Assembly                                       | \$128.00   |
| 400-31     | Adjusting Rod   | \$27.00    |
| 400-13     | Holder Shoe & Loop Assembly                                   | \$83.00    |
| 400-3A     | J Top Jamb Hold Open Arm Assembly                             | \$211.00   |
| 400-1M     | Main Arm  | \$79.00    |
| 400-123    | Secondary Arm Assembly  | \$131.00   |
| 400-3WA    | Main Arm & Rod Assembly                                       | \$128.00   |
| 400-31A    | Adjusting Rod   | \$27.00    |
| 400-13     | Holder Shoe and Loop Assembly                                 | \$83.00    |
| Y400-6A    | Parallel Arm w/ 289A Soffit Plate, Non-Hold Open              | \$145.00   |
| 400-1M     | Main Arm  | \$79.00    |
| *Y400-116A | Secondary Arm Assembly  | \$84.00    |
| Y400-1W    | Arm Assembly Less Rod & Soffit Plate                          | \$128.00   |
| *Y400-16A  | Rod & Shoe Assembly   | \$56.00    |
| 400-8      | Parallel Hold Open Arm Assembly                               | \$211.00   |
| 400-1M     | Main Arm  | \$79.00    |
| 400-118    | Secondary Arm Assembly w/588 Soffit                           | \$131.00   |
| 400-3W     | Main Arm & Rod Less Holder Shoe Assembly                      | \$128.00   |
| 400-18     | Holder Shoe & Loop Assembly                                   | \$83.00    |
| 400-31     | Adjusting Rod   | \$27.00    |
| Y400-26    | Regular & Parallel Arm w/ 289A Soffit, Tri-Pkg, Non-Hold Open | \$145.00   |

<sup>\*180°</sup> door swing using special template for doors hung on 6" to 8" wide throw hinges



#### **RIGID ARMS**

| MODEL#   | PRODUCT DESCRIPTION                      | LIST PRICE |
|----------|--|------------|
| PR400-5  | Parallel Rigid Arm Non-Hold Open         | \$188.00   |
| PR400-8R | Parallel Rigid Arm Hold Open, Right Hand | \$257.00   |
| PR400-8L | Parallel Rigid Arm Hold Open, Left Hand  |            |

## HOLDER/STOP ARMS (3321, 3321T, 3521, 3521T)

| MODEL#  | PRODUCT DESCRIPTION                 | LIST PRICE |
|---------|-------------------------------------|------------|
| 4020-5  | Stop Arm Assembly, Non-Hold Open    | \$253.00   |
| 4020T-8 | Holder/Stop Arm Assembly, Hold Open | \$348.00   |
| 4020P   | Hole Plug                           | \$17.40    |
| 4020S   | Removable Stop                      | \$17.40    |

## HOLDER/STOP SPRING ARMS (3331, 3331T, 3531, 3531T)

| MODEL#  | PRODUCT DESCRIPTION                        | LIST PRICE |
|---------|--|------------|
| 4030-5  | Stop w/ Spring Arm Assembly, Non-Hold Open | \$493.00   |
| 4030T-8 | Holder/Stop w/ Spring Assembly, Hold Open  | \$590.00   |
| 4020P   | Hole Plug                                  | \$17.40    |
| 4030KIT | Holder/Stop Spring Kit                     | \$206.00   |

## UNI STOP™ ARMS

| MODEL#  | PRODUCT DESCRIPTION                              | LIST PRICE |
|---------|--|------------|
| 6100-11 | Arm Assembly Non-Hold Open Door Width 28" to 32" |            |
| 6100-13 | Arm Assembly Non-Hold Open Door Width 33" to 41" | \$563.00   |
| 6100-14 | Arm Assembly Non-Hold Open Door Width 42" to 48" |            |
| 6100-1  | Arm Assembly Hold Open Door Width 28" to 32"     |            |
| 6100-3  | Arm Assembly Hold Open Door Width 33" to 41"     | \$711.00   |
| 6100-4  | Arm Assembly Hold Open Door Width 42" to 48"     |            |

When Ordering: Specify finish.



## TOP JAMB UNI STOP™ ARMS

| MODEL#   | PRODUCT DESCRIPTION                                       | LIST PRICE |
|----------|---|------------|
| J6100-4  | Arm Assembly Non-Hold Open Frame Reveals 2-1/8" to 3-1/4" |            |
| J6200-4  | Arm Assembly Non-Hold Open Frame Reveals 1/2" to 2"       |            |
| J6400-4  | Arm Assembly Non-Hold Open Frame Reveals 3-3/8" to 4-1/4" |            |
| J6500-41 | Arm Assembly Non-Hold Open Frame Reveals 4-3/8" to 5-3/8" | \$626.00   |
| J6500-42 | Arm Assembly Non-Hold Open Frame Reveals 5-1/2" to 6-3/8" |            |
| J6500-43 | Arm Assembly Non-Hold Open Frame Reveals 6-1/2" to 7-3/8" |            |
| J6600-4  | Arm Assembly Non-Hold Open Frame Reveals 0" to 3/8"       |            |
| J6100-7  | Arm Assembly Hold Open Frame Reveals 2-1/8" to 3-1/4"     |            |
| J6200-7  | Arm Assembly Hold Open Frame Reveals 1/2" to 2"           |            |
| J6400-7  | Arm Assembly Hold Open Frame Reveals 3-3/8" to 4-1/4"     |            |
| J6500-71 | Arm Assembly Hold Open Frame Reveals 4-3/8" to 5-3/8"     | \$798.00   |
| J6500-72 | Arm Assembly Hold Open Frame Reveals 5-1/2" to 6-3/8"     |            |
| J6500-73 | Arm Assembly Hold Open Frame Reveals 6-1/2" to 7-3/8"     |            |
| J6600-7  | Arm Assembly Hold Open Frame Reveals 0" to 3/8"           |            |

## **LOW PROFILE ARMS (3381, 3581)**

| MODEL#   | PRODUCT DESCRIPTION                      | LIST PRICE |
|----------|--|------------|
| 2400-1   | Regular Arm, Low Profile, Non-Hold Open  | \$145.00   |
| 2400-1MR | Main Arm & Adjusting Rod Assembly        | \$128.00   |
| 2400-1TS | Tube & Shoe/Soffit Assembly              | \$56.00    |
| 2400-6   | Parallel Arm, Low Profile, Non-Hold Open | \$145.00   |
| 2400-1MR | Main Arm & Adjusting Rod Assembly        | \$128.00   |
| 2400-6TS | Tube and Soffit 289A Assembly            | \$56.00    |
| 2400-26  | Low Profile, Tri-Pkg, Non-Hold Open      | \$145.00   |

## **MISCELLANEOUS PARTS**

| MODEL#  | PRODUCT DESCRIPTION                           | LIST PRICE |
|---------|---|------------|
| 1543R   | Jackscrew (holder loop to bracket) Right Hand | \$19.60    |
| 1543L   | Jackscrew (holder loop to bracket) Left Hand  | \$ 19.00   |
| 455     | Locknut (holder loop to bracket)              | \$18.10    |
| 1554    | Friction Disc (holder loop)                   | \$11.00    |
| 400-AS  | Arm Shoe Assembly                             | \$31.50    |
| 400-ES  | Elbow Screw and Washer Assembly               | \$12.70    |
| 400-HS  | Hex Screw                                     | \$1.70     |
| 400-HSS | Holder Set Screw                              | \$12.40    |
| 1639    | Pinion Cap                                    | \$8.00     |

## 2700 Series Architectural Door Closers



## **STANDARD FINISHES:** Products will be furnished only in the following finishes.

| ANSI/BHMA CODE | FINISH DESCRIPTION      |
|----------------|-------------------------|
| 689            | Aluminum Painted        |
| 690            | Dark Bronze Painted     |
| BSP            | Black Suede Powder Coat |

## Adjustable Sizes 1 thru 6

| MODEL#      | PRODUCT DESCRIPTION  | CASE<br>QUANTITY | APPROX.<br>SHIPPING<br>WT. LBS. EACH | LIST PRICE |
|-------------|--|------------------|--------------------------------------|------------|
| NON-HOLD OP | EN:  |                  |                                      |            |
| 2701        | Regular, Parallel, Top Jamb to 3" Reveal                     | 6                | 6.5                                  | \$335.00   |
| 2701DL      | Regular, Parallel, Top Jamb to 3" Reveal with Delayed Action | 6                | 6.5                                  | \$397.00   |
| 2721        | Stop Only  | 4                | 7.75                                 | \$477.00   |
| 2731        | Stop Only with Spring  | 4                | 7.75                                 | \$520.00   |
| HOLD OPEN:  | HOLD OPEN:   |                  |                                      |            |
| 2711        | Regular, Parallel, Top Jamb to 2-3/4" Reveal                 | 4                | 6.5                                  | \$402.00   |
| 2721T       | Holder/Stop Thumbturn  | 4                | 7.75                                 | \$520.00   |
| 2731T       | Holder/Stop Thumbturn with Spring                            | 4                | 7.75                                 | \$621.00   |

Note: Sleeve Nuts furnished standard with all models. For heavy-duty parallel rigid arm applications, specify 2721 or 2721T, stop is removable.

## **ACCESSORIES AND PARTS**

| MODEL#       | PRODUCT DESCRIPTION                          | LIST PRICE |
|--------------|--|------------|
| DROP PLATES: |  |            |
| 3148         | Low Ceiling Clearance Drop Plate             |            |
| 3158         | Exposed-Back/Narrow Top Rail Drop Plate      | \$75.00    |
| BRACKETS:    |  |            |
| *293L        | Flush Rabbeted Transom Angle Bracket \$49.50 |            |
| COVER:       |  |            |
| 2700COV      | Cover Only \$40.00                           |            |
| SCREW PACKS: |  |            |
| 2700SP       | Screw Pack                                   | \$16.00    |
| SN-134       | Sleeve Nuts Only 1-3/4" Door                 | \$9.20     |
| TBGN134-38   | Through-Bolts and Grommet Nuts 1-3/4" Door   | \$21.00    |

<sup>\*</sup>No charge when ordered with closer.

| MODEL#  | PRODUCT DESCRIPTION    | LIST PRICE |
|---------|------------------------|------------|
| 2730KIT | Door Saver Spring Stop | \$169.00   |

Specify finish.





## **FINISHES AND FASTENERS**

| ANSI/BHMA CODE | FINISH DESCRIPTION                      |
|----------------|---|
| 600            | Primed for Painting                     |
| 613E1          | Dark Oxidized Satin Bronze - equivalent |
| 689            | Aluminum Painted                        |
| 690            | Dark Bronze Painted                     |
| 691            | Light Bronze Painted                    |
| 693            | Black Painted                           |
| 694            | Medium Bronze Painted                   |
| 696            | Satin Brass Painted                     |
| BSP            | Black Suede Powder                      |
| WSP            | White Suede Powder                      |

| ANSI/BHMA CODE | FINISH DESCRIPTION          |
|----------------|-----------------------------|
| 605¹           | Bright Brass, Clear Coated  |
| 606¹           | Satin Brass, Clear Coated   |
| 611¹           | Bright Bronze, Clear Coated |
| 612¹           | Satin Bronze, Clear Coated  |
| 625¹           | Bright Chrome Plated        |
| 626¹           | Satin Chrome Plated         |

<sup>1.</sup> Available on arms only

| ADDITIONAL        | 605, 606, 611, |
|-------------------|----------------|
| FINISHING CHARGES | 612, 625, 626  |
| Arm               | \$459.00       |

| DOOR CLOSER PAINT (PRICE PER CAN) |   |                                 |               |
|-----------------------------------|---|---------------------------------|---------------|
| MODEL#                            | PRODUCT<br>DESCRIPTION                  | APPROX.<br>SHIPPING<br>WT. LBS. | LIST<br>PRICE |
| 1A                                | Aluminum Spray<br>Paint (689)           | 8                               |               |
| 2B                                | Light Bronze Spray<br>Paint (691)       | 8                               | \$51.00       |
| 5S                                | Dark Bronze Spray<br>(STAT) Paint (690) | 8                               | \$51.00       |
| 6SB                               | Gold Spray Paint<br>(696)               | 8                               |               |

| PRODUCT OPTIONS  | ADD              |
|--|------------------|
| SPECIAL FINISHES:  |                  |
| Contact factory for availability   | Net add          |
| • 50 piece minimum order for non-standard sprayed or powder coat finishes  | \$52.00 per item |
| Additional charge per item (surface closer, stop/holder, pivot, etc.) will be added to net/net charge  |                  |
| <b>6FIN</b> - Sprayed Finish Samples   | \$51.00          |
| <b>600</b> special rust inhibiting prime coat.   | \$51.00          |
| *GROMMET NUTS: Suffix "TBGN" to model number (1-3/8", 1-3/4", 2-1/4" doors)  |                  |
| Ordered with closer - PKG of 4 each  | N/C              |
| *SLEEVE NUTS: Bolts excluded   |                  |
| Ordered with closer - Steel base material - PKG of 4 each  | \$2.00           |
| *SECURITY TORX" HEAD SCREWS: Standard sizes only - each screw (machine screws only - no self-drilling/self-tapping or wood screws available) | \$1.00           |
| TORX° TOOL KIT #20-0040-0868-005   |                  |
| Includes one handle/driver and six bits; T10, T15, T20, T25, T27 and T30   | \$261.00         |
| NOTE: Furnished no charge with first 30 closers.   | Ş201.00          |
| Another kit furnished with each additional 50 closers.   |                  |

<sup>\*</sup>See Page 207 for packages.

Refer to Page 207 for Torx® screw package.

## Series 51 Closers



## 51 SERIES CLOSER - Adjustable Sizes 1 thru 6

## (6 per case)

| MODEL#      | PRODUCT DESCRIPTION                      | APPROX. SHIPPING<br>WT. LBS. | LIST PRICE |  |
|-------------|--|------------------------------|------------|--|
| NON-HOLD OP | EN:                                      |                              |            |  |
| 51          | Regular, Parallel, Top Jamb to 3" Reveal | 8                            | \$349.00   |  |
| TJ51        | Top Jamb Only Reveals 2-3/4" to 7"       | 8                            |            |  |
| HOLD OPEN:  | HOLD OPEN:                               |                              |            |  |
| 151         | Regular, Parallel, Top Jamb to 3" Reveal | 9                            | \$416.00   |  |
| TJ151       | Top Jamb Only Reveals 2-3/4" to 6-3/4"   | 9                            |            |  |

| OPTIONS                          |     |         |
|----------------------------------|-----|---------|
| Cover suffix "P" to model number | ADD | \$38.00 |

## Accessories For Series 51 Closers



## **BACK PLATES & DROP PLATES**

| MODEL# | PRODUCT DESCRIPTION                              | LIST PRICE |
|--------|--|------------|
| 214    | Overhead Door Holder Drop Plate                  | ¢41.00     |
| 214C   | Narrow Top Rail Drop Plate                       | \$61.00    |
| 599    | Retrofit Adaptor Plate                           | \$77.00    |
| 587    | Low Ceiling Clearance/Overhead Holder Drop Plate | \$61.00    |

### **ACCESSORIES**

| MODEL#     | PRODUCT DESCRIPTION                      | LIST PRICE |
|------------|--|------------|
| *289A      | Standard Soffit Plate Non-Hold Open      | A70.00     |
| *588       | Standard Soffit Plate, Hold Open         | \$39.00    |
| 2350       | Universal Corner Bracket                 | \$190.00   |
| 294        | Retrofit Adaptor Plate                   |            |
| *413A      | Soffit Bracket (Mounting Between Doors)  |            |
| *297, 299  | Narrow Frame/Removable Stop Soffit Plate | \$66.80    |
| *290       | Extra-Clearance Offset Soffit Plate      |            |
| *589L      | Flush Transom Angle Bracket              |            |
| *291, 291A | Molded/Bull Nose Trim Bracket            | \$66.80    |
| 292        | Molded/Bull Nose Tilli Bracket           | \$00.8U    |
| 50P        | Plastic Cover                            | \$42.00    |
| 1639       | Pinion Cap                               | \$8.00     |

<sup>\*</sup>No charge when ordered with closer.

## Visual Pack Door Closers



## **VISUAL PACK DOOR CLOSERS**

| MODEL#         | PRODUCT DESCRIPTION                      | APPROX. SHIPPING<br>WT. LBS. | LIST PRICE |
|----------------|--|------------------------------|------------|
| NON-HOLD OPEN: |  |                              |            |
| V51            | Regular, Parallel, Top Jamb to 3" Reveal | 8                            | \$349.00   |
| HOLD OPEN:     |  |                              |            |
| V151           | Regular, Parallel, Top Jamb to 3" Reveal | 9                            | \$416.00   |

# Closer Bodies And Screw Packages



## **CLOSER BODIES**

| MODEL# | PRODUCT DESCRIPTION | LIST PRICE |
|--------|---------------------|------------|
| 51LAP  | 51 Door Closer Body | \$268.00   |

## **SCREW PACKS**

| MODEL#     | PRODUCT DESCRIPTION                              | LIST PRICE |
|------------|--|------------|
| SN-134     | Sleeve Nuts Only 1-3/4" Door                     | \$9.20*    |
| SN-214     | Sleeve Nuts Only 2-1/4" Door                     | \$104.00   |
| SNB134-38  | Sleeve Nuts and Bolts 1-3/4" Door                | 620.00     |
| SNB200-38  | Sleeve Nuts and Bolts 2" Door                    | \$29.00    |
| SNB214-38  | Sleeve Nuts and Bolts 2-1/4" Door                | \$144.00   |
| SN-134SS   | Stainless Steel Sleeve Nuts Only for 1-3/4" Door | \$137.00   |
| TBGN138-38 | Through-Bolts & Grommet Nuts 1-3/8" Door         |            |
| TBGN134-38 | Through-Bolts & Grommet Nuts 1-3/4" Door         | \$21.00    |
| TBGN214-38 | Through-Bolts & Grommet Nuts 2-1/4" Door         |            |

<sup>\*</sup>For PLATED steel sleeve nuts add \$43.00 to list price.

## **TORX® SCREW PACKS**

| ľ | MODEL# | PRODUCT DESCRIPTION         | LIST PRICE |
|---|--------|-----------------------------|------------|
|   | TX38   | TORX® Screw Pack - Standard | \$77.00    |



## **REGULAR, TOP JAMB AND PARALLEL ARMS**

| Y400-1<br>400-1M<br>Y400-111<br>Y400-1W<br>Y400-11<br>Y400-1A | Regular Arm Assembly Non-Hold Open  Main Arm  Secondary Arm Assembly            | \$145.00<br>\$79.00 |
|---|---|---------------------|
| Y400-111<br>Y400-1W<br>Y400-11<br>Y400-1A                     |   |                     |
| Y400-1W<br>Y400-11<br>Y400-1A                                 | Secondary Arm Assembly  |                     |
| Y400-11<br>Y400-1A  |   | \$84.00             |
| Y400-11<br>Y400-1A  | Arm Assembly Less Rod & Shoe  | \$128.00            |
|   | Rod & Shoe Assembly   | \$56.00             |
| 100 1::   | J Top Jamb Arm Assembly Non-Hold Open   | \$145.00            |
| 400-1M  | Main Arm  | \$79.00             |
| Y400-121  | Secondary Arm Assembly  | \$84.00             |
| Y400-1W   | Arm Assembly Less Rod & Shoe  | \$128.00            |
| Y400-11A  | Rod & Shoe Assembly   | \$56.00             |
| Y400-1B   | JL Top Jamb Arm Assembly Non-Hold Open  | \$145.00            |
| 400-2M  | Main Arm  | \$79.00             |
| Y400-131  | Secondary Arm Assembly  | \$84.00             |
| Y400-2W   | Arm Assembly Less Rod and Soffit Plate  | \$128.00            |
| Y400-11B  | Rod & Shoe Assembly   | \$56.00             |
| Y400-6  | Parallel Arm w/ 289A Soffit Plate, Non-Hold Open                                | \$145.00            |
| 400-1M  | Main Arm  | \$79.00             |
| Y400-116  | Secondary Arm Assembly  | \$84.00             |
| Y400-1W   | Arm Assembly Less Rod & Soffit Plate  | \$128.00            |
| Y400-16   | Rod & 289A Soffit Plate Assembly  | \$56.00             |
| 400-3   | Regular Hold Open Arm Assembly  | \$211.00            |
| 400-1M  | Main Arm  | \$79.00             |
| 400-113   | Secondary Arm Assembly  | \$131.00            |
| 400-3W  | Main Arm & Rod Assembly   | \$128.00            |
| 400-31  | Adjusting Rod   | \$27.00             |
| 400-13  | Holder Shoe & Loop Assembly   | \$83.00             |
| 400-3A  | J Top Jamb Hold Open Arm Assembly   | \$211.00            |
| 400-1M  | Main Arm  | \$79.00             |
| 400-123   | Secondary Arm Assembly  | \$131.00            |
| 400-3WA   | Main Arm & Rod Assembly   | \$128.00            |
| 400-31A   | Adjusting Rod   | \$27.00             |
| 400-13  | Holder Shoe & Loop Assembly   | \$83.00             |
| 400-3B  | JL Top Jamb Hold Open Arm Assembly  | \$211.00            |
| 400-2M  | Main Arm  | \$79.00             |
| 400-133   | Secondary Arm Assembly  | \$131.00            |
| 400-3WB   | Main Arm & Rod Assembly   | \$128.00            |
| 400-3WB<br>400-31B  | Adjusting Rod   | \$27.00             |
| 400-318   | Holder Shoe & Loop Assembly   | \$27.00             |
| Y400-6A   | Parallel Arm w/ 289A Soffit Plate, Non-Hold Open                                | \$63.00             |
| 400-1M  | Main Arm  | \$79.00             |
| *Y400-116A  | Secondary Arm Assembly  | \$19.00             |
|   |   |                     |
| Y400-1W   | Arm Assembly Less Rod & Soffit Plate  | \$128.00            |
| *Y400-16A<br>400-8  | Rod & 289A Soffit Plate Assembly  | \$56.00             |
|   | Parallel Hold Open Arm Assembly   | \$211.00            |
| 400-1M  | Main Arm  | \$79.00             |
| 400-118   | Secondary Arm Assembly w/588 Soffit   | \$131.00            |
| 400-3W  | Main Arm & Rod Assembly   | \$128.00            |
| 400-18  | Holder Shoe & Loop Assembly w/ 588 Soffit                                       | \$83.00             |
| 400-31<br>Y400-26   | Adjusting Rod<br>Regular & Parallel Arm w/ 289A Soffit - Tri-Pkg, Non-Hold Open | \$27.00<br>\$145.00 |

 $<sup>^*180^\</sup>circ$  door swing using special template for doors hung on 6" to 8" wide throw hinges

#### **MISCELLANEOUS PARTS**

| MODEL# | PRODUCT DESCRIPTION             | LIST PRICE |
|--------|---------------------------------|------------|
| 400-AS | Arm Shoe Assembly               | \$31.50    |
| 400-ES | Elbow Screw and Washer Assembly | \$12.70    |
| 400-HS | Hex Screw                       | \$1.70     |

When Ordering: Specify finish.

## 1100 Series Industrial Door Closers



Products will be furnished only in the following finishes.

| ANSI/BHMA CODE | FINISH DESCRIPTION      |
|----------------|-------------------------|
| 689            | Aluminum Painted        |
| 690            | Dark Bronze Painted     |
| BSP            | Black Suede Powder Coat |

| MODEL#    | PRODUCT DESCRIPTION                           | CASE<br>QUANTITY | APPROX.<br>SHIPPING<br>WT. LBS. | 689 690<br>BSP |
|-----------|---|------------------|---------------------------------|----------------|
| 1101BF    | Multi-sized Closer - Non-Hold Open            | 6                | 6                               | \$277.00       |
| 1101BFCOV | Multi-sized Closer - Non-Hold Open with Cover | 6                | 6                               | \$304.00       |
| 1104BC    | Size 4 Closer with Backcheck - Non-Hold Open  | 6                | 6                               | \$259.00       |
| 1111BF    | Multi-sized Closer - Hold Open                | 4                | 8                               | \$344.00       |

Note: Sleeve Nuts furnished standard with all models.

## **MISCELLANEOUS PARTS:**

| MODEL#  | PRODUCT DESCRIPTION | 689 690 |
|---------|---------------------|---------|
| 1100COV | Cover Only          | \$27.00 |



## 1900 Series Traditional Door Closers



## **FINISHES AND FASTENERS**

| ANSI/BHMA CODE    | FINISH DESCRIPTION    |
|-------------------|-----------------------|
| STANDARD FINISHES | :                     |
| 600               | Primed for Painting   |
| 689               | Aluminum Painted      |
| 690               | Dark Bronze Painted   |
| 691               | Light Bronze Painted  |
| 693               | Black Painted         |
| 694               | Medium Bronze Painted |
| 696               | Satin Brass Painted   |

| DOOR CLOSER PAINT (PRICE PER CAN) |   |                                 |               |  |
|-----------------------------------|---|---------------------------------|---------------|--|
| MODEL#                            | PRODUCT DESCRIPTION                     | APPROX.<br>SHIPPING<br>WT. LBS. | LIST<br>PRICE |  |
| 1A                                | Aluminum Spray<br>Paint (689)           | 8                               | A51.00        |  |
| 2B                                | Light Bronze Spray<br>Paint (691)       | 8                               |               |  |
| 5S                                | Dark Bronze Spray (STAT)<br>Paint (690) | 8                               | \$51.00       |  |
| 6SB                               | Gold Spray Paint<br>(696)               | 8                               |               |  |

| PRODUCT OPTIONS   | ADD                         |
|---|-----------------------------|
| <ul> <li>SPECIAL FINISHES:</li> <li>Contact factory for availability</li> <li>50 piece minimum order for non-standard sprayed or powder coat finishes</li> <li>Additional charge per item (surface closer, stop/holder, pivot, etc.) will be added to net/net charge</li> </ul> | Net add<br>\$52.00 per item |
| <b>6FIN</b> - Sprayed Finish Samples  | \$51.00                     |
| <b>600</b> special rust inhibiting prime coat.  | \$51.00                     |
| *GROMMET NUTS: Suffix "TBGN" to model number (1-3/8", 1-3/4", 2-1/4" doors)   |                             |
| Ordered with closer - PKG of 4 each   | N/C                         |
| *SLEEVE NUTS: Bolts excluded  |                             |
| Ordered with closer - Steel base material - PKG of 4 each   | \$2.00                      |

<sup>\*</sup>See page 214 for packages.

## Series 1900 Traditional Surface Closers



#### 1900 SERIES TRADITIONAL CLOSERS

## (4 per case)

| MODEL#      | PRODUCT DESCRIPTION              | APPROX. SHIPPING<br>WT. LBS. | LIST PRICE |  |
|-------------|----------------------------------|------------------------------|------------|--|
| NON-HOLD OP | EN:                              |                              |            |  |
| 1902/4      | Regular Arm                      | 10                           |            |  |
| 1905/6      | Regular Arm                      | 10                           | \$1,823.00 |  |
| PA1902/4    | Parallel Arm                     | 10                           | \$1,023.00 |  |
| PA1905/6    | Parallel Arm                     | 10                           |            |  |
| 1902/4DL*   | Delayed Action Regular Arm Only  | 10                           | \$1,885.00 |  |
| 1905/6DL*   | Delayed Action Regular Arm Only  | 10                           | \$1,005.00 |  |
| PR1902/4    | Parallel Rigid Arm (SN included) | 10                           | 61.0F/.00  |  |
| PR1905/6    | Parallel Rigid Arm (SN included) | 10                           | \$1,856.00 |  |
| ^UNI1902/4  | UNI Stop™ Door Control           | 13                           | \$2,194.00 |  |
| ^UNI1905/6  | UNI Stop™ Door Control           | 13                           | \$2,194.00 |  |
| HOLD OPEN:  |                                  |                              |            |  |
| PR1912/4    | Parallel Rigid Arm (SN included) | 11                           | ¢1.077.00  |  |
| PR1915/6    | Parallel Rigid Arm (SN included) | 11                           | \$1,937.00 |  |
| ^UNI1912/4  | UNI Stop™ Door Control           | 13                           | 62 729 00  |  |
| ^UNI1915/6  | UNI Stop™ Door Control           | 13                           | \$2,328.00 |  |

<sup>^</sup>When Ordering Specify Door Width.

## **BACK PLATES & DROP PLATES FOR 1900 SERIES CLOSERS**

| MODEL# | PRODUCT DESCRIPTION        | LIST PRICE |
|--------|----------------------------|------------|
| 1988   | Narrow Top Rail Drop Plate | \$169.00   |

### **ACCESSORIES**

| MODEL#     | PRODUCT DESCRIPTION                                     | LIST PRICE |
|------------|---|------------|
| 1950       | Corner Bracket  |            |
| 2950       | Corner Bracket, Extra Drop                              | \$280.00   |
| 964        | Adjustable Bracket (Arched or Circular Top Door)        |            |
| 974        | Offset Adjustable Bracket (Arched or Circular Top Door) | \$407.00   |
| *289       | Soffit Plate Non-Hold Open                              | \$47.50    |
| *413A      | Soffit Bracket (Mounting Between Doors)                 |            |
| *297       | Narrow Frame/Removable Stop Soffit Plate                |            |
| *299       | Blade/Applied Stop Soffit Plate                         | \$66.80    |
| *290       | Extra-Clearance Offset Soffit Plate                     |            |
| 292        | Molded/Bull Nose Trim Bracket                           |            |
| *293L      | Flush Transom Angle Bracket                             | \$49.50    |
| 293S       | Spacer Block  | \$15.30    |
| *589L      | Flush Transom Angle Bracket                             | \$66.80    |
| *291, 291A | Molded/Bull Nose Trim Bracket                           | \$00.60    |
| **6190     | UNI Stop™ Soffit Plate Support Bracket                  | \$72.70    |
| 6191       | UNI Stop™ Wide Frame Reinforcing Kit                    | \$91.30    |
| 890        | Narrow Frame Support Bracket                            | \$83.50    |
| 891        | Clearance/Support Blade Stop                            | \$00.50    |
| 1983       | Retrofit Adaptor Plate                                  | \$153.00   |
| 1986       | Retrofit Adaptor Plate                                  | \$135.00   |

<sup>\*</sup>No charge when ordered with closer.

<sup>\*</sup>Specify hand when ordering.

<sup>\*\*</sup>Furnished standard with all Parallel Arm UNI Stop™ no extra.

When ordering 6191 in place of 6190, no extra.



#### **REGULAR AND PARALLEL ARMS**

| MODEL#   | PRODUCT DESCRIPTION                 | LIST PRICE |
|----------|-------------------------------------|------------|
| Y1900-1  | Regular Arm Assembly Non-Hold Open  | \$145.00   |
| 1900-1M  | Main Arm                            | \$79.00    |
| Y1900-1W | Main Arm and Adjusting Tube         | \$128.00   |
| 1900-11  | Rod and Shoe                        | \$56.00    |
| Y1900-5  | Parallel Arm Assembly Non-Hold Open | \$145.00   |
| 1900-1M  | Main Arm                            | \$79.00    |
| Y1900-1W | Main Arm Less Rod and Soffit Plate  | \$128.00   |
| 1900-15  | Rod and Soffit Plate                | \$56.00    |

#### **RIGID ARMS**

| MODEL#    | PRODUCT DESCRIPTION                      | LIST PRICE |
|-----------|--|------------|
| PR1900-5  | Parallel Rigid Arm Non-Hold Open         | \$255.00   |
| PR1900-8R | Parallel Rigid Arm Hold Open, Right Hand | \$259.00   |
| PR1900-8L | Parallel Rigid Arm Hold Open, Left Hand  |            |

## **UNI STOP™ ARMS**

| MODEL#  | PRODUCT DESCRIPTION                              | LIST PRICE |  |
|---------|--|------------|--|
| 6130-17 | Arm Assembly Non-Hold Open Door Width 28" to 32" |            |  |
| 6130-18 | Arm Assembly Non-Hold Open Door Width 33" to 41" | \$563.00   |  |
| 6130-19 | Arm Assembly Non-Hold Open Door Width 42" to 48" |            |  |
| 6130-7  | Arm Assembly Hold Open Door Width 28" to 32"     |            |  |
| 6130-8  | Arm Assembly Hold Open Door Width 33" to 41"     | \$711.00   |  |
| 6130-9  | Arm Assembly Hold Open Door Width 42" to 48"     |            |  |

## **MISCELLANEOUS PARTS**

| MODEL# | PRODUCT DESCRIPTION                           | LIST PRICE |  |
|--------|---|------------|--|
| 24BD   | B/D Spring                                    | \$226.00   |  |
| 56EF   | E/F Spring                                    | \$252.00   |  |
| 1543R  | Jackscrew (holder loop to bracket) Right Hand | 610 ( 0    |  |
| 1543L  | Jackscrew (holder loop to bracket) Left Hand  | \$19.60    |  |
| 455    | Locknut (holder loop to bracket)              | \$18.10    |  |
| 1554   | Friction Disc (holder loop)                   | \$11.00    |  |

When Ordering: Specify finish where required.

# Screw Packages



## **SCREW PACKS**

| MODEL#      | PRODUCT DESCRIPTION                        | LIST PRICE |
|-------------|--|------------|
| SN-134      | Sleeve Nuts Only 1-3/4" Door               | \$9.20     |
| SN-214      | Sleeve Nuts Only 2-1/4" Door               | \$104.00   |
| TBGN 138-38 | Through-bolts and Grommet Nuts 1-3/8" door |            |
| TBGN 134-38 | Through-bolts and Grommet Nuts 1-3/4" door | \$21.00    |
| TBGN 214-38 | Through-bolts and Grommet Nuts 2-1/4" door |            |

## **CLOSER BODIES**

| 1902/4LAP | 1902/4 Closer Body | \$1,415.00 |
|-----------|--------------------|------------|
| 1905/6LAP | 1905/6 Closer Body |            |

## YDC200 Series Door Closer



## **STANDARD FINISHES:** Products will be furnished only in the following finishes.

| ANSI/BHMA CODE | FINISH DESCRIPTION  |  |
|----------------|---------------------|--|
| 689            | Aluminum Painted    |  |
| 690            | Dark Bronze Painted |  |

| MODEL# | PRODUCT DESCRIPTION                          | CASE<br>QUANTITY | APPROX.<br>SHIPPING<br>WT. LBS. | 689 690  |
|--------|--|------------------|---------------------------------|----------|
| YDC201 | Multi-Sized (1-4) Closer - Non-Hold Open     | 6                | 6                               | \$215.00 |
| YDC204 | Size 4 Closer with Backcheck - Non-Hold Open | 6                | 6                               | \$196.00 |

Note: Sleeve Nuts furnished standard with all models.

## **MISCELLANEOUS PARTS:**

| MODEL# | PRODUCT DESCRIPTION                  | 689 690 |
|--------|--------------------------------------|---------|
| 200COV | Cover Only                           | \$27.00 |
| SN134  | Sleeve Nuts Only – 1-3/4" Thick Door | \$9.20  |



### Door Alarm



| MODEL#   | PRODUCT DESCRIPTION   | LIST PRICE |  |  |
|--|---|------------|--|--|
| SDA16-1  | Battery Operated Door Alarm with YA1 Cam Lock                     | \$553.00   |  |  |
| SDA16XL-1  | Battery Operated Door Alarm with Remote Mounting and YA1 Cam Lock | \$639.00   |  |  |
| OPTIONS:   |   |            |  |  |
| INSIDE CYLINDER: Ordered Separately - See Below  |   |            |  |  |
| OUTSIDE CYLINDER: Ordered as 121NL - Specify Cylinder - See Below (Available for SDA16 only) |   |            |  |  |

**NOTE:** See page 218 for power supplies and electrified accessories.

# Cylinders

| MODEL      | PRODUCT DESCRIPTION   | CYLINDER<br>LENGTH | COLLAR<br>SIZE | ALL<br>FINISHES |  |  |
|------------|---|--------------------|----------------|-----------------|--|--|
| MORTISE C' | MORTISE CYLINDERS FOR INSIDE OPTION   |                    |                |                 |  |  |
| 2153       | Standard Mortise Cylinder 6-Pin   | 1-1/8"             | N/A            | \$104.00        |  |  |
| 2153       | Standard Mortise Cylinder 7-Pin   | 1-1/4"             | N/A            | \$106.00        |  |  |
| 2196       | Large Format Interchangeable Core Mortise Cylinder 6-Pin                                | 1-1/2"             | KP4            | \$187.00        |  |  |
| 2197       | Large Format Interchangeable Core Mortise Cylinder 7-Pin                                | 1-11/16''          | 1765.250       | \$189.00        |  |  |
| 5153       | Security Mortise Cylinder 6-Pin   | 1-1/8"             | N/A            | \$409.00        |  |  |
| 5153       | Security Mortise Cylinder 7-Pin   | 1-1/4"             | N/A            | \$413.00        |  |  |
| 5196       | Security Large Format Interchangeable Core Mortise Cylinder 6-Pin                       | 1-1/2"             | KP4            | \$506.00        |  |  |
| 5197       | Security Large Format Interchangeable Core Mortise Cylinder 7-Pin                       | 1-11/16"           | 1765.250       | \$510.00        |  |  |
| K100       | Yale® KeyMark® Mortise Cylinder 6- or 7-Pin   | 1-1/8"             | N/A            | 6101.00         |  |  |
| K100       | Yale® KeyMark® Mortise Cylinder 6- or 7-Pin   | 1-1/4"             | N/A            | \$121.00        |  |  |
| K100       | Yale® KeyMark® Mortise Cylinder 6- or 7-Pin   | 1-1/2"             | KP4            | \$257.00        |  |  |
| K820       | Yale® KeyMark® Large Format Interchangeable Core Mortise Cylinder 6-Pin                 | 1-1/2"             | KP4            | 6225.00         |  |  |
| K820       | Yale® KeyMark® Large Format Interchangeable Core Mortise Cylinder 6-Pin                 | 1-11/16''          | 1765.250       | \$225.00        |  |  |
| K620       | Yale® KeyMark® Small Format Interchangeable Core Mortise Cylinder 6-Pin                 | 1-1/4"             | N/A            | 6010.00         |  |  |
| K620       | Yale® KeyMark® Small Format Interchangeable Core Mortise Cylinder 6- or 7-Pin           | 1-3-8"             | N/A            | \$219.00        |  |  |
| A620       | Best® Keyway Small Format Interchangeable Core Mortise Cylinder 6-Pin                   | 1-1/4"             | N/A            | 6177.00         |  |  |
| A620       | Best <sup>®</sup> Keyway Small Format Interchangeable Core Mortise Cylinder 6- or 7-Pin | 1-3-8"             | N/A            | \$177.00        |  |  |

| MODEL#     | PRODUCT DESCRIPTION  | RING/<br>COLLAR | ALL<br>FINISHES |  |  |
|------------|--|-----------------|-----------------|--|--|
| RIM CYLINI | RIM CYLINDERS FOR OUTSIDE OPTION   |                 |                 |  |  |
| 1109       | Standard Cylinder 6-Pin  |                 | \$104.00        |  |  |
| 1109       | Standard Cylinder 7-Pin  |                 | \$106.00        |  |  |
| 1709       | CMK Cylinder 6-Pin   |                 | \$120.00        |  |  |
| 1709       | CMK Cylinder 7-Pin   |                 | \$122.00        |  |  |
| 1193       | Large Format Interchangeable Core Cylinder 6-Pin                         |                 | \$187.00        |  |  |
| 1193       | Large Format Interchangeable Core Cylinder 7-Pin                         |                 | \$189.00        |  |  |
| 5109       | Security Cylinder 6-Pin  |                 | \$409.00        |  |  |
| 5109       | Security Cylinder 7-Pin  |                 | \$413.00        |  |  |
| U5109      | High Security Cylinder 6-Pin   | 1765250         | \$547.00        |  |  |
| U5109      | High Security Cylinder 7-Pin   |                 | \$551.00        |  |  |
| 5193       | Security Large Format Interchangeable Core Cylinder 6-Pin                |                 | \$506.00        |  |  |
| 5193       | Security Large Format Interchangeable Core Cylinder 7-Pin                |                 | \$510.00        |  |  |
| K300       | Yale® KeyMark® Cylinder 6- or 7-Pin                                      |                 | \$131.00        |  |  |
| K840       | Yale® KeyMark® Large Format Interchangeable Core Cylinder 6-Pin or 7-Pin |                 | \$225.00        |  |  |
| K640       | Yale® KeyMark® Small Format Interchangeable Core Cylinder 6- or 7-Pin    |                 | \$219.00        |  |  |
| A640       | Best* Keyway Small Format Interchangeable Core Cylinder 6- or 7-Pin      |                 | \$177.00        |  |  |
| 2109       | Schlage® "C" Keyway Cylinder 6-Pin - 0-bitted or Keyed Random            |                 | \$104.00        |  |  |

When Ordering: Specify design, hand and finish.

# Electrified Accessories And Wiring Diagram Services



#### **POWER SUPPLIES:**

| MODEL#   | PRODUCT DESCRIPTION  | LIST PRICE |
|----------|--|------------|
| 782      | Controller - controls two "P" latch retraction exit devices  | \$1,228.00 |
| 784      | 9VDC with plug-in wall transformer used with 7116 alarm kits, SDA16 door alarm, inTouch® touchscreen locks and eBoss® keypad locks | \$755.00   |
| BPS-24-1 | 1 AMP @ 24VDC  | \$531.00   |
| BPS-24-2 | 2 AMP @ 24VDC  | \$1,080.00 |
| BPS-24-4 | 4 AMP @ 24VDC  | \$1,754.00 |
| BPS-12-1 | 1 AMP @ 12VDC  | \$531.00   |
| BPS-12-3 | 3 AMP @ 12 VDC   | \$1,080.00 |

#### **WIRE HARNESS:**

| MODEL# | PRODUCT DESCRIPTION  | LIST PRICE |  |
|--------|--|------------|--|
| WH-11  | Hardwired harness for 36" exit devices used with 7116 alarm kits. Also used with SDA-16. | \$214.00   |  |
| WH-12  | Hardwired harness for 48" exit devices used with 7116 alarm kits.                        | \$208.00   |  |
| WH-13  | Hardwired harness for 36" surface vertical rod exit devices used with 7116 alarm kits.   | \$258.00   |  |
| WH-14  | Hardwired harness for 48" surface vertical rod exit devices used with 7116 alarm kits.   |            |  |
| WH-28  | inTouch/nexTouch® remote power and request to enter harness                              | \$97.00    |  |

#### **MISCELLANEOUS ACCESSORIES:**

| MODEL/PART# | PRODUCT DESCRIPTION                                      | LIST PRICE |
|-------------|--|------------|
| EPT         | Electrical power transfer = up to 120 degree swing       | \$153.00   |
| EPTL        | Electrical power transfer – long = over 120 degree swing | \$203.00   |

Yale recommends McKinney\*, Pemko and Securitron\* for power transfer devices and other electronic accessories.

#### **CUSTOM WIRING DIAGRAM SERVICES:**

| MODEL#   | PRODUCT DESCRIPTION           | LIST PRICE                             |  |
|----------|-------------------------------|--|--|
| WD-BASIC | Basic Riser/Elevation Diagram |  |  |
| WD-SPEC  | Specification package         | Contact<br>800-810-WIRE<br>for pricing |  |
| WD-P2P   | Point to Point package        |  |  |
| WD-SYSPK | System Package                |  |  |
| WD-SWP   | Special Wiring Package        |  |  |

Note: Consult Electromechanical Technical Services at 800-810-WIRE (9473) to establish the price, type and number of wiring diagrams required for project.

For 8800 Series Electrified Mortise Locksets, see pages 63-67 and 75-77

For 5400LN Series Electrified Cylindrical Locksets, see page 83

For 5300LN Series Electrified Cylindrical Locksets, see page 93

For 4700LN Series Electrified Cylindrical Locksets, see page 99

For 7000 Series Electrified Exit Devices, see pages 133-134

For 6000 Series Electrified Exit Devices, see page 151

# nexTouch® Cylindrical Lock



| ANSI/BHMA<br>CODE | FINISH DESCRIPTION                         | PART<br>DESIGNATION |
|-------------------|--|---------------------|
| BRASS:            |  |                     |
| 605               | Bright Brass, Clear Coated                 | 003                 |
| BRONZE:           |  |                     |
| 613E              | Dark Oxidized Satin Bronze -<br>equivalent | 13E                 |

| ANSI/BHMA<br>CODE | FINISH DESCRIPTION      | PART<br>DESIGNATION |
|-------------------|-------------------------|---------------------|
| CHROME:           |                         |                     |
| 626               | Satin Chrome Plated     | 025                 |
| PAINTED:          |                         |                     |
| BSP               | Black Suede Powder Coat | BSP                 |

Hurricane

| PRODUCT OPTIONS   | DEDUCT         | ADD                 |
|---|----------------|---------------------|
| YLINDERS: 6-Pin Only  |                |                     |
| ESS CYLINDER OR LESS CORE:  |                |                     |
| Standard cylinder prep less cylinder, specify "x LC"  | <b>\$00.00</b> |                     |
| Ordering Example: AU-NTB613-NR  | \$90.00        | _                   |
| Large format interchangeable core prep less core, for 6-pin, specify "x 1210  |                |                     |
| Prep x Less Core"   | _              | \$0.00              |
| Ordering Example: AU-NTB613-NR x 1210 Prep x Less Core  |                | , , , , ,           |
| NTERCHANGEABLE CORE CYLINDERS:  |                |                     |
| 1210 - LFIC 6-Pin (includes MK or GMK)  |                | 407.00              |
| Ordering Example: AU-NTB613-NR x 1210 x 626   | _              | \$83.00             |
| A600 Best® Keyway SFIC 6-or 7-Pin (includes MK or GMK)  |                | ά77.00              |
| Ordering Example: Ordering Example: B-AU-NTB613-NR x A600   | _              | \$73.00             |
| YLINDER OPTIONS:  |                |                     |
| Lockset with SFIC Core Prep (less core) Prefix B to trim designation. Specify 6   |                |                     |
| or 7-pin.   | \$0.00         | \$0.00              |
| Ordering Example: B-AU-NTB613-NR x Less Core  |                |                     |
| Lockset with Medeco <sup>®</sup> /ASSA <sup>®</sup> IC Core Prep (less core) Prefix M to trim   |                |                     |
| designation. Not available with MO or PB levers. 6-pin only.  | \$0.00         | \$0.00              |
| Ordering Example: M-AU-NTB613-NR x Less Core  |                |                     |
| Lockset with Schlage® IC Core Prep (less core) Prefix SI to trim designation.   |                |                     |
| Not available with MO levers. 6-pin only.   | \$0.00         | \$0.00              |
| Ordering Example: SI-AU-NTB613-NR x Less Core   |                |                     |
| Lockset with Corbin Russwin IC Core Prep (less core) Prefix R to trim   |                |                     |
| designation. Not available with MO or PB levers. 6-pin only.  | \$0.00         | \$0.00              |
| Ordering Example: R-AU-NTB613-NR x Less Core  |                |                     |
| Lockset with Sargent IC Core Prep (less core) Prefix SG to trim designation.  |                |                     |
| Not available with MO levers. 6-pin only.   | \$0.00         | \$48.00             |
| Ordering Example: SG-AU-NTB613-NR x Less Core   |                |                     |
| Lockset with Schlage® Standard Cylinder Prep (less cylinder) Prefix S to trim   |                |                     |
| designation. 6-pin only.  | \$36.00        | \$0.00              |
| Ordering Example: S-AU-NTB613-NR x Less Cylinder  |                |                     |
| Lockset with Schlage® "C" Keyway Cylinder (specify cylinder model   | 40.00          | 40.00               |
| number 2803-53L)  | \$0.00         | \$0.00              |
| <b>Ordering Example:</b> AU-NTB613-NR x 2803-53L x 626  |                |                     |
| Lockset with Arrow "AR" Keyway Cylinder (specify cylinder model 100CV1)   | \$0.00         | \$0.00              |
| Ordering Example: AU-NTB-613 x 100CV1 x 626   |                |                     |
| Lockset with Corbin Russwin "L4", Corbin "60", Russwin "D1", Sargent" "LA" or Schlage" "E" Keyway Cylinder. (specify cylinder model number 3803-53L x |                |                     |
| keyway)   | \$0.00         | \$23.00             |
| Ordering Example: AU-NTB613-NR x 3803-53L x L4 x 626  |                |                     |
| DVANCED FUNCTIONS:  |                |                     |
| Lock ordered with auxiliary Door Position Switch to enable Escape, Return and   |                |                     |
| Privacy function.   | \$0.00         | \$45.00             |
| Ordering Example: AU-NTB613-NR x DPS  | \$0.00         | Ş <del>4</del> 3.00 |
| NURLING: Available for all levers in 613E, 626 and BSP finishes only  |                |                     |
| Outside (KNO) or Inside (KNI) Only  |                | \$109.00            |
| Both Sides (KNB)  | _              | \$109.00            |
| BRASIVE COATING:  | _              | Ş∠ 10.UU            |
|   |                | ¢47.00              |
| Outside (ABCO) or Inside (ABCI) Only  | _              | \$67.00             |
| Both Sides (ABCB)   | _              | \$134.00            |
| OOR THICKNESS: 1-3/4" (For 1-3/8" thick doors, thin door kit must be used)  | _              | STD                 |

#### NOTES:

**SECURITY & YALE\* KEYMARK\* CYLINDERS:** See next page for pricing. These cylinders are priced and discounted separately. Split finishes are not available for the nexTouch® locks.

# nexTouch® Cylindrical Lock



**DESIGNS:** Augusta-AU Monroe - MO Pacific Beach - PB Reflections® - TB, UB

| MODEL# PRODUCT DESCRIPTION |   | ALL FINISHES |
|----------------------------|---|--------------|
| NO RADIO OPTIONS           |   |              |
| NTB613-NR                  | Bored Lock w/Pushbutton Keypad - Cylinder Override              | \$823.00     |
| NTB633-NR                  | Bored Lock w/Pushbutton Keypad - Without Cylinder Override      | \$733.00     |
| NTB623-NR                  | Bored Lock w/Capacitive Touchscreen - Cylinder Override         | \$852.00     |
| NTB643-NR                  | Bored Lock w/Capacitive Touchscreen - Without Cylinder Override | \$762.00     |

CASE LOT: 3

SHIPPING WEIGHT: 7.2 lbs. per lock

| MODEL#      | PRODUCT DESCRIPTION  | ORDERED<br>SEPARATELY | ORDERED<br>WITH LOCKSET |
|-------------|--|-----------------------|-------------------------|
| STRIKES:    |  |                       |                         |
| 202         | Strike Box (Not Plated)                                    | \$2.00                | \$2.00                  |
| 371         | Strike 11/4" Lip with Box                                  | \$11.00               | N/C                     |
| 371         | Strike 1", 1-1/2", 1-3/4" or 2" Lip with Box               | \$22.00               | \$2.00                  |
| 497         | ANSI Strike Lip 1-1/4"                                     | \$54.00               | STD                     |
| 497         | ANSI Strike with 1-1/8", 1-1/2" or 1-3/4" Lip              | \$61.00               | \$18.00                 |
| DEADLOCKING | LATCHBOLTS:  |                       |                         |
| E694        | Beveled, 2-3/4" Backset, 1/2" Throw, 2-1/4" x 1-1/8" Front | \$132.00              | STD                     |
| F694        | Flat, 2-3/4" Backset, 1/2" Throw, 2-1/4" x 1-1/8" Front    | \$152.00              | N/C                     |
| 480B        | Beveled, 2-3/4" Backset, 3/4" Throw, 2-1/4" x 1-1/8" Front | \$252.00              | \$120.00                |
| F480B       | Flat, 2-3/4" Backset, 3/4" Throw, 2-1/4" x 1-1/8" Front    | \$252.00              | \$120.00                |
| 380N        | 2-3/8" Backset, 2-1/4" x 1" Front                          | \$50.00               | N/C                     |

| MODEL#     | PRODUCT DESCRIPTION   | ORDERED<br>SEPARATELY | ORDERED WITH LOCKSET |
|------------|---|-----------------------|----------------------|
| CYLINDERS: |   |                       |                      |
| 1803-53L   | Standard Cylinder 6-Pin   | \$90.00               | N/C                  |
| 5803-53L   | Security Cylinder 6-Pin   | \$359.00              | \$269.00             |
| K800       | Yale <sup>®</sup> KeyMark <sup>®</sup> Large Format Interchangeable Core Only 6-Pin | \$121.00              | \$121.00             |
| K403-53L   | Yale® KeyMark® Cylinder   | \$113.00              | \$113.00             |
| 1210       | Large Format Interchangeable Core Only 6-Pin  | \$83.00               | \$83.00              |
| 5210       | Security Large Format Interchangeable Core Only 6-Pin                               | \$330.00              | \$330.00             |
| K600       | Yale® KeyMark® Small Format Interchangeable Core                                    | \$115.00              | \$115.00             |
| 2803-53L   | Schlage® "C" Keyway Cylinder 6-Pin - 0-bitted or Keyed Random                       | \$90.00               | N/C                  |
| 3803-53L   | Other Manuf. Keyway Cylinder 6-Pin - Keyed Random, Specify Keyway                   | \$113.00              | \$23.00              |
| 100CV1     | Arrow "AR" Keyway Cylinder  | \$90.00               | N/C                  |
| A600       | Best® Keyway Small Format Interchangeable Core 6-or 7-Pin, Specify Keyway           | \$73.00               | \$73.00              |
| 108S       | Schlage® Cylinder Adapter Kit   | \$27.00               | \$27.00              |

Yale® nexTouch® No Radio lock part numbers NTB613, NTB623, NTB623, & NTB643 can be upgraded for use with the Yale Accentra™ Cloud platform by installing the Accentra radio module available to all Yale Multi Family Housing Certified Integrators. **These part numbers can NOT be upgraded to and are not warranted for use with a Z-Wave, Zigbee, or other WiFi compatible system.** 

# nexTouch® Cylindrical Lock



|   | PARTS             |                   |                   |                   |                   |                     |
|---|-------------------|-------------------|-------------------|-------------------|-------------------|---------------------|
| LEVERS ONLY:  | PART NUMBER<br>AU | PART NUMBER<br>MO | PART NUMBER<br>PB | PART NUMBER<br>TB | PART NUMBER<br>UB | 605 613E<br>626 BSP |
| Plain Inside (for use with NTB600)                  | 14-YM00-6040      | 14-5301-6902      | 14-5301-6054      | 14-5301-6201      | 14-5301-6301      |                     |
| Plain Outside (for use with NTB633/643)             | 14-YM00-6060      | 14-5303-6066      | 14-5303-6062      | 14-5303-6203      | 14-5303-6303      | \$84.00             |
| Standard Cylinder Outside (for use with NTB613/623) | 14-YM00-6039      | 14-5305-6056      | 14-5305-6054      | 14-5300-6200      | 14-5300-6300      |                     |
| SFIC Outside (for use with NTB613/623)              | 14-YM00-6030      | 14-5305-0016      | 14-5305-0012      | 14-5305-6206      | 14-5305-6306      | \$104.00            |
| LFIC Outside (for use with NTB613/623)              | 14-YM00-6028      | 14-5305-6059      | 14-5305-6051      | 14-5305-6205      | 14-5305-6305      | \$104.00            |
| OTHER COMPONENTS:                                   |                   |                   | PART NUMBER       |                   |                   | NO FINISH           |
| Motorized Lock Chassis (1-3/8" & 1-3/4" door)       |                   |                   | 14-5361-0902-048  |                   |                   | \$167.00            |
| Battery Cover                                       |                   |                   | 14-B600-0200-999  |                   |                   | \$53.00             |

| MODEL/PART#      | PRODUCT DESCRIPTION  | LIST PRICE |
|------------------|--|------------|
| ACCESSORIES:     |  |            |
| 784              | Optional remote 9VDC power supply with plug-in wall transformer                                    | \$755.00   |
| WH-28            | Remote power and request to enter wire harness   | \$97.00    |
| 14-4761-0106     | 1-3/8" Thin door kit. Includes inside and outside escutcheon spacers as well as a 2-3/8" latchbolt | \$109.00   |
| 14-B600-0111-999 | 3-Wire Door Position Switch  | \$45.00    |



### nexTouch® Sectional Mortise Lock



| ANSI/BHMA CODE                               | FINISH DESCRIPTION         | PART DESIGNATION |  |  |
|--|----------------------------|------------------|--|--|
| BRASS:                                       |                            |                  |  |  |
| 605  | Bright Brass, Clear Coated | 003              |  |  |
| BRONZE:                                      |                            |                  |  |  |
| 613E Dark Oxidized Satin Bronze - equivalent |                            | 13E              |  |  |
| CHROME:                                      |                            |                  |  |  |
| 626 Satin Chrome Plated                      |                            | 025              |  |  |
| PAINTED:                                     |                            |                  |  |  |
| BSP Black Suede Powder Coat                  |                            | BSP              |  |  |

| PRODUCT OPTIONS   | DEDUCT    | ADD      |
|---|-----------|----------|
| LESS CYLINDER: Specify "x LC"   | \$104.00  |          |
| Cylinder rings/collars not furnished with locksets ordered less cylinders.                  | \$104.00  | _        |
| Hotel Function Locksets - Less Cylinder   | \$225.00  | _        |
| IC Housing ordered with locksets (ICLC)   | _         | \$0.00   |
| <b>7-PIN CYLINDERS:</b> Add to 6-Pin cylinder   | _         | \$2.00   |
| <b>DUST GUARD:</b> Prefix "D" to model number (refer to catalog for available cylinders)    | _         | \$69.00  |
| INTERCHANGEABLE CORE CYLINDERS:   |           |          |
| 2196 - LFIC 6-Pin (Includes MK or GMK)  Ordering Example: NTM613 -NR x 2196 x LH x 626      | _         | \$83.00  |
| A620 - SFIC 6-or 7-Pin (Includes MK or GMK)  Ordering Example: NTM613 -NR x A620 x RH x 626 | _         | \$73.00  |
| TORX® SECURITY HEAD SCREWS: Standard size only (add for each screw)                         | _         | \$1.00   |
| Quantity Required: Sectional Trim = 4   | _         | \$4.00   |
| SPECIAL STRIKES:  |           |          |
| Strikes with lip lengths other than 1-1/8" or 1-1/4"  | _         | \$18.00  |
| KNURLING: Available for all knob and levers in any finish except HA, PN and all Reflections | s° levers |          |
| Outside (KNO) or Inside (KNI) Only  | _         | \$109.00 |
| Both Sides (KNB)  | _         | \$218.00 |
| ABRASIVE COATING: Lever   |           |          |
| Outside (ABCO) or Inside (ABCI) Only  |           | \$67.00  |
| Both Sides (ABCB)   | _         | \$134.00 |
| DOORS 1-3/4" THICK TO 2-1/4" THICK:   |           |          |
| Non-keyed   | _         | \$149.00 |
| Single cylinder keyed   | _         | \$236.00 |
| Double cylinder keyed   | _         | \$264.00 |

**NOTE:** Split finishes are not available for the nexTouch® locks.

### nexTouch® Sectional Mortise Lock



**DESIGNS:** Arcadia - AR\* Augusta-AU Carmel - CR Jefferson - JN\* Monroe - MO

Pacific Beach - PB Pinehurst - PN\* Virginia - VI\*

REFLECTIONS DESIGNS: All\*

**ROSE DESIGNS:** R3, R4, R5, R6, R7, R8, R9

Copenhagen - R

<sup>\*</sup>These designs will incur the \$158.00 price adder as established in the standard mortise locks. This includes all Reflections® trim.

| MODEL#       | PRODUCT DESCRIPTION   | ALL<br>FINISHES |
|--------------|---|-----------------|
| NO RADIO OPT | IONS  |                 |
| NTM613-NR    | Mortise Lock w/Pushbutton Keypad - Cylinder Override                          | \$1,148.00      |
| NTM618-NR    | Mortise Lock w/Pushbutton Keypad - Cylinder Override w/Thumbturn              | \$1,173.00      |
| NTM633-NR    | Mortise Lock w/Pushbutton Keypad - Without Cylinder Override                  | \$1,044.00      |
| NTM638-NR    | Mortise Lock w/Pushbutton Keypad - Without Cylinder Override w/Thumbturn      | \$1,069.00      |
| NTM623-NR    | Mortise Lock w/Capacitive Touchscreen - Cylinder Override                     | \$1,177.00      |
| NTM628-NR    | Mortise Lock w/Capacitive Touchscreen - Cylinder Override w Thumbturn         | \$1,202.00      |
| NTM643-NR    | Mortise Lock w/Capacitive Touchscreen - Without Cylinder Override             | \$1,073.00      |
| NTM648-NR    | Mortise Lock w/Capacitive Touchscreen - Without Cylinder Override w/Thumbturn | \$1,098.00      |

| MODEL#   | PRODUCT DESCRIPTION                        | ALL<br>FINISHES |
|----------|--|-----------------|
| STRIKES: |  |                 |
| 2815     | Latchbolt and Deadbolt , Curved Lip (8800) | \$54.00         |
| 2816     | Latchbolt and Deadbolt , Flat Lip (8800)   | \$54.00         |

Yale® nexTouch® No Radio lock part numbers NTM613, NTM618, NTM623, NTM628, NTM633, NTM638, NTM643, & NTM648 can be upgraded for use with the Yale Accentra™ Cloud platform by installing the Accentra radio module available to all Yale Multi Family Housing Certified Integrators. These part numbers can NOT be upgraded to and are not warranted for use with a Z-Wave, Zigbee, or other WiFi compatible system.

## Mortise Motorized Lock Body



| PART NUMBER      | DESCRIPTION          | LIST PRICE |
|------------------|----------------------|------------|
| 50-M600-0100-014 | Lockbody No Deadbolt | \$448.00   |
| 50-M605-0100-014 | Lockbody w/Deadbolt  | \$594.00   |

# Fixed Core Mortise Cylinders

| MODEL# | PRODUCT DESCRIPTION  | CAMS | ORDERED<br>SEPARATELY |      |          |
|--------|--|------|-----------------------|------|----------|
| 2153   | Standard Cylinder for 8800FL, 8800, 8800RL, 350 Series Deadlocks |      | 1" - 1-3/4"           | 2160 | \$104.00 |
| 2123   | Extra Length Cylinder for 8800FL, 8800, 8800RL *                 |      | *1-7/8" - 3-1/2"      | 2160 | \$144.00 |
| 2553*  | Schlage® "C" Keyway Cylinder 6-Pin - 0-bitted or Keyed Random    |      | 1-1/8"                | 2160 | \$104.00 |
|        | 7-Pin Cylinders  | ADD  |                       | _    | \$2.00   |

<sup>\*2553</sup> only available in 606, 612, 613 and 626 finishes.

## Interchangeable Core Mortise Cylinders: LFIC

| MODEL#  | PRODUCT<br>DESCRIPTION | LENGTH             | CAM  | ALL FINISHES |
|---------|------------------------|--------------------|------|--------------|
| MORTISE |                        |                    |      |              |
| 2196    | LFIC Cylinder 6-Pin    | 1-1/2", 1-3/4", 2" | 2160 | \$187.00     |
| 2197    | LFIC Cylinder 7-Pin    | 1-11/16", 2"       | 2160 | \$189.00     |

Security Cylinders

| MODEL#  | PRODUCT<br>DESCRIPTION  | CAM  | ORDERED<br>SEPARATELY | ORDERED WITH<br>LOCKSET ADD |
|---------|-------------------------|------|-----------------------|-----------------------------|
| MORTISE |                         |      |                       |                             |
| 5153    | Security Cylinder 6-Pin | 2160 | \$409.00              | \$305.00                    |
| 5153    | Security Cylinder 7-Pin | 2160 | \$413.00              | \$309.00                    |



| MODEL#  | PRODUCT DESCRIPTION          | CAM  | ORDERED<br>SEPARATELY | ORDERED WITH<br>LOCKSET ADD |
|---------|------------------------------|------|-----------------------|-----------------------------|
| MORTISE |                              |      |                       |                             |
| U5153   | High Security Cylinder 6-Pin | 2160 | \$547.00              | \$443.00                    |
| U5153   | High Security Cylinder 7-Pin | 2160 | \$551.00              | \$447.00                    |

# Security Interchangeable Core Mortise Cylinders

| MODEL#  | PRODUCT DESCRIPTION          | CAM  | ORDERED<br>SEPARATELY | ORDERED WITH<br>LOCKSET ADD |
|---------|------------------------------|------|-----------------------|-----------------------------|
| MORTISE |                              |      |                       |                             |
| 5196    | LFIC Security Cylinder 6-Pin | 2160 | \$506.00              | \$402.00                    |
| 5197    | LFIC Security Cylinder 7-Pin | 2160 | \$510.00              | \$406.00                    |

### Complete Cylinders: SFIC

Note: A620 include Best® keyway core (A600), specify keyway.

| MODEL#  | PRODUCT DESCRIPTION       | CAM | ALL FINISHES |
|---------|---------------------------|-----|--------------|
| MORTISE |                           |     |              |
| A620    | SFIC Cylinder 6- or 7-Pin | KC1 | \$177.00     |

# Yale® Keymark® Cylinders, Cores And Housings

### **MORTISE CYLINDERS:**

| MODEL# | PRODUCT DESCRIPTION           | LENGTHS                      | ALL FINISHES |
|--------|-------------------------------|------------------------------|--------------|
| K100   | Fixed Core Mortise Cylinder   | 1-1/8", 1-1/4"               | \$121.00     |
| K100   | Fixed Core Mortise Cylinder   | 1-1/2", 1-3/4", 2"           | \$257.00     |
| K620   | SFIC Mortise Cylinder         | 1-1/4", 1-3/8", 1-3/4"       | \$219.00     |
| K630   | SFIC Tapered Mortise Cylinder | 1-1/4", 1-3/8"               | \$222.00     |
| K820   | LFIC Mortise Cylinder         | 1-1/2", 1-11/16", 1-3/4", 2" | \$225.00     |

#### **MORTISE CORES:**

| MODEL# | PRODUCT DESCRIPTION   | ALL FINISHES |
|--------|-----------------------|--------------|
| K600   | SFIC Core             | \$115.00     |
| K800   | LFIC Core             | \$121.00     |
| K890   | LFIC Core for Schlage | \$121.00     |

### **MORTISE HOUSINGS:**

| MODEL# | PRODUCT DESCRIPTION          | LENGTHS                      | ALL FINISHES |
|--------|------------------------------|------------------------------|--------------|
| K660   | SFIC Mortise Housing         | 1-1/4", 1-3/8",1-3/4"        | \$104.00     |
| K670   | SFIC Tapered Mortise Housing | 1-1/4", 1-3/8"               | \$107.00     |
| K860   | LFIC Mortise Housing         | 1-1/2", 1-11/16", 1-3/4", 2" | \$104.00     |

When Ordering: Specify finish.

Specify ring/collar size when ordering with cylinder.

# Cylinder Components & Options



### **\*CYLINDER COLLARS:**

| MODEL# | PRODUCT DESCRIPTION                                     | ALL FINISHES |
|--------|---|--------------|
| KP3    | Wave Washer   | \$5.80       |
| 17/ [  | .062"219"   | \$49.20      |
| 1765   | .250"656"   |              |
| 1766   | Tubular Spacer Collar for Mortise and Rim High Security | \$70.30      |
| 1767   | Square Collar for Mortise and Rim                       | \$80.00      |

<sup>\*</sup>Specify dimension. Cylinder collars not furnished with locksets or other products when ordered less cylinders. When cylinders ordered separately, collar length must be specified.

| MODEL/PART#      | PRODUCT DESCRIPTION   | LIST PRICE |
|------------------|---|------------|
| SECTIONAL MORTI  | SECTIONAL MORTISE SCAR PLATE KITS (includes 1 o/s plate & 1 i/s plate): |            |
| 50-M600-0150-033 | O/S with cylinder - I/S no thumbturn                                    |            |
| 50-M600-0151-033 | O/S no cylinder - I/S no thumbturn                                      | \$129.00   |
| 50-M600-0152-033 | O/S with cylinder - I/S with thumbturn                                  | \$129.00   |
| 50-M600-0153-033 | O/S no cylinder - I/S with thumbturn                                    |            |

| MODEL/PART#  | PRODUCT DESCRIPTION   | LIST PRICE |
|--------------|---|------------|
| ACCESSORIES: |   |            |
| 784          | Optional remote 9VDC power supply with plug-in wall transformer | \$755.00   |
| WH-28        | Remote power and request to enter wire harness                  | \$97.00    |



### nexTouch® Exit Trim



| ANSI/BHMA CODE | FINISH DESCRIPTION                      | PART DESIGNATION |  |
|----------------|---|------------------|--|
| BRASS:         |   |                  |  |
| 605            | Bright Brass, Clear Coated              | 003              |  |
| BRONZE:        |   |                  |  |
| 613E           | Dark Oxidized Satin Bronze - equivalent | 13E              |  |
| CHROME:        |   |                  |  |
| 626            | Satin Chrome Plated                     | 025              |  |
| PAINTED:       |   |                  |  |
| BSP            | Black Suede Powder Coat                 | BSP              |  |

| PRODUCT OPTIONS   | DEDUCT   | ADD     |
|---|----------|---------|
| LESS CYLINDER: Specify "x LC" Cylinder rings/collars not furnished with locksets ordered less cylinders.                              | \$104.00 | _       |
| IC Housing ordered with locksets (ICLC)   | _        | \$0.00  |
| 7-PIN CYLINDERS: Add to 6-Pin cylinder  | _        | \$2.00  |
| <b>DUST GUARD:</b> Prefix "D" to model number (refer to catalog for available cylinders)  | _        | \$69.00 |
| INTERCHANGEABLE CORE CYLINDERS:   |          |         |
| 2196 - LFIC 6-Pin (Includes MK or GMK) Ordering Example: NTT613-NR x 2196 x LHR x 626   | _        | \$83.00 |
| A620 - SFIC 6-or 7-Pin (Includes MK or GMK) Ordering Example: NTT613-NR x A620 x RHR x 626  | _        | \$73.00 |
| ADVANCED FUNCTIONS:   |          |         |
| Lock ordered with auxiliary Door Position Switch to enable Escape, Return and Privacy function.  Ordering Example: AU-NTT613-NR x DPS | \$0.00   | \$45.00 |
| TORX® SECURITY HEAD SCREWS: Standard size only (add for each screw)   | _        | \$1.00  |
| Quantity Required: Sectional Trim = 4   | _        | \$4.00  |

**NOTE:** Split finishes are not available for the nexTouch® locks.

### nexTouch® Exit Trim



**DESIGNS:** Augusta-AU Monroe - MO Pacific Beach - PB

| MODEL#           | PRODUCT DESCRIPTION  | ALL FINISHES |
|------------------|--|--------------|
| NO RADIO OPTIONS |  |              |
| NTT613-NR        | Exit Rim Trim w/Pushbutton Keypad - Cylinder Override      | \$1,093.00   |
| NTT623-NR        | Exit Rim Trim w/Capacitive Touchscreen - Cylinder Override | \$1,122.00   |

Yale® nexTouch® No Radio lock part numbers NTT613 & NTT623 can be upgraded for use with the Yale Accentra™ Cloud platform by installing the Accentra radio module available to all Yale Multi Family Housing Certified Integrators. **These part numbers can NOT be upgraded to and are not warranted for use with a Z-Wave, Zigbee, or other WiFi compatible system.** 

### Fixed Core Mortise Cylinders



| MODEL# | PRODUCT DESCRIPTION  | ALL FINISHES |
|--------|--|--------------|
| 2153   | Standard Cylinder for 8800FL, 8800, 8800RL, 350 Series Deadlocks | \$104.00     |
| 2553   | Schlage® "C" Keyway Cylinder 6-Pin - 0-bitted or Keyed Random    | \$104.00     |
| 7PIN   | 7 Pin Adder  | \$2.00       |

### Interchangeable Core Mortise Cylinders: LFIC

| MODEL#  | PRODUCT<br>DESCRIPTION | LENGTH             | CAM  | ALL FINISHES |
|---------|------------------------|--------------------|------|--------------|
| MORTISE |                        |                    |      |              |
| 2196    | LFIC Cylinder 6-Pin    | 1-1/2", 1-3/4", 2" | 2160 | \$187.00     |
| 2197    | LFIC Cylinder 7-Pin    | 1-11/16", 2"       | 2160 | \$189.00     |

## Security Interchangeable Core Mortise Cylinders

| MODEL#             | PRODUCT DESCRIPTION          | CAM  | ORDERED<br>SEPARATELY | ORDERED WITH<br>LOCKSET ADD |  |
|--------------------|------------------------------|------|-----------------------|-----------------------------|--|
| SECURITY CYLINDERS | SECURITY CYLINDERS           |      |                       |                             |  |
| 5153               | Security Cylinder 6-Pin      | 2160 | \$409.00              | \$305.00                    |  |
| MORTISE            |                              |      |                       |                             |  |
| 5196               | LFIC Security Cylinder 6-Pin | 2160 | \$506.00              | \$402.00                    |  |
| 5197               | LFIC Security Cylinder 7-Pin | 2160 | \$510.00              | \$406.00                    |  |

### Complete Cylinders: SFIC

Note: A620 include Best® keyway core (A600), specify keyway.

| MODEL#  | PRODUCT DESCRIPTION       | CAM | ALL FINISHES |
|---------|---------------------------|-----|--------------|
| MORTISE |                           |     |              |
| A620    | SFIC Cylinder 6- or 7-Pin | KC1 | \$177.00     |

# Yale® Keymark® Cylinders, Cores And Housings

### **MORTISE CYLINDERS:**

| MODEL# | PRODUCT DESCRIPTION         | LENGTHS                      | ALL FINISHES |
|--------|-----------------------------|------------------------------|--------------|
| K100   | Fixed Core Mortise Cylinder | 1-1/8", 1-1/4"               | \$121.00     |
| K620   | SFIC Mortise Cylinder       | 1-1/4", 1-3/8", 1-3/4"       | \$219.00     |
| K820   | LFIC Mortise Cylinder       | 1-1/2", 1-11/16", 1-3/4", 2" | \$225.00     |

#### **MORTISE HOUSINGS:**

| MODEL# | PRODUCT DESCRIPTION          | LENGTHS               | ALL FINISHES |
|--------|------------------------------|-----------------------|--------------|
| K660   | SFIC Mortise Housing         | 1-1/4", 1-3/8",1-3/4" | \$104.00     |
| K670   | SFIC Tapered Mortise Housing | 1-1/4", 1-3/8"        | \$107.00     |

When Ordering: Specify finish.

Specify ring/collar size when ordering with cylinder.

# Cylinder Components & Options



### **\*CYLINDER COLLARS:**

| MODEL# | PRODUCT DESCRIPTION | ALL FINISHES |
|--------|---------------------|--------------|
| 1765   | .062"219"           | \$49.20      |
|        | .250"656"           |              |

<sup>\*</sup>Specify dimension. Cylinder collars not furnished with locksets or other products when ordered less cylinders. When cylinders ordered separately, collar length must be specified.

| MODEL/PART#      | PRODUCT DESCRIPTION   | LIST PRICE |
|------------------|---|------------|
| ACCESSORIES:     |   |            |
| 784              | Optional remote 9VDC power supply with plug-in wall transformer | \$755.00   |
| WH-28            | Remote power and request to enter wire harness                  | \$97.00    |
| 14-B600-0111-999 | 3-Wire Door Position Sensor                                     | \$45.00    |





### Trusted every day

#### Phone

1-855-557-5078

**Customer Service Email** 

customer service. yale@assaabloy.com

**Technical Product Support Email** 

techsupport.yale@assaabloy.com

Order Entry Email

orders.yaleus@assaabloy.com

Fax

1-800-338-0965

Website

www.yalecommercial.com

### Contact Us

#### U.S.A.

Yale Locks & Hardware

Address: 225 Episcopal Road Berlin, CT 06037-4004 Tel: 1-800-438-1951 Fax: 1-800-338-0965 yalecommercial.com

### Canada:

**ASSA ABLOY Door Security Solutions Canada** 

Address: 160 Four Valley Drive Vaughan, Ontario L4K 4T9 Tel: 1-800-461-3007 Fax: 1-800-461-8989 assaabloydss.ca

### International:

**ASSA ABLOY Americas International** 

Tel: 1-905-821-7775 Fax: 1-905-821-1429 assaabloyai.com

#### MicroShield®

ASSA ABLOY Group companies offer MicroShield®, an anti-microbial coating for door hardware. MicroShield uses proven silver ion-based technology from Agion®, a leading provider of antimicrobial solutions, to stem the spread of bacteria and other microbes.

MicroShield® is a registered trademark of ASSA ABLOY Access and Egress Hardware Group, Inc.



The Agion antimicrobial is not intended as a substitute for good hygiene. Coated products must still be cleaned to ensure the surfaces will be free of destructive microbes. ASSA ABLOY makes no representations or warranties, express or implied, as to the efficacy of the Agion antimicrobial. A copy of the Agion warranty is available upon request. Agion is a registered trademark of Agion Technologies, Inc., Wakefield, MA, USA.

**THE YALE BRAND**, with its unparalleled global reach and range of products, reassures more people in more countries than any other consumer locking solution.

**THE ASSA ABLOY GROUP** is the world 's leading manufacturer and supplier of locking solutions, dedicated to satisfying end-user needs for security, safety and convenience.

Yale Commercial is a business associated with ASSA ABLOY Access and Egress Hardware Group, Inc., an ASSA ABLOY Group company. Copyright © 2001-2024, ASSA ABLOY Access and Egress Hardware Group, Inc. All rights reserved. Reproduction in whole or in part without the express written permission of ASSA ABLOY Access and Egress Hardware Group, Inc. is prohibited. Patent pending and/or patent www.assaabloydss.com/patents.

Part of ASSA ABLOY 42001-02/24