# 7100 Series

# Electric Strikes for Adams Rite Deadlatches & Cylindrical Locks

Designed for use with Adams Rite deadlatches or cylindrical locksets with 1/2" [12.7 mm] to 5/8" [15.9 mm] latchbolt projection. For use in aluminum, hollow metal, or wood applications.

# 7100



7140





7110



# **Function**

Remote electrical control of any door equipped with an Adams Rite 4500, 4700 (discontinued), or 4900 Deadlatch or cylindrical lockset with 1/2" [12.7 mm] to 5/8" [15.9 mm] latchbolt projection. Electrical actuation unlocks the keeper, releasing the latchbolt so the door may be opened without operating the latch itself.

## Certifications

UL 1034 burglary-resistant listed UL 294 listed

## **Features**

#### Case

1" x 3-3/8" x 1-5/8" deep [25.4 mm x 85.7 mm x 41.3 mm deep].

#### **Strike Opening**

5/8" x 1-7/16" x 1/2" deep [15.9 mm x 36.5 mm x 12.7 mm deep]. Bolt retaining keeper is stainless steel. Strike accepts bolt of any Adams Rite 4500, 4700 (discontinued), or 4900 Deadlatch or cylindrical latches.

#### Strike Lip

Basic strike has lip of proper length for 1-3/4" [44.5 mm] thick door that closes flush with jamb edge. Where door thickness or jamb shape differs from this standard relationship, lip extension kits are available, specified by last dash number.

· Lip extension kits not available on 7101 or 7131.

#### **Latchbolt Projection**

1/2" to 5/8" [12.7 mm to 15.9 mm]

#### **Faceplate**

Available in a variety of architectural finishes. Faceplates are also available sold separately.

7100	1-1/4" x 4-7/8" [31.8 mm x 123.8 mm]	Flat with radius corners		
7101	1-1/4" x 4-7/8" [31.8 mm x 123.8 mm]	Radiused to match nose on inactive leaf in a pair of narrow stile doors.		
7110	1-7/16" x 7-15/16" [36.5 mm x 201.6 mm]	Flat with radius corners		
7111	1-7/16" x 10-1/4" [36.5 mm x 260.4 mm]	Flat with radius corners		
7130	1-1/4" x 6-7/8" [31.8 mm x 174.6 mm]	Flat with radius corners		
7131	1-1/4" x 6-7/8" [31.8 mm x 174.6 mm]	Radiused to match nose on inactive leaf in a pair of narrow stile doors		
7140	1-1/4" x 4-7/8" [31.8 mm x 123.8 mm]	Flat with square corners		

7130/7131: Large 6-7/8" faceplate is designed to cover strike opening when converting from an MS® pivotedbolt deadlock to deadlatch.



#### Standard Package

Individually boxed with mounting screws, mounting clips, adhesive shims to accommodate jamb or stile extrusion thickness greater or less than nominal 1/8" [3.2 mm].

7140 Includes mounting clips and adhesive shims for use where welded tabs are omitted.

#### **Shipping Weight**

2 lbs [0.91 kg].

#### Electrical

#### Voltage

Available in 12, 16, or 24 Volt AC and DC. DC continuous units are silent, AC intermittent units "buzz" on operation.

#### **Current Draw**

0.33 A at 12 VDC 1.42 A at 12 VAC 0.22 A at 16 VDC 0.63 A at 16 VAC 0.17A at 24 VDC 0.74 A at 24 VAC

#### Fail Safe | Fail Secure

Field selectable at time of installation. However, AC intermittent solenoid must not be used continuously in either.

# **Options**

- Available with two Form 'C' monitoring switches to indicate when the latchbolt is engaged in the strike and whether the strike jaw is blocked.
  Not available on 7130/7131, 7140.
- Lip extension kits for various dimensions of door centerline to jamb edge; for flat faceplates only. Not available on 7101 or 7131.

#### Modular Packaging

Match one strike body kit with one faceplate kit to make a complete electric strike. Faceplate kits contain all hardware to mount electric strike. Please contact factory or sales representative for details.

## **Related Products**

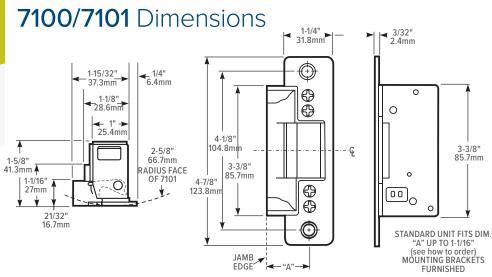
#### 7100/7101, 7110/7111, 7130/7131, 7140

When purchasing this product, please consider the following related products, available separately:

DEADLATCHES	EXIT DEVICES	ACCESSORIES	POWER
4510, 4530, 4900, 4920AN Series Deadlatches	8300, 8400 Mortise Exit Device	Lip Extension Kits, Modular Kits, Monitor Kits, Faceplate Kits	PS-1 Power Supply, 4603 Rectifier, 4605/4606 Transformer, Piezo Horn audible indicator, ElectroLynx connector

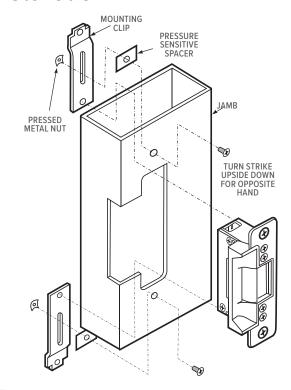






#### Jamb Preparation Ę 1-1/4" 31.8mm CYLINDER € OF ADAMS RITE LATCH 6-1/8" 155.8mm 0 1-7/16" 36.5mm 4-7/8" 123.8mm HORIZONTAL Ç OF ELECTRIC STRIKE AND LATCHBOLT 3-3/8" 85.7mm 5/32" 4mm R (4 PLACES) DRILL & CsK FOR 8-32 SCREW (2 PLACES) "A" 21/32" 16.7mm VERTICAL $\widehat{\mathbb{Q}}$ OF ELECTRIC STRIKE FACEPLATE DIRECTLY OPPOSITE $_{\widehat{\mathbb{Q}}}$ OF DEADLATCH

# Installation



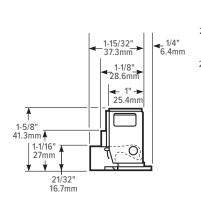
# How to Order

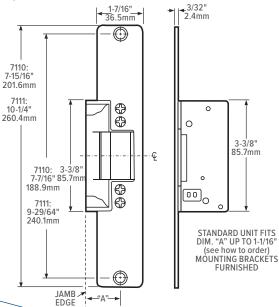
7100/7101 Electric Strikes: Specify quantity and the following information. Order related products separately.

MODEL	FACEPLATE SHAPE	VOLTAGE	CURRENT AND DUTY	FEATURES*	FINISH**	LIP EXTENSIONS (DIM. A)*** (DOOR CENTERLINE TO JAMB EDGE)	
710	0	-3	1	О	-628	-00	
	0 Flat	3 12 Volt	1 DC Continuous or Intermittent	0 Standard/Fail-Secure	313 Dark Bronze Anodized	00 1-1/16" or less	<b>05</b> 2"
	1 Radius	Radius 4 16 Volt 4 AC Intermittent		<b>5</b> Fail-Safe	335 Black Anodized	01 1-1/2"	07 2-1/4"
	5 24 Volt			7 Monitored/ Fail-Safe	<b>626</b> Satin Chrome	02 1-5/8"	09 2-1/2"
				9 Monitored/Fail-Secure	628 Clear Anodized	03 1-3/4"	<b>12</b> 2-7/8"

\*Fail-secure can be field converted to fail-safe or vice-versa. \*\*7101 available in 313, 335, 628 only. \*\*\*Lip Extensions not available on 7101.

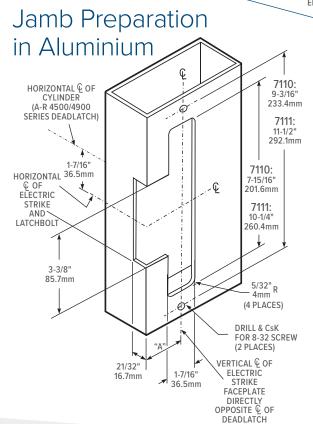


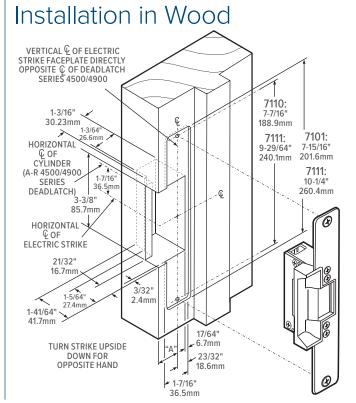






Wood





### How to Order

7110/7111 Electric Strikes: Specify quantity and the following information. Order related products separately.

MODEL	FACEPLATE LENGTH	VOLTAGE	CURRENT AND DUTY	FEATURES*	FINISH	LIP EXTENSIONS (DIM. A) (DOOR CENTERLINE TO JAMB EDGE)	
711	0	-3	1	О	-652	-00	
	<b>0</b> 7-15/16"	<b>3</b> 12 Volt	1 DC Continuous or Intermittent	0 Standard/Fail-Secure	<b>652</b> Satin Chrome	00 1-1/16" or less	05 2"
	<b>1</b> 10-1/4"	<b>4</b> 16 Volt	4 AC Intermittent	<b>5</b> Fail-Safe		01 1-1/2"	<b>07</b> 2-1/4"
		<b>5</b> 24 Volt		7 Monitored/ Fail-Safe		02 1-5/8"	09 2-1/2"
				9 Monitored/Fail-Secure		03 1-3/4"	<b>12</b> 2-7/8"

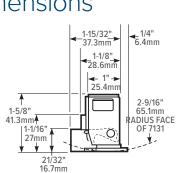
<sup>\*</sup>Fail-secure can be field converted to fail-safe or vice-versa

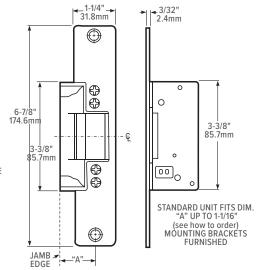


Aluminium

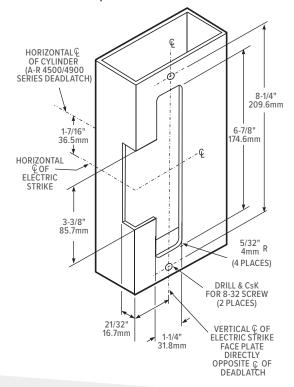
All measurements are approximate and are provided for informational purposes only. Refer to the product Installation Instructions.

# **7130/7131**Dimensions

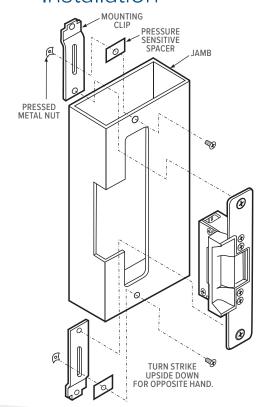




# Jamb Preparation



# Installation



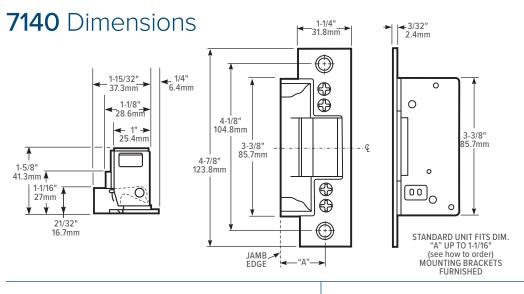
# How to Order

7130/7131 Electric Strikes: Specify quantity and the following information. Order related products separately.

MODEL	FACEPLATE SHAPE	VOLTAGE	CURRENT AND DUTY	FEATURES*	FINISH	LIP EXTENSIONS (DIM. A)** (DOOR CENTERLINE TO JAMB EDGE)	
713	0	-3	1	0	-313	-00	
	0 Flat	<b>3</b> 12 Volt	1 DC Continuous or Intermittent	0 Standard/Fail-Secure	313 Dark Bronze Anodized	00 1-1/16" or less	05 2"
1 Radius		4 16 Volt	4 AC Intermittent	<b>5</b> Fail-Safe	335 Black Anodized	01 1-1/2"	07 2-1/4"
		<b>5</b> 24 Volt			628 Clear Anodized	02 1-5/8"	09 2-1/2"
						03 1-3/4"	<b>12</b> 2-7/8"

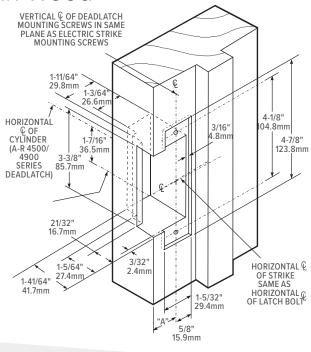
<sup>\*</sup>Fail-secure can be field converted to fail-safe or vice-versa. \*\*Lip Extensions not available on 7131.



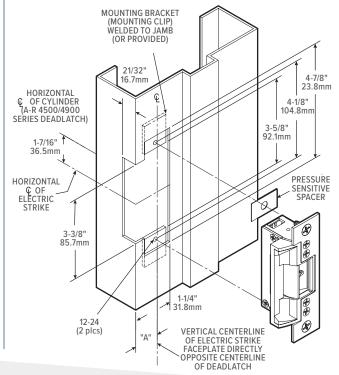




# Jamb Preparation in Wood



# Jamb Preparation & Installation in Steel



# How to Order

7140 Electric Strike: Specify quantity and the following information. Order related products separately.

MODEL	VOLTAGE	CURRENT AND DUTY	FEATURES*	FINISH	LIP EXTENSIONS (DIM. A) (DOOR CENTERLINE TO JAMB EDGE)	
7140	-3	1	0	-628	-00	
	<b>3</b> 12 Volt	1 DC Continuous or Intermittent	O Standard/Fail-Secure	313 Dark Bronze Anodized	<b>00</b> 1-1/16" or less	05 2"
	4 16 Volt 4 AC Intermittent		<b>5</b> Fail-Safe	335 Black Anodized	01 1-1/2"	07 2-1/4"
	<b>5</b> 24 Volt			<b>626</b> Satin Chrome	02 1-5/8"	09 2-1/2"
				628 Clear Anodized	03 1-3/4"	<b>12</b> 2-7/8"

<sup>\*</sup>Fail-secure can be field converted to fail-safe or vice-versa

