







# 7200 Series

# Fire-Rated Electric Strikes

**7240 Fire-Rated Electric Strikes** with 4-7/8" [123.8 mm] faceplates are designed for cylindrical locksets with up to 5/8" [15.9 mm] latchbolt projection.

**7270 Fire-Rated Electric Strikes** with 4-7/8" [123.8 mm] faceplates are designed for mortise or cylindrical locksets with up to 3/4" [19.1 mm] latchbolt projection without a deadbolt.

Both models are for use in hollow metal door jambs.

### **Function**

Remote electrical control of hollow metal doors equipped with cylindrical locksets with up to 5/8" [15.9 mm] latchbolt projection (7240) or mortise or cylindrical lockset with up to 3/4" [19.1 mm] latchbolt projection (7270). Electrical actuation unlocks the keeper, releasing the latchbolt so the door may be opened without operating the latch itself. Fire-rated in fail secure mode only.



UL 10C fire rated, 3 hour single door (fail secure only) CAN/ULC-S104 fire door conformant





7240

7270

## **Features**

#### Case

**7240**: 1" x 3-3/8" x 1-5/8" deep [25.4 mm x 85.7 mm x 41.3 mm deep]

7270: 1" x 3-3/8" x 1-7/8" deep [25.4 mm x 85.7 mm x 47.6 mm deep]

#### **Strike Opening**

Bolt retaining keeper and strike lip are stainless steel. Strike accepts bolts from a variety of locksets.

**7240:** 5/8" x 1-7/16" x 9/16" deep [15.9 mm x 36.5 mm x 14.3 mm deep]

**7270:** 3/4" x 1-7/16" x 5/8" deep [19.1 mm x 36.5 mm x 15.9 mm deep]

#### Strike Lip

Basic strike has lip of proper length for 1-3/4" [44.5 mm] thick door that closes flush with jamb edge.

#### **Faceplate**

Measures 1-1/4" x 4-7/8" [31.8 mm x 123.8 mm]; flat with square corners

#### **Latchbolt Projection**

**7240:** 5/8" [15.9 mm] **7270:** 3/4" [19.1 mm]

#### Standard Package

Individually boxed with mounting screws. Includes mounting clips and adhesive shims for use where welded tabs are omitted.

#### **Shipping Weight**

2 lbs [0.91 kg].



## Electrical

#### Voltage

Available in 12 or 24 Volt AC and DC. DC continuous units are silent, AC intermittent units "buzz" on operation.

#### **Current Draw**

1.42 A at 12 VAC 0.33 A at 12 VDC 0.17 A at 24 VDC 0.74 A at 24 VAC

#### Fail Safe | Fail Secure

Assembled for fail-secure (locked when unpowered) operation.

# **Options**

- · Available with two Form 'C' monitoring switches to indicate when the latchbolt is engaged in the strike and whether the strike jaw is blocked.
- · Available with lip extension kit. Specify when ordering if required.

#### **Product Note**

All 3/4" throw latches require 1/8" minimum door gap. Horizontal center line of strike must match line of mortise latchbolt.

## How to Order

7240, 7270 Electric Strikes: Specify quantity and the following information. Order related products separately.

MODEL	APPLICATION	VOLTAGE	CURRENT AND DUTY	FEATURES*	FINISH	LIP EXTENSIONS (DIM. A) (DOOR CENTERLINE TO JAMB EDGE FOR INTERIOR FRAMES)
72	40	-3	1	0	-630	-50
	40 Cylindrical Latches	<b>3</b> 12 Volt	1 DC Continuous or Intermittent	<b>0</b> Fail-Secure	<b>630</b> Satin Stainless	<b>00</b> 1-1/16" or less
	70 Mortise Latches	<b>5</b> 24 Volt	4 AC Intermittent	9 Monitored/Fail-Secure		50 1-3/8"

<sup>\*</sup>Not available Fail-Safe

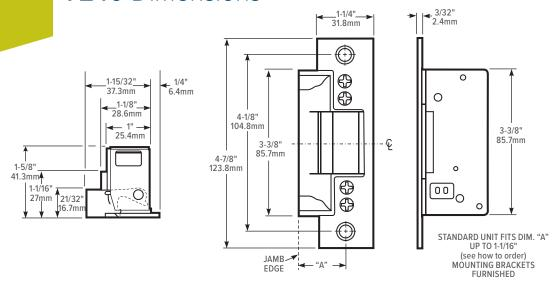
### **Related Products**

When purchasing this product, please consider the following related products, available separately:

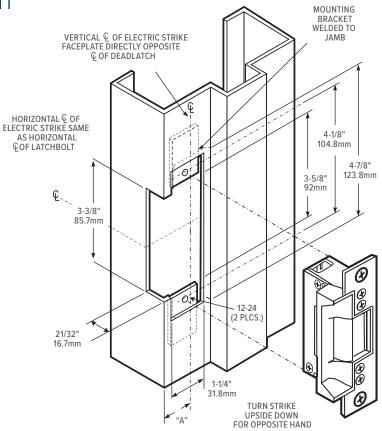
ACCESSORIES	POWER			
Lip Extension Kits	PS-1 Power Supply, 4603 Rectifier, 4605/4606 Transformer, Piezo Horn audible indicator, ElectroLynx connector			



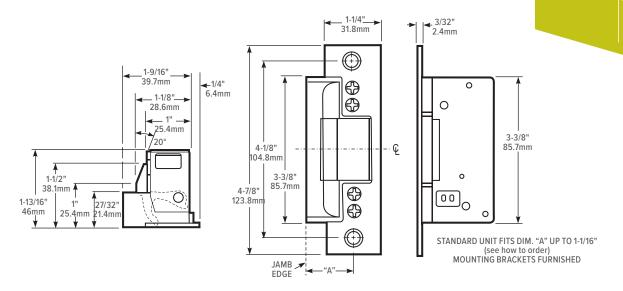
## 7240 Dimensions



# Installation in Steel Jamb



# 7270 Dimensions



# Installation in Steel Jamb

