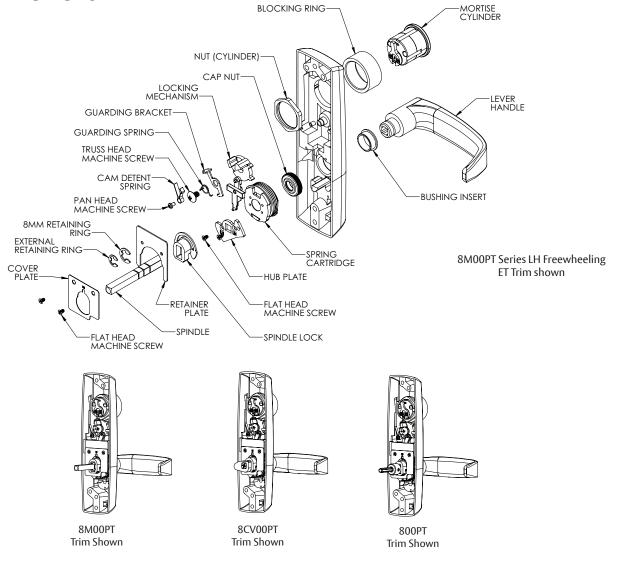
Installation Instructions



800PT & 900PT Series

Freewheeling Lever Handle with Exit Device Spindle Interaction



A WARNING

Attention Installer: Improper installation may result in damage to the product and void the factory warranty.

1-800-543-3658 • techsupport.corbinrusswin@assaabloy.com

Copyright \odot 2023 ASSA ABLOY Access and Egress Hardware Group, Inc. All rights reserved. Reproduction in whole or in part without the express written permission of ASSA ABLOY Access and Egress Hardware Group, Inc. is prohibited. Patent pending and/or patent www.assaabloydss.com/patents.

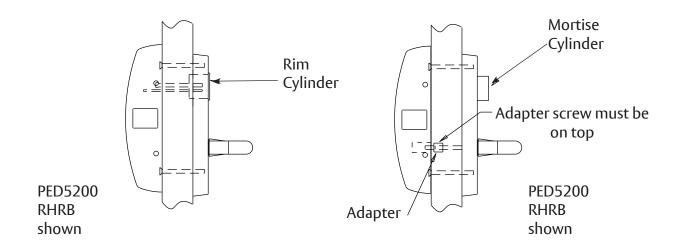
FM606 01/23

Freewheeling Lever Handle with Exit Device

Installation Instructions

Russwin 22 ASSA ABLOY

800PT / 900PT Series trim used with PED5200, PED5200 A, PED5200 HC, and PED5200 A HC rim type exit devices.

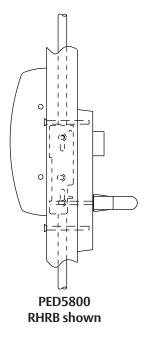


Important: See instruction sheet FM577 for PED5200 (A) AND PED5200 (A) HC and FM578 for PED4200 exit devices mounting. Securely fasten adapter to spindle with set screw before mounting.

8CV00PT / 9CV00PT Series trim used with PED4800, PED4800A MD, PED5800 MD, PED5800 A MD, PED5800 WD and PED5800 A WD concealed vertical rod exit devices.

Important: See proper instruction sheet for exit device mounting.

FM582 - For PED4800 and PED4800 A FM608 - For PED5800 WD and PED5800 A WD FM581 - For PED5800 MD and PED5800 A MD



FM606 01/23

1-800-543-3658 • techsupport.corbinrusswin@assaabloy.com

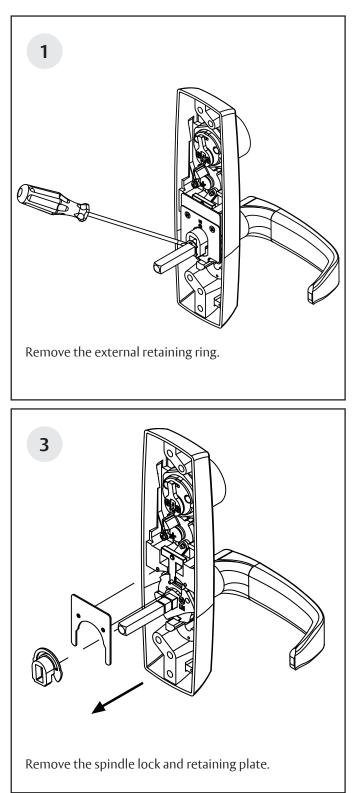
Copyright © 2023 ASSA ABLOY Access and Egress Hardware Group, Inc. All rights reserved. Reproduction in whole or in part without the express written permission of ASSA ABLOY Access and Egress Hardware Group, Inc. is prohibited. Patent pending and/or patent www.assaabloydss.com/patents.

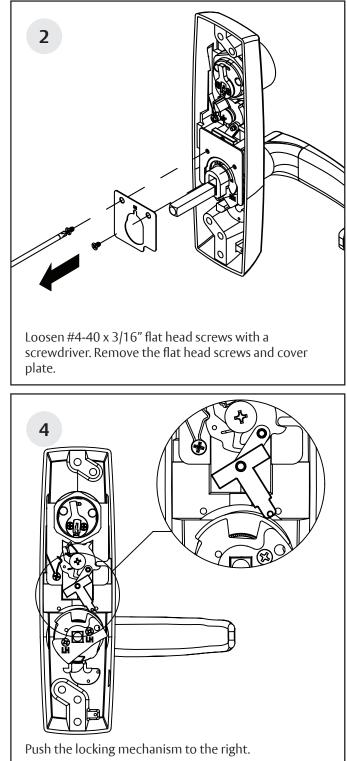
2

Freewheeling Lever Handle with Exit Device

Installation Instructions







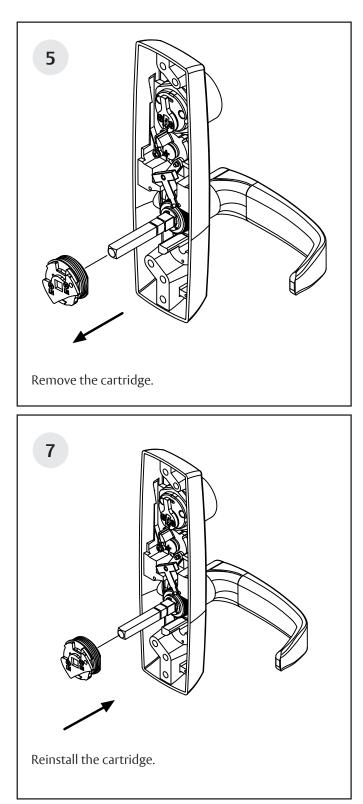
1-800-543-3658 • techsupport.corbinrusswin@assaabloy.com

Copyright © 2023 ASSA ABLOY Access and Egress Hardware Group, Inc. All rights reserved. Reproduction in whole or in part without the express written permission of ASSA ABLOY Access and Egress Hardware Group, Inc. is prohibited. Patent pending and/or patent www.assaabloydss.com/patents.

Freewheeling Lever Handle with Exit Device

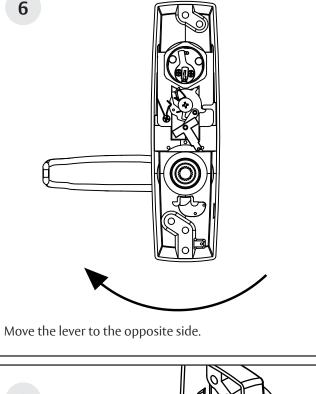
Installation Instructions

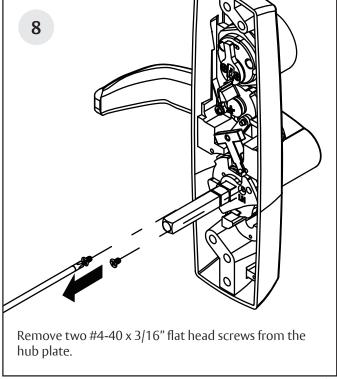




1-800-543-3658 • techsupport.corbinrusswin@assaabloy.com

Copyright \bigcirc 2023 ASSA ABLOY Access and Egress Hardware Group, Inc. All rights reserved. Reproduction in whole or in part without the express written permission of ASSA ABLOY Access and Egress Hardware Group, Inc. is prohibited. Patent pending and/or patent www.assaabloydss.com/patents.

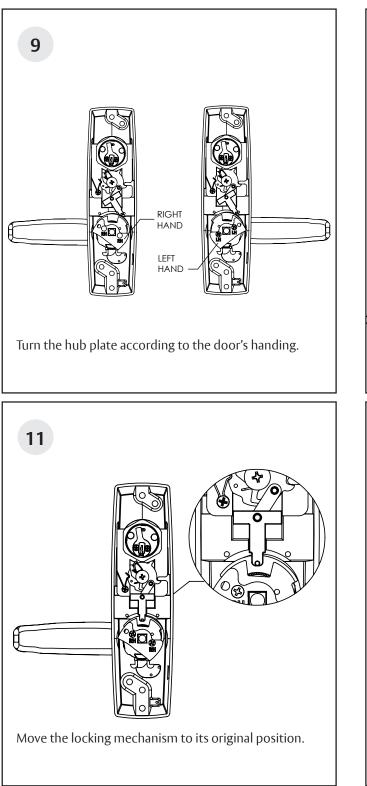


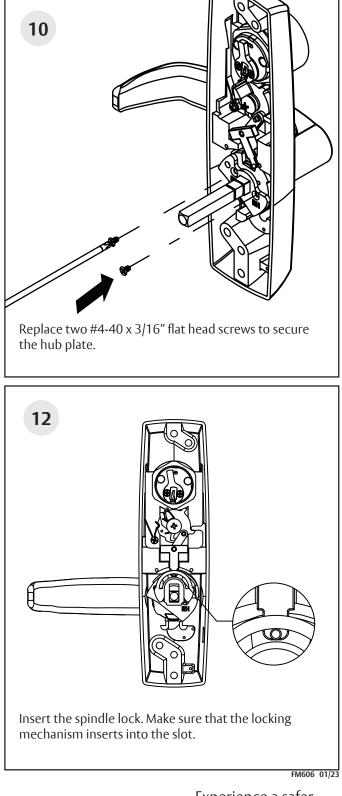


Freewheeling Lever Handle with Exit Device

Installation Instructions







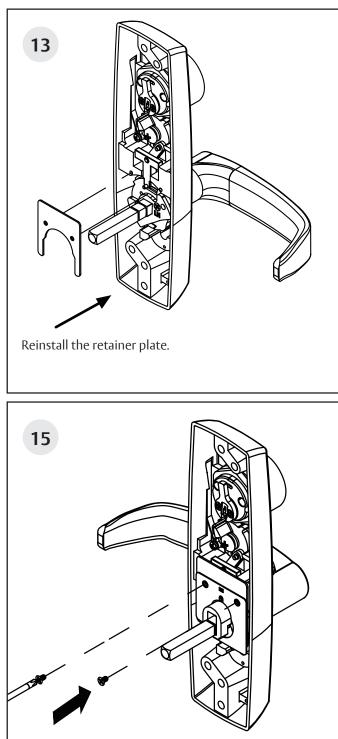
Copyright © 2023 ASSA ABLOY Access and Egress Hardware Group, Inc. All rights reserved. Reproduction in whole or in part without the express written permission of ASSA ABLOY Access and Egress Hardware Group, Inc. is prohibited. Patent pending and/or patent www.assaabloydss.com/patents.

^{1-800-543-3658 •} techsupport.corbinrusswin@assaabloy.com

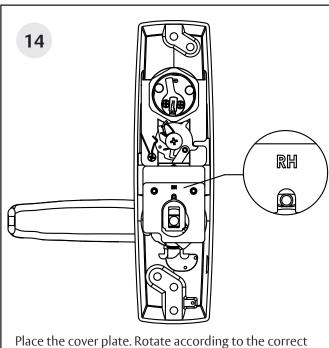
Freewheeling Lever Handle with Exit Device

Installation Instructions

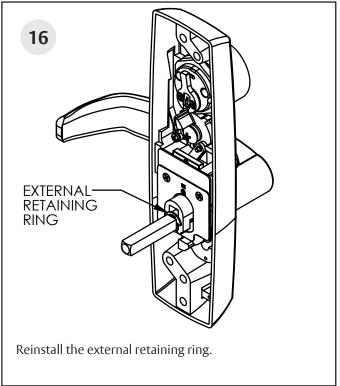




Reinstall #4-40 x 3/16" flat head screws.



Place the cover plate. Rotate according to the correct handing.



FM606 01/23

1-800-543-3658 • techsupport.corbinrusswin@assaabloy.com

Copyright \odot 2023 ASSA ABLOY Access and Egress Hardware Group, Inc. All rights reserved. Reproduction in whole or in part without the express written permission of ASSA ABLOY Access and Egress Hardware Group, Inc. is prohibited. Patent pending and/or patent www.assaabloydss.com/patents.

Freewheeling Lever Handle with Exit Device

Installation Instructions



Copyright © 2023 ASSA ABLOY Access and Egress Hardware Group, Inc. All rights reserved. Reproduction in whole or in part without the express written permission of ASSA ABLOY Access and Egress Hardware Group, Inc. is prohibited. Patent pending and/or patent www.assaabloydss.com/patents.

Experience a safer and more open world

FM606 01/23



WARNING

This product can expose you to lead which is known to the state of California to cause cancer and birth defects or other reproductive harm. For more information go to www. P65warnings.ca.gov.

1-800-543-3658 • techsupport.corbinrusswin@assaabloy.com

Copyright © 2023 ASSA ABLOY Access and Egress Hardware Group, Inc. All rights reserved. Reproduction in whole or in part without the express written permission of ASSA ABLOY Access and Egress Hardware Group, Inc. is prohibited. Patent pending and/or patent www.assaabloydss.com/patents.