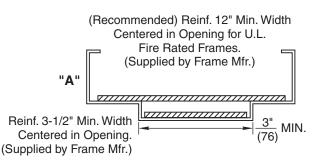
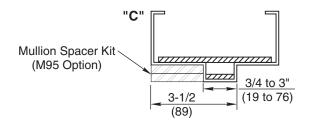
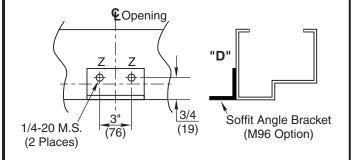
FRAME APPLICATIONS



Recommended for double rabbeted frames where stop face is less than 3" (76) wide.

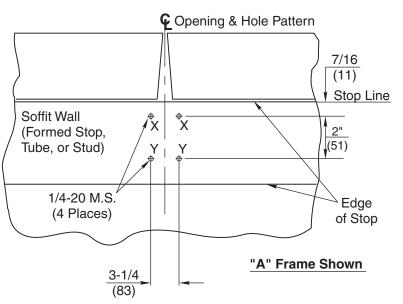


Recommended for header configuration with less than 3" (76) of mounting surface.



SOFFIT PREP (TOP VIEW)

—TYPICAL FOR ALL FRAMES—



Application	Holes Required
"A"	X & Y
"C"	X & Y (Note 6)
"D"	X & Z

Notes:

- 1. Do not scale drawing. Dimensions shown in inches(mm).
- 2. Prepare mounting holes when installing the mullion. Use this template for structural frame preparation.
- 3. Metal frames should provide mounts to maintain not less than (3) full screw threads engaged.
- 4. Wood frames should provide not less than 5/8 (16) screw engagement to structural beam (construction grade lumber, or better).
- 5. 900(A) Series and 900(B)KM Series mullions are made from 2" x 3" (51 x 76) tubular steel. Locate device from mullion face (strike seat).
- 6. Two flat head 1/4-20 x 1-1/4 machine screws are included with Mullion Spacer Kit (M95 Option) when so ordered.

907(A), 908(A) & 910 Mullions 907BKM, 908BKM & 910KM Mullions Frame Preparation ASSA ABLOY

www.corbinrusswin.com

SUPERSEDES DO NOT SCALE DRAWING

TEMPLATE NUMBER T31074

DATE 02-08