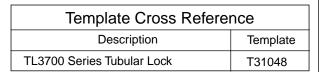
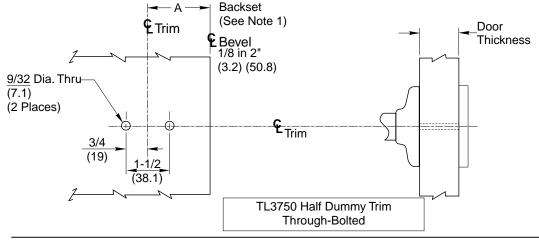
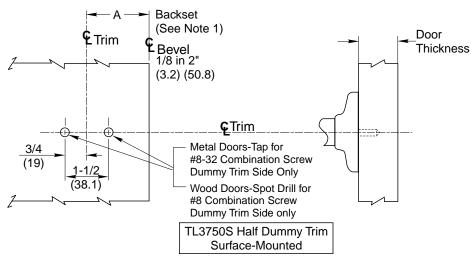
Notes: 1. Backset is measured from centerline of bevel which is centerpoint of door thickness.

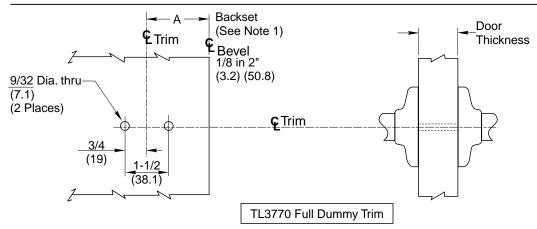








Backset A	
2-3/4 (69.9)	Regular
2-3/8 (60.3)	Optional



RESPONSIBILITY

Door and Frame Manufacturers are responsible for providing adequate construction or reinforcements for proper installation of hardware shown. All architectural builders hardware must be installed on properly reinforced doors and frames, regardless of the type, material, or method of construction.

TL3750 TL3750S, TL3770

Dummy Trim

www.corbinrusswin.com

Do Not Scale Drawing Supersedes Dr. Арр. Template T31049 07-07