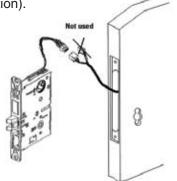
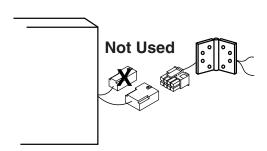
FM212 1/14

## ElectroLynx® Connector System For ASSA ABLOY Group Doors and Hinges with ElectroLynx® Connector System

 Plug 8-pin lock connector into 8-pin door connector (4-pin door connector not used for this application).



- Install lock per instruction sheet provided
- Plug 8-pin door connector into 8-pin hinge connector (4-pin door connector not used for this application).



• Wire hinge to power source

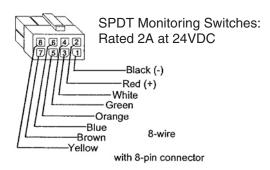
For non ElectroLynx Connector System, door install available retrofit harness and use with ElectroLynx hinge. Follow installation instructions for ElectroLynx Connector System.

For non ElectroLynx Connector System door and hinge, remove connector on lock (warranty void if rectifier module is removed). Use proper crimp splices or wire nuts in accordance with local code for terminating connections. No polarity of wires is required.

Use template T30970 for door preparation

 Electrical Specifications 24 Volts AC/DC +/-10% Operating Current 390 mA

12 Volts AC/DC +/-10% Operating Current 880 mA



	8 PIN RECEPTACLE								4 PIN RECEPTACLE			
ML20900 SERIES MORTISE LOCK	1-BLACK	2-RED	3-WHITE	4-GREEN	5-ORANGE	6-BLUE	7-BROWN	8-YELLOW	9-VIOLET	10-GRAY	11-PINK	12-TAN
	POWER		REQUEST TO EXIT MONITOR M92			LATCH BOLT MONITOR M91			_			
	(-)	(+)	Common	Normally Open	Normally Closed	Common	Normally Open	Normally Closed	NOT			
						SECURITY MONITOR M105			USED			
						Common	Normally Open (Unlocked)	Normally Closed				

Hardwiring Made Easy®

ElectroLynx



As part of their promise to provide innovative, fast and effective high security solutions to their customers, ASSA ABLOY Group companies offer ElectroLynx®, a universal quick-connect system that simplifies the electrification of the door opening. ElectroLynx® is a registered trademark of ASSA ABLOY Inc.

