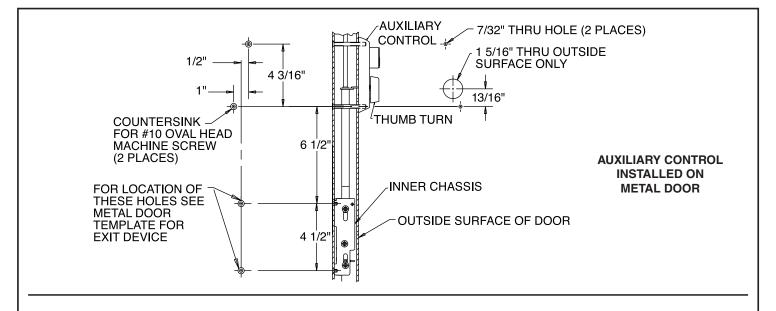
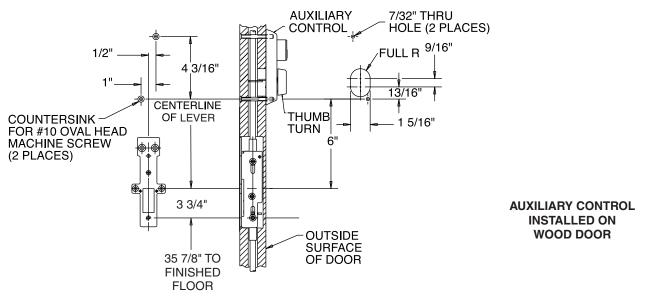
### **Installation Instructions**

## MP9800 Series Multi-Point Lock Auxiliary Control







#### **INSTRUCTIONS**

- 1. PREPARE DOOR USING APPROPRIATE MP9800 SERIES INSTRUCTIONS.
- 2. PREPARE DOOR FOR AUXILIARY CONTROL AS ILLUSTRATED ABOVE.
- 3. MOUNT MP9800 SERIES TO DOOR FOLLOWING APPROPRIATE INSTRUCTIONS.
- 4. MOUNT AUXILIARY CONTROL TO DOOR AS ILLUSTRATED ABOVE.

#### **OPERATION**

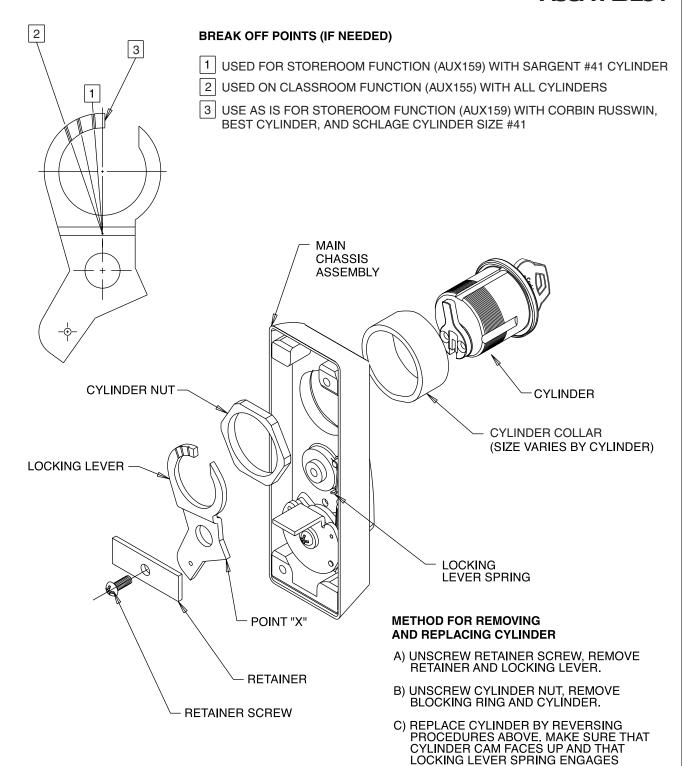
THE STOREROOM (AUX159) AUXILIARY CONTROL IS OPERATIVE ONLY WHEN THE KEY IS IN THE CYLINDER AND TURNED.

THE CLASSROOM (AUX155) AUXILIARY CONTROL CAN BE MADE OPERATIVE OR INOPERATIVE BY TURNING THE KEY.

# MP9800 Series Multi-Point Lock Auxiliary Control



**ASSA ABLOY** 



Corbin Russwin 225 Episcopal Road Berlin, CT 06037 Phone: 800-810-WIRE Fax: 800-447-6714 corbinrusswin.com

permission of Corbin Russwin, Inc. is prohibited.

ASSA ABLOY is the global leader in door opening solutions, dedicated to satisfying end-user needs for security, safety and convenience

Copyright © 2016 Corbin Russwin Inc., an ASSA ABLOY Group company.
All rights reserved. Reproduction in whole or in part without the express written

LOCKING LEVER AT POINT "X".