


# 10 SERIES

### **Rim Exit Device**

The 10 Series **rim exit device** is super-heavy-duty panic and **fire exit hardware** for use on all types of single and double doors with mullions. The patented mounting plate and strike locator system ensures the easiest and most accurate installation of panic hardware available.



# **Benefits**

- Tough and durable design for years of trouble-free service in high-use, high-abuse environments
- Patented mounting plate and strike locator system replaces paper templates
- Fast and easy installation saves time and money
- Minimal door prep saves time and money
- Outside trims are easily changed or re-keyed without removing device from door
- Heavy duty angled end cap deflects damage away from device

## **Features**

- All exposed surfaces are finished over stainless steel with PVD, an environmentally-friendly finishing process
- Tested beyond 1,000,000 cycles -Twice the cycling required for Grade 1 UL testing
- Non-handed

- Stainless steel deadlocking, Pullman-type latch bolt
- Field sizeable
- 1/8 turn hex or cylinder dogging

# **Mechanical Options**

- F 3-Hour Fire Rated
- H Hurricane Rated
- AM Anti-Microbial Coating
- CD Cylinder Dogging
- HD Hex Dogging (Std.)
- LD Less Dogging

- SLR Silencer
- 99 Surface Strike (Std.)
- 98 Semi Mortise Strike
- EC1 Heavy duty angled end cap (Std.)
- EC2 Flush end cap

- 24 Fits 24" Door Width
- 30 Fits 30" Door Width
- 36 Fits 36" Door Width (Std.)
- 48 Fits 48" Door Width

For full list of available mechanical options, see 10 Series How To Order page

#### **Electrical Options**

- Exit Alarm (EA)
- Electric Dogging (ED)
- Electric Latch Retraction with Request to Exit Switch (ER EX)
- Delayed Egress Self Contained (EE)
- Delayed Egress with Latch Retraction (EE ER)

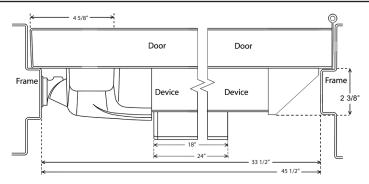
- Electric Integration (EI)
- Electric Unlock (EU)
- Latch Bolt Signaling (LX)
- Latch Bolt Signaling for High Voltage (LXV)
- Electric Switching (ES)
- Request to Exit (EX)

 Request to Exit for High Voltage (EXV)

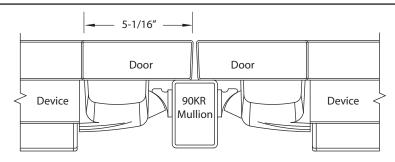
Refer to Electrified Options section for more information



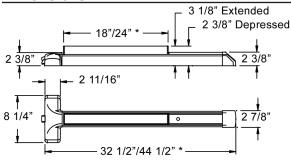
### **Single Door**



#### **Double Door with 90KR Mullion**



# **Dimensions**



- \* 18" and 32 1/2" dimension for 36" door
- \* 24" and 44 1/2" dimension for 48" door

# **Listings and Approvals**



**UL Listed Panic Hardware** 



UL Listed Fire Exit Hardware for 3 hours, maximum 4'x10' single doors and pairs of 8'x8' with F90KR keyed removable mullion



Meets ADA requirements



ANSI/BHMA certified A156.3



UBC 97. Standard 7-2 and UL10B/ UL10C for positive pressure



Meets NFPA 80 & 101 for Life Safety

State of Florida Approval



Texas Department of Insurance



California State Fire Marshall

For detailed windstorm and fire listings, visit www.detex.com/PROVEN

#### **Accessories**

- · GB1 Glass Bead Kit
- SN1 Sex Nut Kit (2 per package)
- SSK Security Torx Screw Kit
- Trim Functions (see Outside Trims)

#### **Technical Information**

- Door Types Wood, Hollow Metal, Fiberglass or Aluminum
- · Door Thickness Fits standard 1-3/4" - 2-1/4" doors (for other door thicknesses contact factory)
- Minimum Stile 4-5/8" with standard 99 strike; 4-1/8" with optional 98 strike
- · Fasteners Machine and Self-**Drilling Screws standard**

#### **Finishes**

605 / US3	Polished Brass
606 / US4	Brushed Brass
611 / US9	Polished Bronze
612 / US10	Brushed Bronze
613 / US10B	Oil Rubbed Bronze
628 / US28	Aluminum Satin
629 / US32	Polished Stainless
	Steel
630 / US32D	Brushed Stainless
	Steel
693 / SPBLK	Black, Painted
695 / SP 313	Dark Bronze, Painted

# **Detex Limited Warranty**

10 Year Mechanical/3 year Electrical Limited Manufacturer's Warranty



**Detex Corporation** 302 Detex Drive

New Braunfels, Texas 78130-3045 USA

PH. (830) 629-2900 (800) 729-3839

FAX (800) 653-3839

http://www.detex.com

**USA Sales:** 

marketing@detex.com International Sales:

export@detex.com



Cancer & Reproductive Harm - www.detex.com/prop65