

Specify 81 Series		
Also Available:		
60/61 CVR Narrow Stile Alum. Door	80 Series Shown - (Top and Bottom Bolt)	
62/63 CVR Narrow Stile H.M. Door 70/71 CVR Wide Stile Wood Door	(rop and Botton	
82/83 CVR Wide Stile Alum. Door		ANSI 156.3 - 2008 Grade 1 Type 8 Bottom Strike
Benefits		
 Tough and durable design for years of trouble-free service in high-use, high-abuse environments 	 Fast and easy installation saves time and money Heavy duty angled end cap deflects damage away from device 	 Except for 03WSV, outside trims are easily changed or rekeyed without removing device from door
 Minimal door prep saves time and money 		
Features		
 6-position multi-step action in top latch keeps top and bottom bolts retracted until door closes and provides more consistent re-latching and security to door 	 Top strike both secures the door and re-engages the latchbolts 	 Rods are easily adjustable with rods installed in door
	 Top strike fully adjustable both vertically and to accommodate a variety of varying weather strip thicknesses 1/8 turn dogging 	 Handed - field reversible
		Field sizeable
 Patented deadlocking of top (80 and 81 Series) and bottom bolt (80 Series) assemblies 		Durable steel bottom drop bolt (80 Series)
Mechanical Options		
• F - 3-Hour Fire Rating without astragal up to 10 foot (steel) door	• 24 - Fits 24" Door Width	• EC2 - Flush end cap (standard on 628, 693 & 695 finishes only), specify when used on 2" - 3-1/2" stiles
	• 30 - Fits 30" Door Width	
•AM - Anti-Microbial Coating	• 36 - Fits 36" Door Width (Std.)	
• HD - Hex Dogging (Std.)	• 48 - Fits 48" Door Width	For full list of available mechanical options, see 80 Series How To Order page
CD - Cylinder Dogging	• EC1 - Heavy duty angled end cap	
SLR - Silencer	(standard on 630, 606, 612, 613, 605, 611 & 629 finishes only)	
Electrical Options		
• Exit Alarm (EA)	Request to Exit (EX)	Electric Latch Retraction (ER)
Electric Dogging (ED)	 Request to Exit for High Voltage (EXV) 	Refer to Electrified Options section for more information
Delayed Egress Self-Contained (EE)	Electric Delayed Egress with Latch Retraction (EE ER)	
		Where Trust is Built
Accessories		

• SSK4 - Security Torx Screw Kit

• Trim Functions (see Outside Trims)



Technical Information

- Door Types Hollow Metal
- Door Thickness Fits standard 1-3/4" - 2-1/4" (for other door thicknesses contact factory)

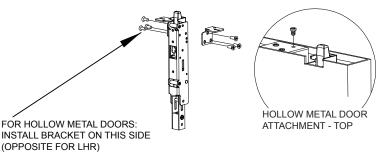
Finishes

605 / US3	Polished Brass
606 / US4	Brushed Brass
611 / US9	Polished Bronze
612 / US10	Brushed Bronze
613 / US10B	Oil Rubbed Bronze

Minimum Stile - 5"

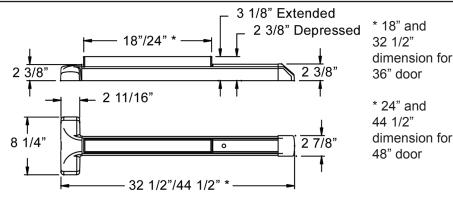
628 / US28 Satin Aluminum 629 / US32 **Polished Stainless** Steel 630 / US32D Brushed Stainless Steel

Top Latch Installation for 80 & 81 Series



FOR FIRE RATED HOLLOW METAL DOORS: INSTALL BRACKETS ON BOTH SIDES

Dimensions



Detex Limited Warranty

10 Year Mechanical/3 year Electrical Limited Manufacturer's Warranty

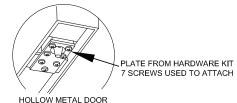
Fasteners - Machine and Self-Drilling Screws standard

· Rail is heavy ribbed aluminum extrusion

693 / SPBLK Black, painted 695 / SP313 Dark Bronze, painted

Bottom Latch Installation for 80 Series Only

Note: Bottom bracket may slide up on rod during assembly. It may be necessary to pull it towards bottom edge of door with a simple wire hook.



(VIEWED FROM BOTTOM EDGE)

Listings and Approvals



UL Listed Panic Hardware



UL Listed Fire Exit Hardware for 3 hours, maximum 8'x10' pairs of doors



Meets ADA requirements

For detailed fire listings, visit www.detex.com/PROVEN





ANSI/BHMA certified A156.3

UBC 97, Standard 7-2 and

UL10B/UL10C for positive

pressure



Meets NFPA 80 & 101 for Life Safety



Detex Corporation 302 Detex Drive New Braunfels, Texas 78130-3045 USA PH. (830) 629-2900 (800) 729-3839 FAX (800) 653-3839 http://www.detex.com USA Sales: marketing@detex.com International Sales: export@detex.com

Cancer & Reproductive Harm - www.detex.com/prop65