

Keyed Plates with American Cylinder

Standard Door Thickness: from 15%" to 2"

Standard Components:

- Single Cylinder Tailpiece
- 3 ¾" Steel Spindle
- 2" Rosette Screws
- 1 1/2" Rosette Screws for 1 5%" thick door

Extended Door Thickness: Over 2" to 23/4"

Extended Components:

- Long Single Cylinder Tailpiece
- 4 1/2" Steel Spindle
- 2 1/2" Rosette Screws
- 2" Rosette Screws for 2" 2 1/8" thick door

Dummy Plates

Standard Door Thickness: from 15%" to 2"

Standard Components:

- 2" Rosette Screws
- 1 1/2" Rosette Screws for 1 5%" thick door

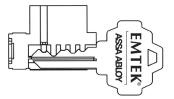
Extended Door Thickness: Over 2" to 23/4"

Extended Components:

- 2 ½" Rosette Screws
- 2" Rosette Screws for 2" 2 1/8" thick door

CONSTRUCTION KEYING

- · Lost ball system.
- Last four pin locations drilled for lost ball application.
- Master key pins used for code variability.
- Construction keys and owner keys sent separately.
- Order by indicating "Construction Keyed, House #_" next to applicable locks.



 Construction devices used on one or more of last four positions.



- Dimples drilled in plug in this position.

Charge for Construction Keying - \$3.00 (NET)

• Locks that are both construction keyed and keyed alike in a house group will be charged a total of \$5.00 (NET) per cylinder.

Charge for Re-Keying - \$2.00 (NET) per Cylinder

• Locks that are keyed to code or keyed alike in a house group will be charged \$2.00 (NET) per cylinder.

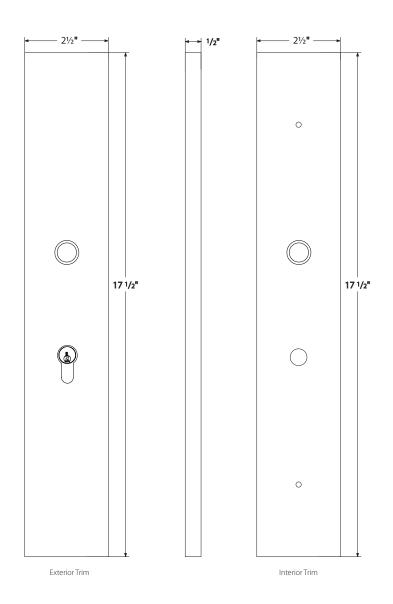
Keying to Code

• Order by indicating "Key Code XXXXX" next to applicable locks.

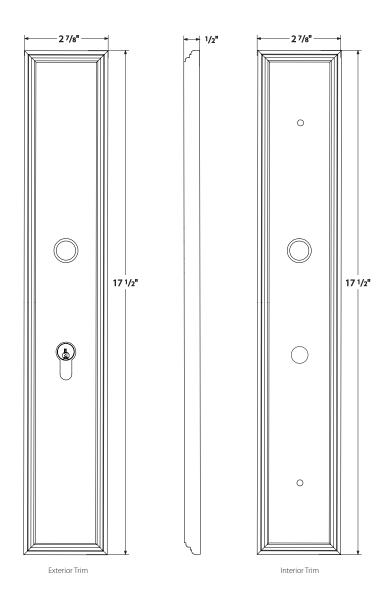
Keying Alike

- Order by indicating "Keyed Alike" next to applicable locks if only one keyed alike group is wanted.
- If ordering multiple groups (houses) indicate "**Keyed Alike House** #_" next to applicable locks.

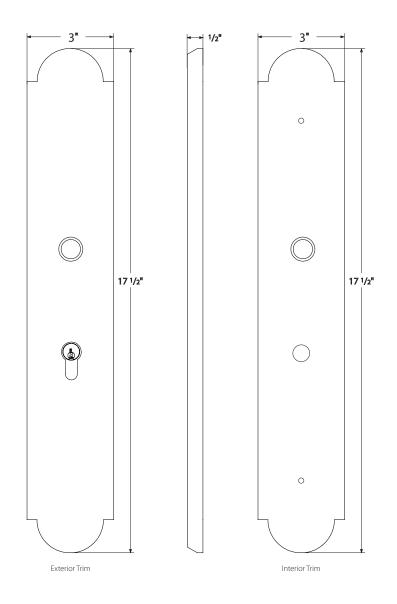






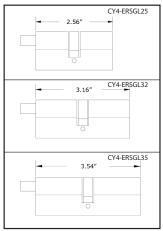


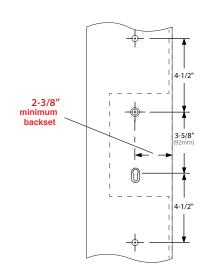












Keyed Plates with Euro Profile Cylinder

Standard Door Thickness: from 15%" to 2"

Standard Components:

- 2 %6" Euro Profile Cylinder
- 3 ¾" Steel Spindle
- 1 ½" Rosette Screws

Extended Door Thickness: Over 2" to 21/2"

Extended Components:

- 3 5/32" Euro Profile Cylinder
- 4 1/2" Steel Spindle
- 2" Rosette Screws

Extended Door Thickness: Over 21/2" to 23/4"

Extended Components:

- 3 17/32" Euro Profile Cylinder
- 5" Steel Spindle
- 3" Rosette Screws

Dummy Plates

Standard Door Thickness: from 15/8" to 2"

Standard Components:

- 2" Rosette Screws
- 1 1/2" Rosette Screws for 1 5/8" thick door

Extended Door Thickness: Over 2" to 23/4"

Extended Components:

- 2 ½" Rosette Screws
- 2" Rosette Screws for 2" 2 1/8" thick door

CUSTOM KEYING

Charge for Re-Keying - \$2.00 (NET) per Cylinder

• Locks that are keyed to code or keyed alike in a house group will be charged \$2.00 (NET) per cylinder.

Keying to Code

 \bullet Order by indicating "Key Code XXXXX" next to applicable locks.

Keying Alike

- Order by indicating "Keyed Alike" next to applicable locks if only one keyed alike group is wanted.
- If ordering multiple groups (houses) indicate "**Keyed Alike House** #_" next to applicable locks.