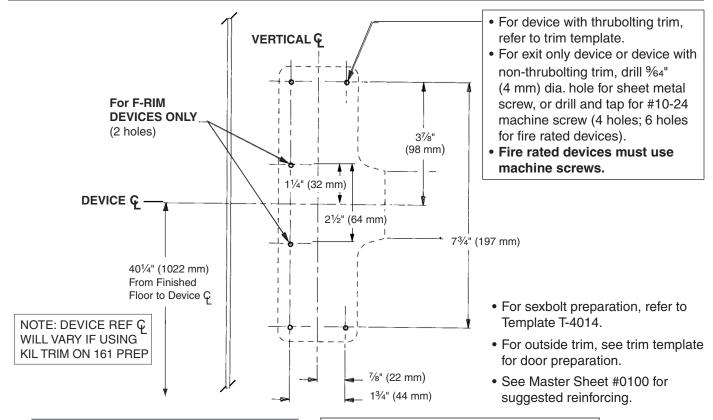
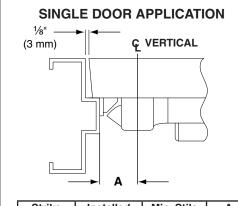
(F)XX-R Rim Device

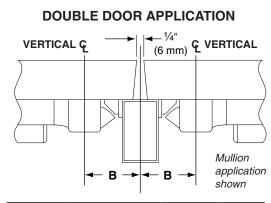
Rim Panic and Fire Exit Device, Metal Door, LHR Shown, RHR Opposite





Strike	Installed	Min. Stile	Α
565	Surface	3¾"	2"
565	Flush	31/4"	1½"
570*	Surface	4"	21/4"
579	Surface	31/2"	15⁄8"
490*	Surface	4"	21/4"
F-570*	Surface	4"	21/4"
F-490*	Surface	4"	21/4"

*Covers ANSI A115.2 stock prepusing a 5%" stop height.



Strike	Installed With	Min. Stile	В
565	2923 Mullion	3¾"	2¾"
565	4023 Mullion	4"	3"
570	2923 Mullion	4"	3"
570	4023 Mullion	41/4"	31/4"
579	2923 Mullion	3%"	23/8"
579	4023 Mullion	35/8"	25/8"
490	2923 Mullion	4"	3"
490	4023 Mullion	41/4"	31/4"
F-570	F-4023 Mullion	41/4"	31/4"
F-490	F-4023 Mullion	41/4"	31/4"
571	18/XX Vertical	37/8"	27/8"
571-A	18/XX Vertical	3%"	23/8"

Note: 571 and 571-A strikes are not approved for fire rated applications.

TEMPLATE

T-1401-a