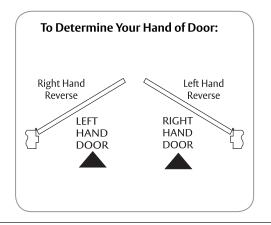


FRICTION HOLD OPEN ADJUSTMENT H & UH ARMS

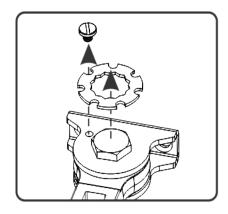
SARGENT ASSA ABLOY

Keep door open in position

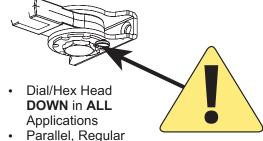
Step 1: Identify Door Handing



Step 2: Remove Dial and Screw



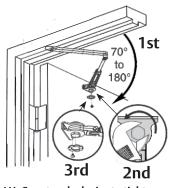
IMPORTANT!!: Install Hex Facing Down in ALL Applications



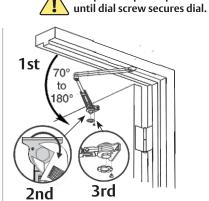
- Parallel, Regula and Top Jamb
- Right Hand and Left Hand Doors

Step 3: Set Hold Open Angle

Double Lever Arm



LH: Counter clockwise to tighten.



RH: Clockwise to tighten.