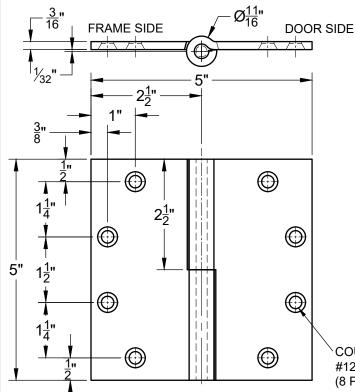
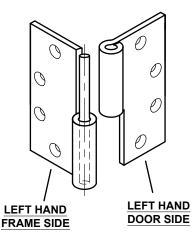
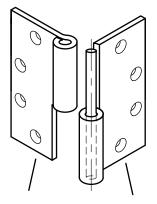
LO5050- LIFT OFF HINGE - HANDED

- 5" X 5"
- FOR 2-1/4"-2-3/4" THICK DOORS
 - FOR DOOR WIDTHS 36" to 48"







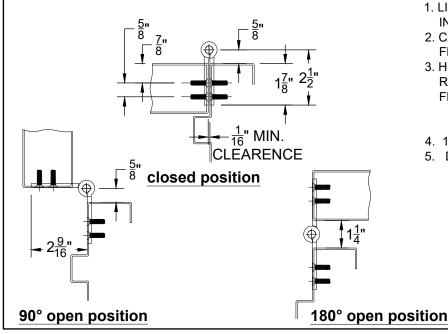
RIGHT HAND DOOR SIDE

RIGHT HAND FRAME SIDE

COUNTERSINK FOR #12 FLAT HEAD SCREW (8 PLACES)

DOOR HEIGHT	#OF HINGES REQUIRED
60" OR LESS	2
61"-80"	3
81"-97"	4
98"-109"	5
109" OR MORE	6

LEFT HANDED HINGE SHOWN RIGHT HAND OPPOSITE



NOTES

- 1. LIFT-OFF HINGES ARE DESIGNED TO BE INSTALLED "FULL MORTISE".
- 2. CAN BE USED ON HOLLOW METAL OR WOOD FRAMES AND DOORS.
- 3. HINGES ARE HANDED. SEE ABOVE PICTURE FOR RIGHT HAND AND LEFT HAND. PIN ALWAYS ON FRAME LEAF.
 - (a) LH/RHR DOOR, USE "LEFT HAND" HINGE.
 - (b) RH/LHR DOOR, USE "RIGHT HAND" HINGE
- 4. 1/32" TOLERANCE ON ALL PARTS
- 5. DO NOT SCALE DRAWING

SCREW DETAIL	
QTY.	DESCRIPTION
8	12-24x3/4" PHILLIPS FLAT HEAD MACHINE SCREW
8	#12x1-1/2" PHILLIPS FLAT HEAD SHEET METAL SCREW

LO5050 LIFT OFF HINGE-01.DWG

www.abhmfg.com
E-mail: abhinfo@abhmfg.com
Architectural Builders Hardware Mfg., Inc.
1222 Ardmore Ave., Itasca, IL 60143
630.875.9900; FAX 800.9FAXABH (932.9224)

LO5050 LIFT-OFF HINGE

PAGE 1 OF 1 REVISED 12-14-21