

DOOR PRODUCTS REPAIR & RETURN POLICY

WARRANTY REPAIRS:

Warranties cover parts and workmanship provided by MS SEDCO. Repair warranties are void if units are altered by anyone other than the MS SEDCO Repair Center. All warranties begin at invoice date unless specified by MS SEDCO. Customer will pay freight charges to return defective units to MS SEDCO Repair Center. Units will be repaired to proper working order and returned in "cosmetically same" condition at no charge. MS SEDCO will pay freight charges to ship repaired warranty units back to customer. **

OUT OF WARRANTY REPAIRS:

All units out of warranty that are returned for repair will be charged under the MS SEDCO repair rates shown below. Units will be repaired to proper working order and returned in "cosmetically same" condition. All units exceeding 5 years over warranty period will be scrapped on site, or returned to customer (at customers freight cost) unrepaired.

ADVANCE EXCHANGE PROGRAM:

MS SEDCO Repair Center advance exchange program allows you to receive refurbished units quickly. Shipping and handling charges are extra. Please send your malfunctioning unit to us within 10 days to avoid up-charges. Up-charges also apply if the unit MS SEDCO receives is not repairable due to excessive damage or an incorrect model. Up-charges are generally assessed as the difference between the repair price and the new product price. All warranties on exchanges are subject to the same standard terms and conditions as a repaired unit. Advanced exchange units must be returned with all accessories (brackets. transformers, harnesses, manuals) or will be charged per non-returned accessories.

ADVANCE EXCHANGE RETURN POLICY:

MS SEDCO Repair Center accepts returns on advance exchange units. All advanced exchange units must be returned within 10 days of the original exchange order. Items may be assessed a 15% restocking fee and all applicable shipping and COD charges will apply. Advanced exchanged units must be returned in original packaging. Damaged units will not be accepted for exchange credit. Please contact customer service to receive authorization for the return before shipping it to MS SEDCO. MS SEDCO will only issue credits for returned units not refunds.

TURNAROUND TIME:

MS SEDCO Repair Center turnaround time typically requires 72~96 hours plus shipping on all units.

Some orders can be repaired in 24 hours for an additional charge. Call to see if your order qualifies. Expedited orders are charged at 30% above the repair price.

PAYMENT TERMS:

Payment is required prior to shipping unless a credit application has been received and accepted by MS SEDCO. Repaired units will be detained if customer is on credit hold with MS SEDCO billing department. Detained units will be returned after credit hold has been lifted from MS SEDCO billing department. Repairs can be billed by credit card for non net 30 day customers.

All repairs are returned via ground service. For an additional charge, guaranteed overnight service is also available. Customers are responsible for all shipping, customs and insurance costs on out of warranty repairs and express units. When possible, we will ship via your requested carrier.

MS SEDCO REPAIR RATE:

Door Sensors

\$70.00 (Pedestrian) \$120.00 (Industrial)

Door Accessories

Rates do not include freight and are subject to change without notice.

EVALUATIONS:

MS SEDCO Repair Center will evaluate certain units for repairability at no charge. If you have an item requiring repair, please contact us to see if it qualifies for a free repair evaluation

MS SEDCO reserves the right not to repair any units that have excessive damage, missing parts, or for which parts are currently unavailable. Unrepaired items will be returned with billed shipping charges, or scraped on site at no charge

Any items being returned to MS SEDCO, regardless of reasons, must have an RMA Number and be marked to the attention of the return or repair department on outside of shipping carton. Call 1-800-842-2545 and ask for an RMA number. A returned merchandise authorization number will be issued upon request and a copy will be faxed to you. Please include a copy of the RMA sheet with returned items to insure proper handling of returns.

RETURN FOR CREDIT

- 1. All items being returned for CREDIT must have an MS SEDCO original invoice number included with the items to ensure proper credit.
 - Unused and unopened items will be issued full credit if returned within 30 days. A 15% restocking fee will be assessed on items returned after 30 days past invoice date. No credit will be issued after 6 months past invoice
 - **Unused but opened items** will be assessed a 15% restocking charge if returned within 30 days of invoice date and it is determined the items can be resold as new. If it is determined that the items cannot be resold as new, the items will be returned or scrapped at the customer's discretion. No credits will be issued after 30 days past invoice date.
 - **Used items** cannot be returned for credit.
 - d. Custom Products cannot be returned for credit.
- In the event items are being returned due to an error on MS SEDCO part, MS SEDCO will issue a call tag and pay freight charges for returned items. The customer will pay freight charges on all returns for any other reason.
- MS SEDCO will only issue credit for returned items-not refunds.
- No credits will be issued for products with missing serial numbers.

PAGE 15

RPLv10282018

US DOLLARS-OCTOBER 2018

Prices are subject to change without notice.

7898 Zionsville Road ■ Indianapolis, Indiana 46268 ■ Telephone: (317) 842-2545 ■ Fax: (317) 849-3387 www.mssedco.com custsvc@mssedco.com



ENGINEERED FOR MOTION

2018 RETAIL PRICE LIST

Pages 1-2	SafePath™ Door Activation & Safety Sensor Products S.A.F.E.
Pages 2-8	Sedco™ Door Activation Switch Products, Bollards
Pages 8-10	ClearPath Radio Control Products
Pages 10-11	ClearPath 2.4 GHz Radio Control Products
Page 11-12	AccuGuard™ Safety Beams
Page 12	Door Decals
Page 13	The Commander Series™ Timing **Timing Modules** Controls**
Page 14	Guide Rails & Bumper Guards
Page 15	Door Products Repair & Return Policy



Free Shipping on all Door Product orders over \$2500 See Website for Details



RETAIL PART# **DESCRIPTION** PRICE SafePath™ Door Activation & Safety Sensor Products S.A.F.E. **Microwave Sensors** microStar-M 225



Microwave Motion Sensor w/Human Presence Radar™ (HPR™) for activating all types of automatic doors. Unparalleled motion detection protects slow moving pedestrians from doors closing prematurely.

- Fits 1 3/4" door frames
- Visible LEDs to verify activation
- Install mode lets pattern be set without cycling doors
- HPR™ provides additional level of motion protection after initial door activation
- Adjustable Unidirectional & Bi-directional
- Narrow & Wide Pattern Antennas
- Dual Axis Angle Adjustment

microStar Accessories MS-BDB	25
Universal mounting bracket for microStar.	
MSRC	40
Rain cover.	
ID20	625



Long-Range Microwave Motion Sensor for activating industrial doors.

- Provides motion detection for vehicles and equipment up to 60 ft. away
- Sealed aluminum, weather proof housing
- Selectable Approach-only or Depart-only detection reduces unwanted door openings

HR-Robus 308



High mount Microwave Motion Sensor for activating industrial or pedestrian doors.

- Provides motion detection for vehicles and/or pedestrian traffic
- Two outputs selectable for pedestrian detection, vehicle detection, or both
- Maximum installation height of 23 feet
- Selectable Bi-directional, Approach-only or Depart-only detection reduces unwanted door openings

HR-Robus Accessories Robus-RC	200
Domato control for programming and control of UD Dobug	

Remote control for programming and control of HR-Robus.

Infrared Sensors DH400

340

Floor Reflection Method Active Infrared Presence Sensor. Provides safety protection for all types of automatic pedestrian doors.

- One sensor covers safety zone application (single or pair: swing, slide, fold)
 5 rows of 12 points per row provide up to 60 detection zones for a dense safety pattern
- · Adjustable pattern width and depth

DH94 250



Floor Reflection Method Active Infrared Presence Sensor. Provides safety protection for automatic pedestrian sliding doors with shallow approaches.

- 4 rows of 32 individual detection zones provides a dense safety pattern
- Adjustable pattern width and depth

US DOLLARS-OCTOBER 2018 Prices are subject to change without notice. PAGE 1

RPLv10282018

7898 Zionsville Road ■ Indianapolis, Indiana 46268 ■ Telephone: (317) 842-2545 ■ Fax: (317) 849-3387 www.mssedco.com ■ custsvc@mssedco.com



RETAIL PRICE LIST 2018

RPLv10282018

PART #	DESCRIPTION	RETAIL PRICE	RETAIL PRICE
Guide Rails &	Bumper Guard Products	Clear/	Bronze
Guide Rails		Silver	
Guide rails are co	onstructed of 6063-T6 aluminum alloy, rectangular in shape (1-3/4" wide b	y $\frac{1}{2}$ " thick), and ava	ilable
in clear anodized	d or dark bronze finish (specify $-CL$ or $-BR$ when ordering). Other rails available	able, including stair	nless
and custom rails	(contact factory).		
Double Line Wal	II-Mounted		
36 x 30	DLW-A	163	173
36 x 36	DLW-B	166	176
42 x 30	DLW-C	170	180
42 x 36	DLW-D	175	185
48 x 30	DLW-E	180	190
48 x 36	DLW-F	185	195
Double Line "I B	Brace" Wall-Mounted		
36 x 30	DLIW-A	185	195
36 x 36	DLIW-B	190	200
42 x 30	DLIW-C	195	205
42 x 36	DLIW-D	200	210
48 x 30	DLIW-E	205	215
48 x 36	DLIW-F	210	220
Double Line "I B	Brace" Free-Standing		
36 x 30	DLIF-A	235	245
36 x 36	DLIF-B	240	250
42 x 30	DLIF-C	245	255
42 x 36	DLIF-D	250	260
48 x 30	DLIF-E	257	267
48 x 36	DLIF-F	265	275
Horizontal Holdi	ng Beam Wall-Mounted		
42 x 30	HOW-C	290	315
42 x 36	HOW-D	298	323
48 x 30	HOW-E	306	331
48 x 36	HOW-F	314	339
•	uipped Wall-Mounted		
42 x 30	PBOW-C	365	377
42 x 36	PBOW-D	370	382
48 x 30	PBOW-E	379	391
48 x 36	PBOW-F	388	400
	ch-Ready Wall-Mounted	440	400
36 x 42	HAOW-A	413	463
42 x 42	HAOW-B	419	469
48 x 42	HAOW-C	425	475
60 x 42	HAOW-D	725	775
72 x 42	HAOW-E	800	850
Bumper Guard	ALBG-A (30-44" Available - specify width when ordering)	105	110
Replacement Bo	· · · · · · · · · · · · · · · · · · ·	35	40
Face-Applied Fire		88	88
Center-Hung Fin			(black)
7'	CHFG-A	50	
8'	CHFG-B	66	
10'	CHFG-C	88	
US DOLLARS-OCTOR			PAGE 14



PART#

DESCRIPTION

RETAIL **PRICE**



The Commander Series Timing Controls & Lock Out Modules

TDM Time Delay Module



Universal Time Delay Module provides up to 4 inputs that can be converted to sequential relay outputs. Each output is adjustable 0-99 seconds. The TDM can add additional time of 0-99 seconds, sequence electric locks and automatic doors or sequence vestibule doors all from a single device.

TDM-HC High-Current Time Delay Module

190



TDM with the output f 1 relay rated for a current inrush of f 20 amps, making the TDM-HC compatible with all common locking devices.

225 **RLM-Kit**



Integrated Relay Lockout Module with Safety Beams. Intelligent Door Position™ Monitoring Circuitry determines relay lockout time during a door's closing cycle, eliminating the need for trial and error manual adjustment. Provides single source control of approach sensor, overhead safety sensor and safety beams installed on swing door operators.

RLM Components 105 RLM RLM Control Module ONLY **RLM-SB 130** 1 set TX & RX Sensor Heads with 15' cables.

SAM Secondary Activation Module



ntegrated Timing Module to meet secondary activation requirements of Knowing Act Swing Doors. Intelligent Door Position™ Monitoring circuitry determines the timing for turning on and off an approach sensor after initial door activation by a push plate while simultaneously monitoring the overhead safety sensor and locking out its signal during a door's closing cycle. Provides single source control of push plate, approach (secondary activation) sensor and overhead safety sensor.

PTM Privacy Timing Module



The PTM is a timing module that allows users to control an automatic door operator for a room where privacy is a concern, such as a washroom, restroom, clean room, or photo development room. From the outside of the room, users are able to activate the door. Once inside, users are able to lock the door which prevents access from the outside "push to open" button. When egress is desired, the user presses an inside "push to open" button which deactivates the lock and activates the door. A keyswitch override is present on the exterior, as well as LEDs to indicate if the room is occupied.

PTM: (module and wire harness only)

159

PAGE 13

PTM-KIT: Includes module, wire harness, interior dual switch (59V-PTM), exterior combo switch (830B-59J-PTM), and door position switch.

405

US DOLLARS-OCTOBER 2018

Prices are subject to change without notice.

US DOLLARS-OCTOBER 2018

Prices are subject to change without notice.

PAGE 2

DH100-CT

RETAIL PRICE LIST 2018

PART# **DESCRIPTION PRICE** SafePath™ Door Activation & Safety Sensor Products (continued) **S.A.F.E.**

Infrared Combination Motion and Presence Sensors



Floor Reflection Method Active Infrared Motion & Presence Sensor. Provides all-in-one door activation and safety for automatic pedestrian sliding doors.

- 5 rows of 48 individual detection zones provides a dense rectangular pattern
- Adjustable pattern width and depth

320 Combination Microwave Motion and Active Infrared Presence Sensor. Provides both

- activation and safety protection for automatic sliding and folding doors. • One sensor provides motion detection for door activation while simultaneously providing a dense safety pattern at the threshold of the door
 - 2 to 5 rows of Floor Reflection Method Presence Detection
 - Adjustable pattern width and depth

Infrared Sensor Accessories 55 DH-BDB Universal mounting bracket for DH400 & DHR3. DH-MP 25 Mounting plate adapts the DH400 & DHR3 for attaching to 2" doorframes DHRC 40 Molded plastic rain cover for DH400, DH100, & DHR3, **Infrared Door Mounted Sensors**

SSS-5M1



Active Infrared Presence Sensor with Position Sensitive Detection (PSD) technology

- provides precise safety protection within the path of any moving swing, bi-fold or revolving
- Easy dip switch set up door panel
 - Adjustable detection angle, distance and width
 - Mounts at the top of the door out of harms way

SSS-5M1: Sensor Module and 27 1/4" Housing

480

62

72

310

Sedco™ Door Activation Switch Products

Switches include a hardware pack consisting of a water-resistant bellow, wire terminal connectors and tamper-proof screws.

59 Series

59R4 Series



4 1/2" Square Stainless Steel Switches.

- 59-H: Blue Face Plate WHEELCHAIR/PRESS TO OPERATE DOOR
- 59-HSS: Stainless Steel Face Plate WHEELCHAIR/PRESS TO OPERATE DOOR
- 59-P: Stainless Steel Face Plate PRESS TO OPERATE DOOR
- 59-W: Blue Face Plate WHEELCHAIR
- 59-WSS: Stainless Steel Face Plate WHEELCHAIR
- 59-PLAIN: Stainless Steel Face Plate NO LEGEND

• 59-E-R: Red Face Plate PUSH TO EXIT Braille option available: 59-H-BRAILLE, 59-HSS-BRAILLE, 59-P-BRAILLE

62

4 1/2" Round Stainless Steel Switches.



• 59R4-H: Blue Face Plate WHEELCHAIR/PRESS TO OPERATE DOOR

- 59R4-HSS: Stainless Steel Face Plate WHEELCHAIR/PRESS TO OPERATE DOOR
- 59R4-P: Stainless Steel Face Plate PRESS TO OPERATE DOOR
- 59R4-W: Blue Face Plate WHEELCHAIR
- 59R4-WSS: Stainless Steel Face Plate WHEELCHAIR
- 59R4-PLAIN: Stainless Steel Face Plate NO LEGEND

www.mssedco.com custsvc@mssedco.com

7898 Zionsville Road ■ Indianapolis, Indiana 46268 ■ Telephone: (317) 842-2545 ■ Fax: (317) 849-3387

7898 Zionsville Road ■ Indianapolis, Indiana 46268 ■ Telephone: (317) 842-2545 ■ Fax: (317) 849-3387 www.mssedco.com custsvc@mssedco.com

RPLv10282018



75

60

125

95

5

RETAIL PART # **DESCRIPTION PRICE** Sedco™ Door Activation Switch Products (continued)

59R6 Series



59R6-HSS

6" Round Stainless Steel Switches.

- 59R6-H: Blue Face Plate WHEELCHAIR/PRESS TO OPERATE DOOR
- 59R6-HSS: Stainless Steel Face Plate WHEELCHAIR/PRESS TO OPERATE DOOR
- 59R6-P: Stainless Steel Face Plate PRESS TO OPERATE DOOR
- 59R6-W: Blue Face Plate WHEELCHAIR
- 59R6-WSS: Stainless Steel Face Plate WHEELCHAIR
- 59R6-PLAIN: Stainless Steel Face Plate NO LEGEND

59J Series



59J-HSS

1 11/16" x 4 1/2" Stainless Steel Jamb Switches.

- 59J-H: Blue Face Plate WHEELCHAIR/PUSH TO OPEN
- 59J-HSS: Stainless Steel Face Plate WHEELCHAIR/PUSH TO OPEN
- 59J-P: Stainless Steel Face Plate PUSH TO OPEN
- 59J-W: Blue Face Plate WHEELCHAIR
- 59J-WSS: Stainless Steel Face Plate WHEELCHAIR
- 59J-PLAIN: Stainless Steel Face Plate NO LEGEND
- 59J-E-R: Red Face Plate PUSH TO EXIT

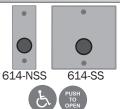
59V Series



Two 59J Series Jamb Switches are integrated onto a 4 1/2" stainless steel back plate for independent operation of two doors inside the vestibule. Mounts to a 2-gang electrical box.

- 59V-H: 2 Blue Face Plates WHEELCHAIR/PUSH TO OPEN/ARROWS
- 59V-HSS: 2 Stainless Steel Face Plates WHEELCHAIR/PUSH TO OPEN/ARROWS
- 59V-P: 2 Stainless Steel Face Plates PUSH TO OPEN/ARROWS
- 59V-W: 2 Blue Face Plates WHEELCHAIR/ARROWS
- 59V-WSS: 2 Stainless Steel Face Plates WHEELCHAIR/ARROWS
- 59V-PLAIN: 2 Stainless Steel Face Plates NO LEGEND

614 Series: Extreme



1" Diameter Red Piezo Button Switch is waterproof and built to withstand any environment. Patented piezo technology has no moving parts making this switch virtually indestructible. Includes WHEELCHAIR and PUSH TO OPEN self-sticking MYLAR decals.

- 614-SS: 4 ½" Square Stainless Steel Face Plate
- 614-NSS: 1 11/16" x 4 1/2" Stainless Steel Face Plate

Custom Legends

Customize your stainless switch face plates with a corporate logo or custom look (one color-black).

- One-Time Set-Up Charge—Text Only Customization ADD: \$25 (not subject to discount)
- One-Time Set-Up Charge—Logo/Graphics Customization ADD: \$120 (not subject to discount)
- Custom Text/Graphics Upcharge Per Faceplate

ADD: 125

US3, US4, US10, US10B, US32 finishes are available on most switches. Contact factory for more information.

425 Series: Economy

Custom Finishes



1" Diameter Red or Black Button Switches and jamb style face plate. Includes WHEELCHAIR and PUSH TO OPEN self-sticking Mylar decals.

- 425B-BLK: Black Button/Blue Face Plate
- 425SS-BLK: Black Button/Stainless Steel Face Plate
- 425B-RED: Red Button/Blue Face Plate
- 425SS-RED: Red Button/Stainless Steel Face Plate

www.mssedco.com custsvc@mssedco.com

US DOLLARS-OCTOBER 2018 Prices are subject to change without notice. PAGE 3

7898 Zionsville Road ■ Indianapolis, Indiana 46268 ■ Telephone: (317) 842-2545 ■ Fax: (317) 849-3387 RPLv10282018



MSS-14

Red & White STAND CLEAR

MSS-11

White & Blue

AUTOMATIC SLIDING DOOR
OUTDO: BOOK MAY CLOSE WITHOUT WARRING
PUERTA CORREDIZA AUTOMÁTICA

PUERTA CORREDIZA AUTOMÁTICA

US DOLLARS-OCTOBER 2018

RETAIL PRICE LIST 2018

			RE	IAIL PRICE LIS) I ZUI(
ENGINEERED FOR MOTION PART #	DESCRIPTION	NAI .			RETAI
PARI#	DESCRIPTION	JN			PRICI
AccuGuard™	M Safety Beam Pro	ducts (continued)			1110
Infrared Safe	ty Beams				450
GD11-GDB	Surface Mou	unt Infrared Beam, 0' to	40'		150
		th included GDB Mount			
0 1 00	CD116 (with	nout GDB Mounting Brad	ol(ot)		136
	GDII3 (WILI	iout and Mounting Drag	cket)		
GDB	urface Mounting Brook	ket For GD11S Safety Be	ama		35
neavy Duty S	urrace Mounting brace	tet Ful GDTT2 Salety De	ailis.		
Door Safety					
		posite side partially sho	own.		
Door Decals: E	English				12
MSS-1 Blue & White	MSS-2 Yellow & Black	MSS-3 Green, Black & White	MSS-4 Red, Black & White	MSS-15 Yellow, Black & Blue	
		Green, Black & White	Green, Black & White	Tellow, Black & Blac	
ACTIVATE SWITCH TO OPERATE	AUTOMATIC			AUTOMATIC	
	CAUTION		DO NOT	CAUTION	
MSS-13	CAL DOOR		ENTER	CAUJ DOOR	
Red & White		AUTOMATIC DOOR		D0	
STAND CLEAR	DOOK		STAND CLEAR AUTOMATIC DOOR CAN OPEN AT ANY TIME	ACTIVATE SWITCH TO OPERATE	
MCC F		AUTOMATIC DOOR KEEP MOVING	AUTOMATIC DOOR	ACTIVATE SWITCH TO OPERATE	
MSS-5 White & Blue		400 G	KEEP MOVING		
AUTOMAT		MSS-6 Red & White			
CAUTION: DOC		IN EMERGENCY PUSH TO	OPEN		
CAUTION: DOOR MAY CO	LOSE WITHOUT WARNING				
Door Decals: E	English/Spanish				16
MSS-7	MSS-8	MSS-9	MSS-10	MSS-16	
Blue & White	Yellow & Black	Green, Black & White	Red, Black & White	Yellow, Black & Blue	
ACTIVATE SWITCH TO C			Green, Black & White	AUTOMATIC	
ACTIVE EL INTERRUPTOR PAR	RA OPERAR DOOR		DO NOT	AUTOMATIC	

CUIDADO PUERTA AUTOMÁTICA CU PUERTA AUTOMÁTICA AUTOMA PUERTA AUTOMÁTICA

CAUTION



AUTOMAT PUERTA AUTOMÁTIC

MSS-12 Red & White IN EMERGENCY PUSH TO OPEN

Prices are subject to change without notice.

PAGE 12



DESCRIPTION RETAIL PART # **PRICE**

ClearPath

2.4 GHz Radio Control Products (continued)

S-TRX-VP: Dual Post Transceivers

190



Complete with 2 transceivers, wire harnesses, and batteries installed on a mounting platform that spans the top of the 608 Series Post assembly.

S-TRX-HH: Handheld Transceiver

120



1 button handheld transceiver that includes lanyard

S-COR: Spectrum Coordinator

150



ClearPath Spectrum Coordinator that functions similar to standard radio control receiver. LCD screen for easy programming. Features two way digital communication that provides enhanced security and reliable signal transmission between devices. Two built in outputs.

ClearPath™ Spectrum Kits

Kits listed below include -H face plates. For -HSS face plates, substitute HSS for H in the part number below, for -P face plates, substitute P for H.

proceed, consecutors in the initial			
Package 59	STK-H	2:59-H; 2:S-TRX; 1:S-COR	440
Package 59R4	STK-R4-H	2:59R4-H; 2:S-TRX-R4; 1:S-COR	440
Package 59R6	STK-R6-H	2:59R6-H; 2:S-TRX-R6; 1:S-COR	440
Package 59J	STK-J-H	2:59J-H; 2:S-TRX-J; 1:S-COR	440
Vestibule Package 59	STK-HV	2:59-H; 2:S-TRX; 1:59V-H; 1:S-TRX-V; 2:S-COR	850
Vestibule Package 59J	STK-J-HV	2:59J-H; 1:59V-H; 2:S-TRX-J; 1:S-TRX-V; 2:S-COR	850
NexGen CT Wireless HSS	STK-NGS-CT-HSS	2:NGS-CT-HSS; 1:S-COR	545
NexGen CT Wireless P	STK-NGS-CT-P	2:NGS-CT-P; 1:S-COR	545
NexGen IR Wireless	STK-NGS-IR-A	2:NGS-IR-A; 1:S-COR	545
NexGen IR/CT-HSS Wireless	STK-NGS-IR-A/CT-HSS	1:NGS-IR-A; 1:NGS-CT-HSS; 1:S-COR	545
NexGen IR/CT-P Wireless	STK-NGS-IR-A/CT-P	1:NGS-IR-A; 1:NGS-CT-P; 1:S-COR	545

AccuGuard™ Safety Beam Products

Infrared Safety Beams

AccuGuard HP2 155 Infrared modular beam system consists of one control module, 2 transmitter beams with

Prices are subject to change without notice.

www.mssedco.com custsvc@mssedco.com



AccuGuard HP2-Surface

cables and 2 receiver beams with cables.

HP2 Infrared modular beam system with 4 surface mount boxes for the sensor beam heads.

AccuGuard Components HP2-SMB

Surface mount box only for a sensor head.

DB11 Flush Mount Infrared Beam, 0' to 40'.

US DOLLARS-OCTOBER 2018

PAGE 11

7898 Zionsville Road ■ Indianapolis, Indiana 46268 ■ Telephone: (317) 842-2545 ■ Fax: (317) 849-3387 RPLv10282018

205

15

132



RETAIL PRICE LIST 2018

PART # DESCRIPTION **RETAIL PRICE** Sedco™ Door Activation Switch Products (continued)



4 ½" Square Stainless Steel Switch with 2" x 3" activating face plate that only projects ¼"

- 1078-H: Blue Face Plate WHEELCHAIR/PRESS TO OPERATE DOOR
- 1078-P: Black Face Plate PRESS TO OPERATE DOOR
- 1078-W: Blue Face Plate WHEELCHAIR

216 Series: Infrared "Touchless"

215

90



Active Infrared Switch provides hands-free/germ-free door activation. Activation distance is adjustable from 6"- 30". Ideal for ADA applications, doors located in restrooms, industrial clean rooms or surgical areas. Includes a stainless steel face plate. Add suffix PLAIN to part number for no legend on face plate.

- 216: IR Switch & 4 ½" Square Face Plate (Fits Single & 2-Gang Junction Boxes)
- 216-L: IR Switch & 2 3/4" x 4 1/2" Face Plate (Fits Single-Gang Box)
- 216-N: IR Switch & 1 11/16" x 4 1/2" Face Plate (Fits 1 3/4" Door Frame)

216TX Series: Infrared Wireless "Touchless"

295


Wireless version of our 216 Active Infrared Switches. Activator distance adjustable from 1" to 5". Includes mounting box & transmitter. Four different face plate legends available. • 216TX-HG

• 216TX-HT

• 216TX-TG 216TX-WT

830 Series: Heavy Duty Keyswitches

110



Rugged Keyswitches with SPDT switch in a choice of either momentary contact or maintained contact. For ultimate durability, the integral lock cylinder cover provides a key "dead stop" and protects against wires becoming tangled in the locking mechanism. Includes a stainless steel face plate.

- 830-A: Maintained Keyswitch & 4 ½" Square Face Plate
- •830-B: Momentary Keyswitch & 4 ½" Square Face Plate (Fits Single & 2-Gang Boxes)
- •830-AL: Maintained Keyswitch & 2 3/4" x 4 1/2" Face Plate
- •830-BL: Momentary Keyswitch & 2 3/4" x 4 1/2" Face Plate (Fits Single-Gang Box)
- 830-AN: Maintained Keyswitch 1 11/16" x 4 1/2" Face Plate
- 830-BN: Momentary Keyswitch 1 11/16" x 4 1/2" Face Plate (Fits 1 3/4" Door Frame)
- RG LED Option: Red and Green Indicator LED option, RCM included; add suffix -RG to part number: add \$30.00.
- KEY-CYL: 1 1/8" Mortise cylinder with Adams-Rite cam sold separately; add \$50.00

830 Series: Combination Keyswitches & Jamb Switches

185



Rugged 830 Series Keyswitch and 59J Series Jamb Switch are integrated onto a single 4 1/2" square stainless steel back plate. Mounts to a 2-gang box electrical box.

- 830A-59J-H: Maintained Keyswitch & 59J-H
 830B-59J-H: Momentary Keyswitch & 59J-H
- •830A-59J-HSS: Maintained Keyswitch & 59J-HSS •830B-59J-HSS: Momentary Keyswitch & 59J-HSS
- 830A-59J-P: Maintained Keyswitch & 59J-P
- •830B-59J-P: Momentary Keyswitch & 59J-P •830A-59J-W: Maintained Keyswitch & 59J-W
- 830B-59J-W: Momentary Keyswitch & 59J-W
 830A-59J-WSS: Maintained Keyswitch & 59J-WSS
- 830B-59J-WSS: Momentary Keyswitch & 59J-WSS
- 830A-59J-PLAIN: Maintained Keyswitch & 59J-PLAIN
- 830B-59J-PLAIN: Momentary Keyswitch & 59J-PLAIN
- RG LED Option: Red and Green Indicator LED option, RCM included; add suffix -RG to part number: add \$30.00.
- KEY-CYL: 1 1/8" Mortise cylinder with Adams-Rite cam sold separately; add \$50.00

US DOLLARS-OCTOBER 2018

Prices are subject to change without notice.

RPLv10282018



RETAIL PRICE LIST 2018 DESCRIPTION RETAIL PART# **PRICE** Sedco™ Door Activation Switch Products (continued) **NexGen IR Hardwired Touchless Switches** The NexGen IR Touchless Series actuators use infrared sensing technology and microprocessor control to provide superior activation in a smaller size switch. 175 NG-IR-A - Hardwired Version NGS-IR-A - Wireless Version 225 **NexGen CT Hardwired & Wireless Series Switches** The NexGen CT Series actuators use capacitive touch technology to provide sensitive, reliable operation. Faceplate legends available: TOUCH • NG-CT-HSS OPEN DOOR NG-CT-HSS or NG-CT-P - Hardwired Versions 175 TOUCH TO OPEN NGS-CT-HSS or NGS-CT-P - Wireless Versions 225 #NG-CT-HSS #NG-CT-P Braille text option available. Add \$30 **Switch Accessories** 12024 16 24V AC transformer 2WIRE Module 100 Module that will allow the connection of NexGen wired or 216 series switches using only two wires. **BRM Bridge Rectifier Module** 25

Converts AC voltage to DC voltage. 100 V AC maximum.	
E13-25JA	12
UL listed replacement SPDT micro-switch. Includes mounting nuts and spring.	
DPDT Option	13
Double Pole Double Throw switch. Add suffix DPDT to part number (example: 59-H-DPDT).	
E19-00J	25
UL listed DPDT micro-switch. Includes mounting nuts and spring.	
614-1RBUT, 614-1ABUT (anodized), 614-1BBUT (black)	70
1" diameter SPST replacement piezo button switch only.	
Face Plates	40
Replacement face plates for any standard switch. Add suffix PO to part number (example: 59-H-PO).	
HDWE	6
Screw packs for mounting switches.	
RCM Relay Conversion Module	50
Module that will allow a single input signal to operate two discrete outputs.	
RIM Relay Isolation Module	50
Module for use where higher current may be used exceeding standard relay ratings (i.e. locks, alarms, etc.)	
WR UPGRADE	65
Water resistant microswitch and wires. Add suffix WR to part number.	
WR-KIT	65
·	

Switch Mounting Boxes	
All mounting hoves are exte	rior grade notycarhonate curface mounting h

lable water resistant microswitch and wires

All mounting boxes are exterior grade polycarbonate surface mounting boxes designed so the switch will recess mount for superior weather protection and to eliminate potential snagging.

One Piece Mounting Boxes:

Gasket compatible with 59 Series switches.

Field inst

10001

1035 Universal Jamb Box 30 2" deep jamb box. Compatible with 59J Series switches and many other switches designed for jamb mount. 255-R 30

2-gang recessed mount box.

Two Piece Mounting Boxes: 2 Piece design makes battery replacement quick and easy for wireless applications. 1015 High Profile Universal Square Box 30 Compatible with 59, 59V, 1078, 216, 830, & 614 series switches. 10001 gasket for additional weatherproofing; order separately: \$6.00

US DOLLARS-OCTOBER 2018

Prices are subject to change without notice. 7898 Zionsville Road ■ Indianapolis, Indiana 46268 ■ Telephone: (317) 842-2545 ■ Fax: (317) 849-3387

www.mssedco.com custsvc@mssedco.com



RETAIL PRICE LIST 2018

PART# DESCRIPTION **RETAIL PRICE**

ClearPath Turnkey Radio Control Packages for Low Energy Doors

Turnkey packages come with all products assembled. Everything needed comes in a single carton. Refer to pages 8-11 for individual product descriptions.

ClearPath™ Kits

Kits listed below include -H face plates. For -HSS face plates, substitute HSS for H in the part number below, for -P face

plates, substitute i foi ii.			
Package 59	CTP-H	2:59-H; 2:CP/TX; 1:CP/RX	305
Package 59R4	CTP-R4-H	2:59R4-H; 2:CP/TX-R4; 1:CP/RX	305
Package 59R6	CTP-R6-H	2:59R6-H; 2:CP/TX-R6; 1:CP/RX	330
Package 59J	CTP-J-H	2:59J-H; 2:CP/TX-J; 1:CP/RX	300
Vestibule Package 59	CTP-HV	2:59-H; 2:CP/STX; 1:59V-H; 1:CP/TX-V; 2:CP/RX	635
Vestibule Package 591	CTP-J-HV	2:59 I-H: 1:59V-H: 2:CP/STX-I: 1:CP/TX-V: 2:CP/RX	630

Dual-Switch ClearPath™ Kits-NEW!



Kits listed below include -H face plates. For -HSS face plates, substitute HSS for H in the part number below, for -P face plates, substitute P for H.

CTP2-H-4:59-H; 4:CP/TX; 1:CP/RX 543 CTP2-R4-H-4:59R4-H: 4:CP/TX-R4: 1:CP/RX 543 CTP2-R6-H-4:59R6-H: 4:CP/TX-R6: 1:CP/RX 591



2.4 GHz Radio Control Products

The next generation of our radio control products. The ClearPath Spectrum features a 2.4 GHz frequency that provides reliable wireless activation and versatile programming for automatic door activation.

S-TRX; S-TRX-R4; S-TRX-R6: Wall Mount Transceivers

100





Complete with transceiver, wire harness and battery installed in a surface mounting box.

For 1015 surface box, specify S-TRX-1015 Pictured with 59-H, 59R4-H & 59R6-H (sold separately).

S-TRX-J: Jamb Mount Transceiver

100



6

PAGE 5

RPLv10282018

Complete with transceiver, wire harness, and battery installed in a 1010 jamb surface mounting box.

Pictured with 59J-H (sold separately)

S-TRX-V: Dual Transceivers

190



Complete with 2 transceivers, wire harnesses, and batteries installed in a 1015 surface mounting box.

Pictured with 59V-H (sold separately)

S-TRX-P: Post Transceiver

100

Complete with transceiver, wire harness, and battery installed on a mounting platform that spans the top of the 608 Series Post assembly.

US DOLLARS-OCTOBER 2018

Prices are subject to change without notice.

PAGE 10



RETAIL PRICE LIST 2018

DITOR TELEBRID TOTAL TROUTORY		
PART #	DESCRIPTION	RETAIL
ClearPath Radio	Control Products (continued)	
CP/TX-P: Post Transmit		70
Series Post assembly.	er, wire harness and 9V battery installed on a mounting platform that spans the top of	the 608
CP/STX-P: Post Sequence	cing Transmitter	95
Vestibule sequencing verdirection via 608 Series	rsion of the CP/TX-P. Sequence the opening of vestibule doors one after the other from Posts.	n either
CP/TX-VP: Post Dual Tra	ansmitter	130
Complete with 2 transmi	itters, wire harnesses and 9V batteries installed on a mounting platform that spans the embly. Individually operate 2 doors in a vestibule when used in combination with the	
CP/TX-HH1: Handheld N	Micro-Transmitter	75
	ton micro-transmitter combines small overall size with a large easy to activate button. enough to wear on a neck chain (included).	
CP/TX-HH2: Handheld N	Micro-Transmitter	80
2-butt	ton micro-transmitter combines small overall size with 2 large easy to activate buttons enough to wear on a neck chain (included).	
ClearPath™ Multi-Mode	Receivers	
Mode 3: Dual Receiver	eiver adjustable time delay 0-20 seconds r 2 sequenced outputs & delay 0-20 seconds	
CP/RX: Multi-Mode Red	ceiver	73
	act Receiver: Includes Mode 1 & 2.	
CP/RXM: Multi-Mode R	eceiver with Sequenced Output	115
	act Receiver: Includes Mode 1, 2, 3 & 4.	
	provides sequenced output which allows processes such as releasing a lock before ating an opener	
CP/RXR: Multi-Mode Re	eceiver with Ratcheting Relay	83
	act Receiver: Includes Mode 1, 2, & 5.	, ,,,
RXR p	provides ratcheting relay which allows for a continuous output until a second activation is received.	
RXM Module	d activate Made 2.9.4	42
Plug-in module kit to field	a activate Mode 3 & 4.	
RXR Module	ivete Made E	10
Plug-in module kit to acti US DOLLARS—OCTOBER 2018	Prices are subject to change without notice.	PAGE
	sville Road ■ Indianapolis, Indiana 46268 ■ Telephone: (317) 842-2545 ■ Fax: (317) 849-3387	FAGE
/ 020 Z1011		102820



US DOLLARS-OCTOBER 2018

RETAIL PRICE LIST 2018

SEDCO		RETAIL PRICE LIST 2018
Engineered for Motion		
PART # 1010	DESCRIPTION	RETAIL PRICE 30
	th 59J & 614-NSS Series switches	30
Compatible wit	th 59, 216, & 614 Series switches	
10001 gasket 1 1025	for additional weatherproofing; order separately: \$6	.00
	ompatible with all 59R4 Series switches	30
	ompatible with all 59R6 Series switches	30
Escutcheon Plat	es	
PRESS TO OPERATE OCOR	Attractive stainless steel plates that can be surf to a single-gang or 2-gang electrical box. • ESC-59R4: Plate for 59R4 Series Switches • ESC-59R6: Plate for 59R6 Series Switches	s 90
Heavy duty cons	514 Series Door Activator Switch Bollards struction. Each bollard is made from ½" thick tubular finish; these switch bollards are the most durable ava	steel with a two-coat industrial grade exterior
and ABS Plastic F external option of For Surface exter features Steel "U	DLLARD ASSEMBLIES INCLUDES: 5" X 5" X 42" Bolla Rust Shield. Standard Steel "U" Shaped Mounting Sh features mounting plate welded to bottom of bollard to rnal option, change 42 to SE on part number, at no ac I" Shaped Mounting Shoe with 16" flange that extends for In-Ground option, change 42 to 58 and add \$40.	oe included for part number ending in 42. Surface or provide additional stability and easier installation ditional charge. In-Ground Mounting option
608 Blank Bolla	rd Assembly Only	360
•608-GR-42: Gra		
	change GR to BR (Dark Bronze), WH (White), or BL (Black): In-grou	
Add your own sw •608-J-GR-42: Gi	sembly with Switch Cutout vitch. Bollard is prepped with a 2-gang cutout (2 ⁷ /s" x ray Bollard Assy w/2-Gang Cutout change GR to BR (Dark Bronze), WH (White), or BL (Black): In-grou	
	ssembly with Recessed Switch Cutout	380
Add your own sw •608-R-GR-42: G	witch. Bollard is prepped with recessed switch cutout iray Bollard Assy w/2-Gang Cutout change GR to BR (Dark Bronze), WH (White), or BL (Black): In-grou	and mounting bracket (5" x 5" cutout).
	embly with Recess Mounted Switch	450
	• Eludes everything needed. Bollard assembly with rece • 608-H-GR-42: Gray Bollard Assy, Recessed 59-H • 608-HSS-GR-42: Gray Bollard Assy, Recessed 59-HSS • 608-P-GR-42: Gray Bollard Assy, Recessed 59-P • 608-W-GR-42: Gray Bollard Assy, Recessed 59-W • 608-WSS-GR-42: Gray Bollard Assy, Recessed 59-WSS For alternate colors, change GR to BR (Dark Bronze), WH (White) Change Suffix 42 to SE. In-ground mounting shoe add \$40.00; (Control of the control of the colors)	, or BL (Black), Surface External Option (Foot),
Col	embly with Wireless Recess Mounted Switch mplete wireless package. Bollard assembly with rece nsmitter and mounting platform (CP/TX-P).	
S. We design	 608-HT-GR-42: Gray Bollard Assy, Recessed 59-H, CP/T 608-HSST-GR-42: Gray Bollard Assy, Recessed 59-HSS, 608-PT-GR-42: Gray Bollard Assy, Recessed 59-P, CP/TX 608-WT-GR-42: Gray Bollard Assy, Recessed 59-W, CP/T 608-WSST-GR-42: Gray Bollard Assy, Recessed 59-WSS For alternate colors, change GR to BR (Dark Bronze), WH (White) 	CP/TX-P -P TX-P i, CP/TX-P
	Change Suffix 42 to SE. In-ground mounting shoe add \$40.00; (Sequencing transmitter add \$20.00; Change T to S; ClearPath Spectrum, add \$30; Change T to -TRX (example: 608-F	Change suffix 42 to 58

7898 Zionsville Road ■ Indianapolis, Indiana 46268 ■ Telephone: (317) 842-2545 ■ Fax: (317) 849-3387 www.mssedco.com ■ custsvc@mssedco.com

Prices are subject to change without notice.

RPLv10282018

PAGE 6



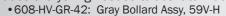
RETAIL PART# **DESCRIPTION** PRICE

608, 628 and 514 Series Door Activator Switch Bollards w/LongLife™ Finishes (continued)

608 Vestibule Bollard Assembly with 59V Vestibule Switch

525

Includes everything needed to activate 2 doors. Bollard assembly with 59V Series Vestibule Switch.



- 608-HSSV-GR-42: Gray Bollard Assy, 59V-HSS
- 608-PV-GR-42: Gray Bollard Assy, 59V-P
- 608-WV-GR-42: Gray Bollard Assy, 59V-W
- 608-WSSV-GR-42: Gray Bollard Assy, 59V-WSS

For alternate colors, change GR to BR (Dark Bronze), WH (White), or BL (Black), Surface External Option (Foot), Change Suffix 42 to SE. In-ground Mounting Shoe Add \$40.00; Change 42 to 58

608 Vestibule Bollard Assembly with WIRELESS 59V Vestibule Switch

675

245

335

375

PAGE 7

Complete wireless package to activate 2 doors. Bollard assembly with 59V Series Vestibule Switch, 2 transmitters and mounting platform (CP/TX-VP).

- 608-HTV-GR-42: Gray Bollard Assy, 59V-H, CP/TX-VP
- 608-HSSTV-GR-42: Gray Bollard Assy, 59V-HSS, CP/TX-VP
- 608-PTV-GR-42: Gray Bollard Assy, 59V-P, CP/TX-VP
- 608-WTV-GR-42: Gray Bollard Assy, 59V-W, CP/TX-VP
- 608-WSSTV-GR-42: Gray Bollard Assy, 59V-WSS, CP/TX-VP

For alternate colors, change GR to BR (Dark Bronze), WH (White), or BL (Black), Surface External Option (Foot), Change Suffix 42 to SE, In-ground Mounting Shoe Add \$40.00; Change 42 to 58

ClearPath Spectrum S-TRX-VP, add \$60; Change TV to V-TRX (example: 608-HV-TRX-GR-42)

628 Dual-Switch Bollards



Dual Switch bollards feature all the benefits of the 608 bollard: rugged 1/8" thick tubular steel construction, LongLife™ finish and a rust shield. (gray finishes and 59-H switches listed below. For dark bronze finish, substitute BR for GR, For 59-HSS or 59-P, substitute HSS or P for H).

	ocitate bit for art. For our rice of corr, substitute rice of Front rig.	oronizo minori, oub
600	42" Bollard Assy w/two recessed 59-H switches, surface mounting	• 628-H-GR-42:
640	58" Bollard Assy w/two recessed 59-H switches, in ground mounting	• 628-H-GR-58:
600	Bollard Assy w/two recessed 59-H switches, surface external mounting	• 628-H-GR-SE:
675	42" Bollard Assy w/two recessed 59-H switches, transmitter, surface mounting	• 628-HT-GR-42:
715	58" Bollard Assy w/two recessed 59-H switches, transmitter, in ground mounting	• 628-HT-GR-58:
675	Bollard Assy w/two recessed 59-H switches, transmitter, surface external mounting	• 628-HT-GR-SE:

514 BOLLARD ASSEMBLY INCLUDES: 2" X 2"X 42" Bollard w/LongLife™ Finish, Welded Top Piece, Steel "U" Shaped Surface Mounting Shoe and ABS Plastic Rust Shield.

514 Blank Bollard Assembly Only

Customize in the field. Bollard is prepped for wiring.

• 514-GR-SE: Gray Bollard Assy OR • 514-BR-SE: Dark Bronze Bollard Assy

514 Bollard Assembly with 59J Series Jamb Switch



US DOLLARS-OCTOBER 2018

Includes everything needed. Bollard assembly with 59J Series Switch installed.

- 514-H-GR-SE: Gray Bollard Assy, 59J-H, 1010
- 514-HSS-GR-SE: Gray Bollard Assy, 59J-HSS, 1010
- 514-P-GR-SE: Gray Bollard Assy, 59J-P, 1010
- 514-W-GR-SE: Gray Bollard Assy, 59J-W, 1010
- 514-WSS-GR-SE: Gray Bollard Assy, 59J-WSS, 1010

Dark Bronze Color; Change GR to BR

514 Bollard Assembly with WIRELESS Switch

Complete wireless package. Bollard assembly with recess mounted 59J Series Switch installed.

transmitter and mounting platform (CP/TX-J).

- 514-HT-GR-SE: Gray Bollard Assy, 59J-H, CP/TX-J
- 514-HSST-GR-SE: Gray Bollard Assy, 59J-HSS, CP/TX-J • 514-PT-GR-SE: Gray Bollard Assy, 59J-P, CP/TX-J
- 514-WT-GR-SE: Gray Bollard Assy, 59J-W, CP/TX-J
- 514-WSST-GR-SE: Gray Bollard Assy, 59J-WSS, CP/TX-J

Dark Bronze Color; Change GR to BR, Sequencing transmitter add \$20.00; Change T to S

S-TRX-J add \$30; Change T to -TRX

Prices are subject to change without notice.

7898 Zionsville Road ■ Indianapolis, Indiana 46268 ■ Telephone: (317) 842-2545 ■ Fax: (317) 849-3387 www.mssedco.com ■ custsvc@mssedco.com RPLv10282018



DETAIL DDICE LIST 2019

SEDGO ENGINEERED FOR MOTION	RETAIL PRICE LIST 2	2018
PART #	DESCRIPTION	RETAIL PRICE
Bollard Acce	essories	
608-CAP Replacement	t black polycarbonate bollard cap.	50
6082-SH0E	unting about 9 installation bardways Places are if releasts are well as bordways CD DD DI ar MI	50
6083-SH0E	Inting shoe & installation hardware. Please specify color to ensure matching hardware-GR,BR, BL or WH 	90
	ounting shoe and installation hardware. Please specify color to ensure matching hardware-GR,BR, BL oi	r WH
VVV	Radio Control Products control products. All products feature selectable frequencies: HDRC™, 300 MHz and 390 MHz	
	ovides the most reliable wireless activation of automatic doors.	
ClearPath™ Tr		ivotod
All transmitters	s feature SignalLock™ that will guarantee the radio signal is transmitted every time a switch is act 	ivated.
CP/TX (59); CF	P/TX-R4 (59R4); CP/TX-R6 (59R6): Wall Mount Transmitters	70
6	Complete with transmitter, integrated signal enhancing antennas, what harness and 9V battery installed in a surface mounting box.	/ire
1020 Box	For 1015 surface box, specify CP/TX-1015 Pictured with 59-HSS, 59R4-HSS & 59R6-HSS (sold separately).	
CP/STX (59); (CP/STX-R4 (59R4); CP/STX-R6 (59R6): Vestibule Sequencing Transmitters	95
18	Vestibule sequencing version of the CP/TX. Sequence the opening vestibule doors one after the other from either direction.	of
1020 Box	For 1015 surface box, specify CP/STX-1015 Pictured with 59-HSS, 59R4-HSS & 59R6-HSS (sold separately).	
CP/TX-J: Jamb	b Mount Transmitter	70
HQH.	Complete with transmitter, wire harness and 9V battery installed in the 1010 jamb surface mounting box.	
	Pictured with 59J-H (sold separately).	
CP/STX-J: Ves	stibule Sequencing Transmitter	95
6	Vestibule sequencing version of the CP/TX-J. Sequence the opening of vestibule doors one after the other from either direction.	
	Pictured with 59J-H (sold separately).	
CD/TY.V: Dual		130
CP/TX-V: Dual	Complete with 2 transmitters, wire harnesses and 9V batteries installed in the 1015 surface mounting box. Individually operate 2 doors in a vestibule when used in combination with the 59V Vestibule Series Switches.	
	Pictured with 59V-H (sold separately).	

US DOLLARS-OCTOBER 2018

Prices are subject to change without notice.

PAGE 8