Optional Cams

For DCP and DCP500 Padlockable Cam Locks

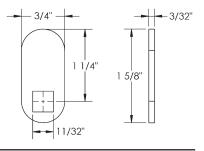
GENERAL SPECIFICATIONS

Use with: DCP and DCP500 padlockable cam locks. Reversible: All bent cams are reversible and can be used in either the inbent or outbent position.

Standard cam: The DCP and DCP500 padlockable cam locks ship standard with DCP-LC (1-1/4" straight cam) pictured at the right.

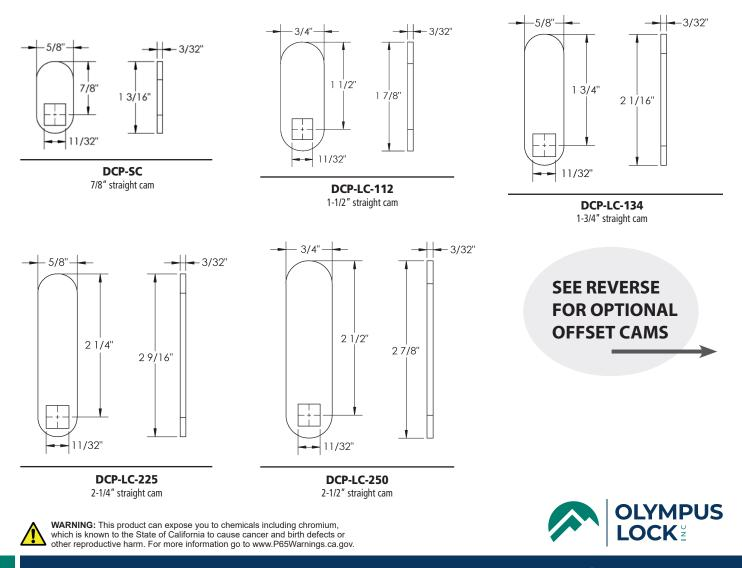
Standard Cam

The DCP and DCP500 padlockable cam locks ship standard with the below 1-1/4" straight cam:



DCP-LC

OPTIONAL STRAIGHT CAMS

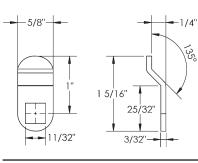


206-362-3290 | 800-525-0954 | www.olympuslock.com | info@olympus-lock.com

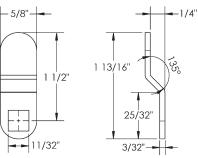
Optional Cams

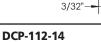
For DCP and DCP500 Padlockable Cam Locks

OPTIONAL OFFSET CAMS

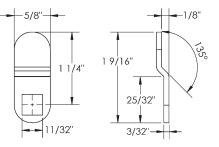


DCP-1-14 1" cam with 1/4" offset

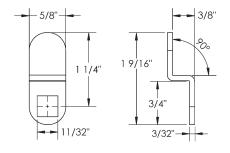




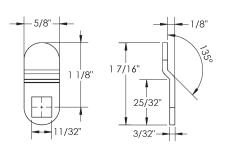
1-1/2" cam with 1/4" offset



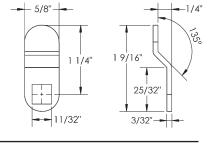
DCP-114-18 1-1/4" cam with 1/8" offset



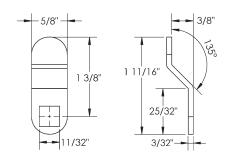
DCP-114-38 1-1/4" cam with 1/8" offset



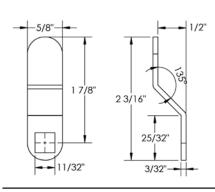
DCP-118-18 1-1/8" cam with 1/8" offset



DCP-LBC 1-1/4" cam with 1/4" offset



DCP-LBC-138 1-3/8" cam with 3/8" offset



DCP-LBC-178 1-7/8" cam with 1/2" offset

