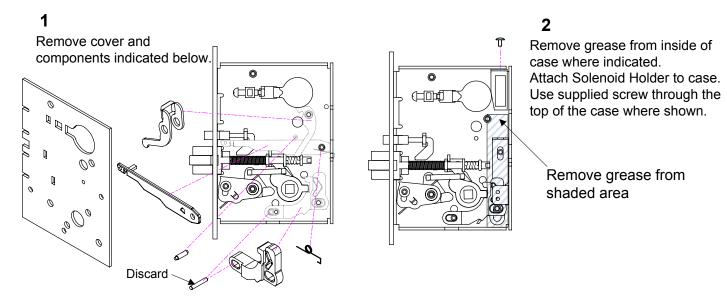
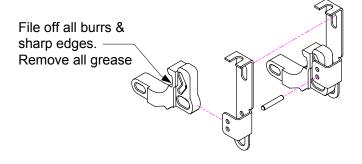


801 Avenida Acaso, Camarillo, Ca. 93012 • (805) 494-0622 • www.sdcsecurity.com • E-mail: service@sdcsecurity.com

INSTALLATION INSTRUCTIONS SK-L90 FIELD ELECTRIFICATION KIT SCHLAGE L9000 MORTISE LOCKSET

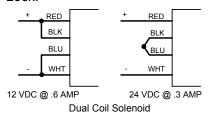


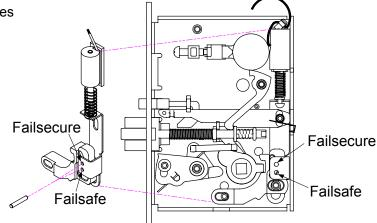
Remove burrs and sharp edges where indicated.
Assemble and install Locking Slide Components as shown. Set the Solenoid assembly inside the Solenoid holder.



4

Attach Solenoid to Slide Arm and route wires as shown. Use cable tie for strain relief. Re-attach components from Step Two (except the pin). Re-install cover and test Lock.





NOTE: L9080 requires spring cage for outside lever

Any suggestions or comments to this instruction or product are welcome. Please contact us through our website or email engineer@sdcsecurity.com