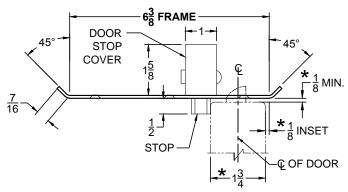
## **CUSTOM SCRM4550 DOUBLE-LIPPED STRIKE & RESCUE STOP COMBO**

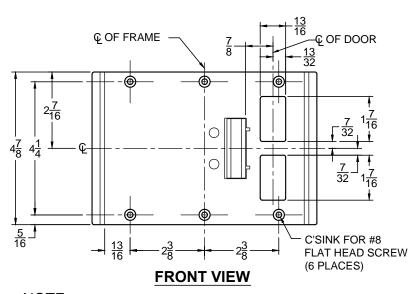
- 1-3/4" THICK DOOR
- 1/8" INSET DOOR
- SCHLAGE MORTISE LOCK W / DEAD BOLT
- 6-3/8" FRAME

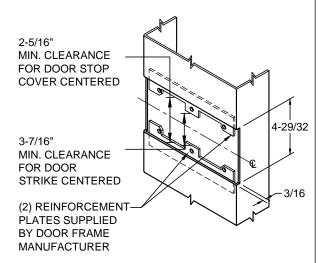


STOP IS SPRING LOADED MAKING PART NON-HANDED BUT INSTALLATION IS STILL HANDED

ABH DOOR STOP COVER DIMENSIONS
MAY NOT MATCH OTHER MANUFACTURERS

## **TOP VIEW**





CUT-OUT FOR METAL JAMB

## NOTE:

- 1. HORIZONTAL CENTERLINE OF PLATE TO MATCH HORIZONTAL CENTERLINE OF CUTOUT.
- 2. SCREWS- 8-32 X 3/8" UNDERCUT F.H.M.S.
- 3. R.H. DOOR SHOWN, L.H. OPPOSITE
- 4. DO NOT SCALE DRAWING.
- 5. FOR CUSTOM RESCUE DOOR STOP CONSULT FACTORY.

## **REINFORCEMENT:**

WHEN INSTALLING IN METAL FRAME, REINFORCEMENT IS **NEEDED** WITH THIS PRODUCT, CUSTOMER OR MANUFACTURER TO SUPPLY FRAME REINFORCEMENT WITH LATCH BOLT CLEARANCE.

★ = CRITICAL DIMENSION MUST BE FOLLOWED

SP-CR4518 6.375x4.875 SCHLAGE .DWG

www.abhmfg.com
 E-mail: abhinfo@abhmfg.com
 Architectural Builders Hardware Mfg., Inc. 1222 Ardmore Ave., Itasca, IL 60143
 630.875.9900; FAX 800.9FAXABH (932.9224)

SP-CR4518

© 2016 ABH Mfg., Inc. printed in USA

ISSUED 11-21-16