

ST80 SERIES

ADJUSTABLE • LARGE AND HEAVY DOOR



- Closing from 175° in both door swing directions with hydraulic control from 170°.
- Three thermodynamic valves for consistent performance.
- Adjustable closing speed (175°-15°) and latching speed (15°-0°) from lop regulating valves.
- Adjustable hold-open or delay action angle 80°- 175°.
- Cast iron body
- Cement box in hot zinc plated.
- Universal cover plate in stainless steel.
- Extended spindle.



Floor spring with adjustable closing force for large and very heavy doors. Certified compliance with EN 1154 Adjustable size 3-6 or fixed 4, 5, 6 Suitable for fire and smoke protection doors (No fire test conducted yet) For double and single action door up to 661lbs

THE ADVANTAGES OF A GLANCE

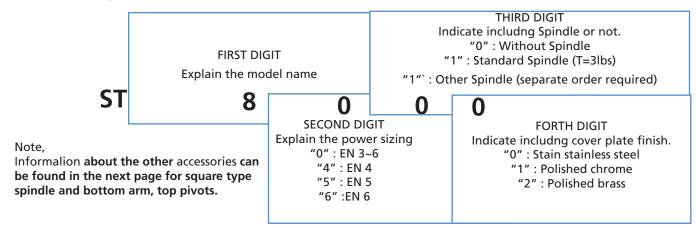
Project Planners	Extensive range of uses: Fire and smoke protection doors as well as standard doors. Variable hold open between 80°-175° or delay action. Independent closing and latching valve for easy control. Variety of available spindles: square Italian, square French, rectangular German. Architectural finishes: cover plate in polished stainless steel, satin stainless steel, polished brass.
Builders	Universal for left/right handed and double action doors. Over pressure relief valve to protect unit against abuse. Large range of adjustment within cement box to solve possible alignment problems on the site without taking down the door. Meet door weight up to 661lbs.
Traders	Reduced inventory costs due to modular product range. One single product suitable for a large variety mounting positions. Complementary accessories available for the whole product range. Extensive interchangeable.
User	Adjustable operating force to meet door construction requirements and user needs. Easier door opening and improved accessibility due to Gam-Motion technology. Backcheck feature offers optimum protection for doors and walls, Independent closing and latching valve for easy control variable hold open range

West: 800-544-4422 • East: 800-225-6737

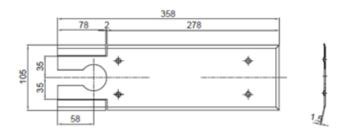
TECHNICAL ATTRIBUTES	ST80 ST80p				
Spring Stren	4	5	6	3~6	
Spring strength	_	_	_	•	
	≤ 950mm	_	_	_	_
	≤ 1100mm	•	_	_	•
Standard and external doors	≤ 1250mm	_	•	-	•
	≤ 1400mm	_	_	•	•
Max. leaf we	661				
Non-Har	•				
Single and Double	•				
	175°-85°	•			
Closing speed adjustable by valve	85°-15°	•			
	15°-0°	•			
Backcheck(Me	•				
Delayed action adju (Selectable alternative to t	•				
Hold-open	Adjustable	•			
Weight(19				
	Length	341			
Dimensions in mm	Width	78			
	Height	60			
Floor spring teste	•	0	0	•	
CE mark for build (Products with factory- fitted hold-	-	-	-	-	
ANSI 156.4 (•	_		*	

HOWTO ORDER

PREFIXES

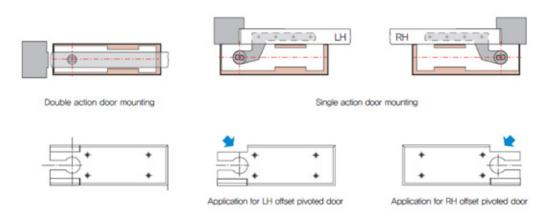


COVER PLATE

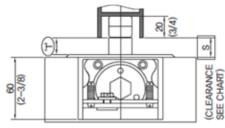


Adaptable to right or left hand single action applications by simply snapping off the appropriate pre-blanked corner sections. For double action doors the corner sections remain in place

APPLICATION AND INSTALATION

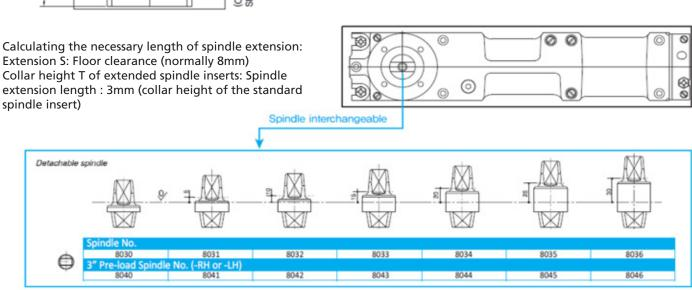


SPINDLE



A range of interchangeable spindles is available to provide greater floor clearance if required (e.g. door with thresholds carpeted doors etc.)

Special spindles available on application: e,g. with flat face profile and 3-offset or square section; spindles for MAS specific accessory also available.



International Door Closers, Inc.

West: 800-544-4422 • East: 800-225-6737 www.intldoorclosers.com